

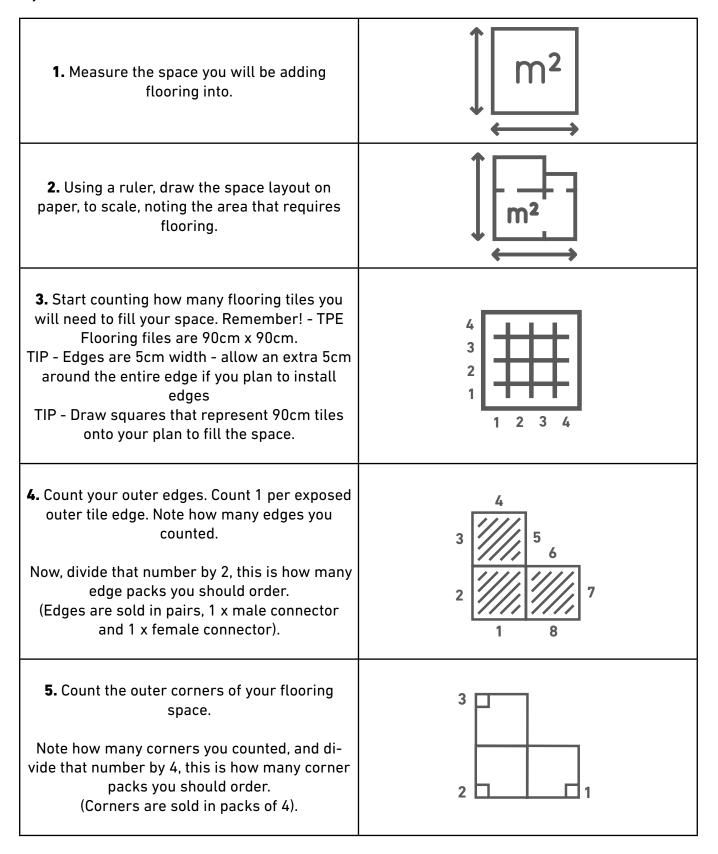
# TPE GYM FLOORING TILE 5MM

**EDGE/CORNER ACCESSORY ORDERING GUIDE** 

# TPE GYM FLOORING TILE 5MM EDGE / CORNER ACCESSORY ORDERING GUIDE

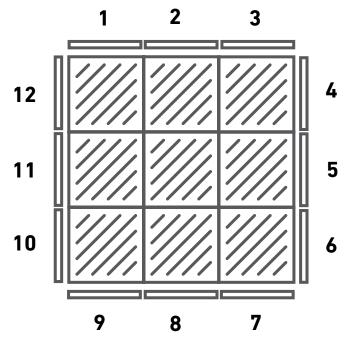
How to calculate how many edge packs and corner packs to order.

The simplest way is to work how many edges/corners to order, is to draw a sketch of your flooring layout.




## **TPE GYM FLOORING TILE 5MM**

#### **EDGE / CORNER ACCESSORY ORDERING GUIDE: EXAMPLE 1**



Edges Required	12 PEICES
Edge Peices Per Pack	2 PACKS
Number of Edge Packs Required	12 PACKS

\*12 divided by 2 = 6 EDGE PACKS

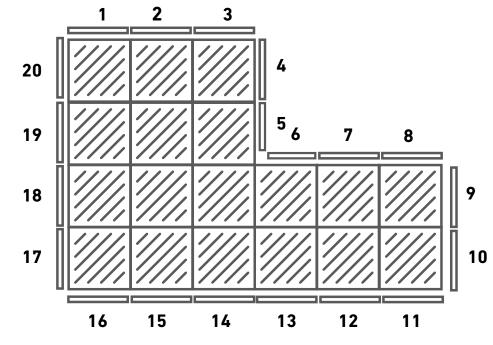


Edges Required	4 PEICES
Edge Peices Per Pack	2 PACKS
Number of Edge Packs Required	4 PACKS

\*4 divided by 2 = 2 EDGE PACKS

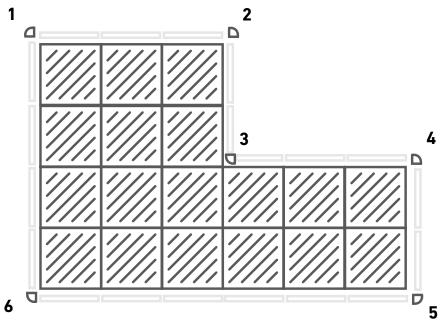
## **TPE GYM FLOORING TILE 5MM**

#### **EDGE / CORNER ACCESSORY ORDERING GUIDE: EXAMPLE 2**



Edges Required	20 PEICES
Edge Peices Per Pack	2 PACKS
Number of Edge Packs Required	20 PACKS

\*20 divided by 2 = 10 EDGE PACKS



Edges Required	6 PEICES
Edge Peices Per Pack	2 PACKS
Number of Edge Packs Required	6 PACKS

\*6 divided by 2 = 3 EDGE PACKS