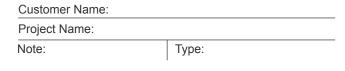
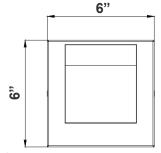
# LRS SERIES Outdoor Lighting

LRS-J1S-MCT-C90-BK



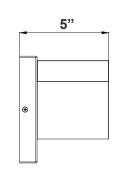






MCT

Selection:



LED Wall Pack with double-walled clear/frosted lens is ideal for general site lighting, loading docks, doorway, pathway and parking areas.

6"(L) x 6"(W) x 5"(H)

## **Features**

- Back Plate: Die-cast aluminum
- Polycarbonate Lens

- 7-Year Warranty
- Multi CCT Switch Is Inside Fixture

## **Technical Specifications**

#### **Electrical:**

Voltage: 120V AC 60Hz

Wattage: 10WPower Factor: >0.90

Efficacy: 70 LPW

### Mechanical:

- Back plate: Die-Cast Aluminum with Mounting/Gasket Installed
- Polycarbonate Lens
- Operating Temperature: -4°F to 104°F
- IP44, Suitable For Wet Location
- 7-Year Warranty

### **Lighting:**

LED Type: SMD 3030Total Lumens: 700LM

Color Temperatures: 3000K/ 4000K/ 5000K

Color Rendering Index: CRI ≥ 90

Beam Angle: 90° x 110°
 Rated life: 70,000 Hrs

## **Applications:**

 LED Wall Pack With Double-Walled Clear/Frosted Lens Is Ideal For General Site Lighting, Loading Docks, Doorway, Pathway And Parking Areas.

#### Other Models:

• 10W|700LM|LRS-J1S-MCT-C90-BR • 10W|700LM|LRS-J1S-MCT-C90-BN









## Performance Table: LRS-J1S-MCT-C90-BK

MODEL NO.	Wattage	Voltage	Lumens	Color Temp.	BUG Rating	LPW
LRS-J1S-MCT-C90-BK	10W	120V	700LM	3000K 4000K 5000K	B0-U3-G1	70

## Sample Ordering

Model			Color Temp.			CRI		Housing	
LRS	_	J1S	_	MCT	_	C90	_	BK	

#### **FACTORY-INSTALLED OPTIONS:**



## **Factory-Installed Options:**

Blank = No Option For Accessories
OPT-EM-LRS-S = EXTERNAL BACK BOX

## **Other Models:**



LRS-J1S-MCT-C90-BN



LRS-J1S-MCT-C90-BR

