### LRS SERIES Outdoor Lighting LED RESIDENTIAL LANTERNS WITH PHOTOCELL

LRS-D-30K-D LRS-D-40K-D



LED Residential Lanterns With Photocell Is Ideal For General Site lighting, Loading Docks, Doorway, Pathway And Parking Areas.

## eatures

- Back plate: Die-cast aluminum
- Polycarbonate Lens

# **Technical Specifications**

#### **Electrical:**

- Voltage: 120V AC, 60 Hz
- Wattage: 12W
- Power Factor: 0.95
- Efficacy: 92 LM/W

#### **Mechanical:**

- Aluminum Housing With Powder Coated
- Frosted Glass Lens ٠
- Includes Pre-Wired Photocell •
- Operating Temperature: -40°F to 104°F .
- Lifespan: 70,000 hr.
- IP Rating: IP65 •

#### Lighting:

- LED: DOB
- Total Lumens: 1100LM
- Color Temperature: 4000k
- Color Rendering index: >80
- Beam Angle: 90° x 110°
- Rated Life: 70,000 Hrs

#### **Applications:**

LED Wall Pack With Double-Walled Clear/frosted Lens Is Ideal For General Site Lighting, Loading Docks, Doorway, Pathway And Parking Areas.

#### Other Models:

• 12W | 1100LM | LRS-C-30K-D • 12W | 1100LM | LRS-C-40K-D



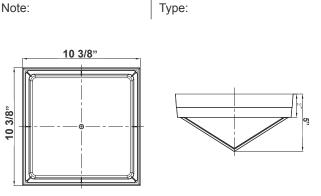




#### Customer Name:

Project Name:

10 3/8"

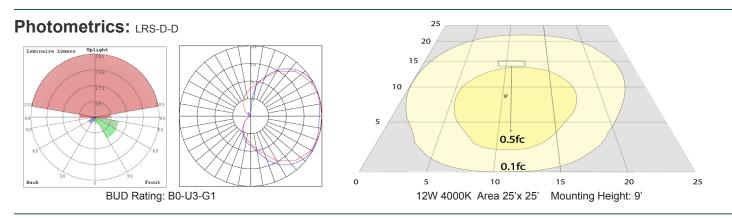


10 1/2"(L) x 10 1/2"(W) x 4 5/8"(D)

- 7-Year Warranty
- Includes Pre-Wired Photocell



NG-0301202



### **Other Views:**



Side View


Front View

Night View

#### Performance Table: LRS-C-D

MODEL NO.	Wattage	Voltage	Lumens	Color Temp.	BUG Rating	LPW
LRS-D-30K-D	12W	120V	1100LM	3000K	B0-U3-G1	92
LRS-D-40K-D				4000K		

## Sample Ordering



#### **Other Models:**





