LLVT SERIES Industrial Lighting

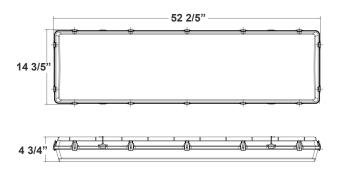




Suitable for restaurants, bakeries, food facilities, gyms, pool areas workshops, garages, canopies, parking garages, cold storage facilities, food processing facilities, farmyards, and other harsh, humid, dusty, and wet environment lighting applications, and any application where NSF certified fixtures or high-end architectural designer grade fixtures are required.

NSF/ANSI 2:2015 Food Equipment: Splash Zone: Equipment surfaces that are subject to splash and food spillage during operation of the equipment other than those in a direct contact food-zone.





52 2/5"(L) x 14 3/5"(W) x 4 3/4"(H)

Features

- Grey Finish
- 5-Year Warranty
- 50,000 Hours Rated Life

- Lens: Clear Polycarbonate (Opal Lens Available)
- Vandal-Proof Polycarbonate Lens
- MCT: Multi Color Temperature (Selectable Switch Inside Fixture)

Technical Specifications

Electrical:

Voltage: 480VAC 50/60Hz

Wattage: 150WPower Factor: >0.98Efficacy: 135 LPW

Mechanical:

- Grey Finish
- · Housing: Polycarbonate
- Vandal-Proof Polycarbonate Lens
- Stainless Steel Clamp
- Polycarbonate Construction is Highly Impact Resistant
- UV-stabilized Polycarbonate Diffuser Eliminates Glare
- Diffuser Crystals Enhance Even Light Distribution
- Stainless Steel Clips Evenly Seal the Luminaire
- Operating Temp: -22°F to 110°F
- Suitable for Wet Locations
- IP Rating: IP65

Lighting:

Dimmable: 0~10V Dimming
LED SMD type: Edison 2835

Total Lumens: 20250LM

Color Temperatures: 3500K/4000K/5000K

Color Rendering Index: CRI ≥ 80

Applications:

- Ideal for offices, retail stores, showrooms, and residential applications. Uniquely suited for areas where accessing the fixture is challenging
- Suitable for restaurants, bakeries, food facilities, gyms, pool areas, and any application where NSF certified fixtures or high-end architectural designer grade fixtures are required.
- NSF/ANSI 2:2015 Food Equipment: Splash Zone: Equipment surfaces that are subject to splash and food spillage during operation of the equipment other than those in a direct contact food-zone

Other Models:

• 100W | 13500LM | LLVT-4FT-100W-MCT-D







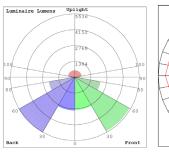


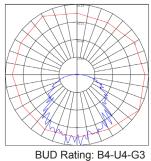






Photometrics: LLVT-4FT-150W-MCT-D-480V





85 80 75 70 65 60 55 50 45 40 35 25 2fc 20 1fc 15 0.5fc 10 0.1fc 20 25 30 Area 85'x 70' Mounting Height: 9'

Other Views:







Side View Front View Back View

Performance Table: LLVT-4FT-150W-MCT-D-480V

MODEL NO.	Wattage	Voltage	Lumens	Color Temp.	BUG Rating	LPW
LLVT-4FT-150W-MCT-D-480V	150W	480V	20250LM	3500K 4000K 5000K	B4-U4-G3	135

Sample Ordering

Model Size			Wattage Color Temp. Feature)	Volt			
	LLVT		4FT	_	150W	_	MCT		D	_	480V

Accessories:

Blank = No Option For Accessories

LLVT-4FT-RL2T= OPTIONAL REPLACEMENT FROSTED LENS FOR LLVT

Factory-Installed Options:

Blank = No Option For Accessories

OPT-EM-CM2INT= INTERNAL EMERGENCY BACKUP BATTERY OPT-HBC-125TL-WH = NEMA TWIST-LOCK PLUG 8FT, 15A, 125V, WHITE

OPT-HBC-277TL-WH = NEMA TWIST-LOCK PLUG 8FT, 15A, 277V, WHITE

OPT-HBC-125SB-WH = STRAIGHT BLADE PLUG 10FT, 15A,125V, 3-CONDUCTOR 18AWG,WHITE

OPT-SEN-2MDR-36=PROGRAMMABLE MICROWAVE BI-LEVEL SENSOR

WEC-3RC=OPTIONAL REMOTE CONTROL

SENSOR AND EMERGENCY **BATTERY BACK UP OPTIONS:**





OPT-HBC-125SB-WH

OPT-HBC-125TL-WH





OPT-EM-CM2INT

OPT-HBC-277TL-WH





OPT-SEN-2MDR-36

WEC-3RC

