DELW SERIES Outdoor Lighting

LED SMALL NON-CUTOFF WALL PACK WITH PHOTOCELL

DELW-15W-MCT-BK



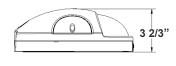
LED Non-Cutoff Wall Pack with Photocell is ideal for general site lighting, loading docks, doorway, pathway and parking areas.

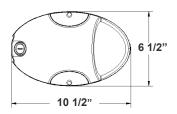


Customer Name:

Project Name:

Note: Type:





6 1/2"(H) x 10 1/2"(W) x 3 2/3"(D)

Features

- Back plate: Die-cast aluminum
- Multi-CCT (The switch is inside the fixture)
- Polycarbonate Housing & Lens
- 7-Year Warranty

Technical Specifications

Electrical:

Voltage: 120-277V AC 50/ 60Hz

Wattage: 15WPower Factor: >0.90

Total Harmonic Distortion: ≤20 %
 Efficacy: 130/137/130LPW

Includes Pre-wired Photo Electric Control (Dusk to Dawn)

Mechanical:

Back plate: Die-cast aluminumPolycarbonate Housing & Lens

Operating Temperature: 31°F to 113°F

7-Year Warranty

IP65, Suitable for Wet Location

Battery:

- Output Power: 4W
- Output Current: 400mA
- Output Voltage: 60VDC
- Li-ion 3.7V/2500mAh
- IP67 Stainless Steel Test Button with Integrated Indicator
- Minimum 90 Minutes Emergency Operation

Lighting:

- Multi-CCT (The switch is inside the fixture)
- Dimming: 0-10V Dimming
- LED Type/Brand: 2835LUMILEDS
- Front: Polycarbonate Lens and Housing
- Total Lumens: 1950LM/2025LM/1950LM
- Color Temperatures: 3 00K/4000K/5000K
- Color Rendering Index: CRI ≥ 80

Beam Angle: 100°

Rated life: 70,000 Hrs

Applications:

- Entrance lighting, courtyard lighting
- Industrial lighting, Outdoor landscape lighting
- Building, The hotel
- Wall lighting area and so on

Other Models:

• 15W | 2025LM | DELW-15W-MCT-BR

• 15W | 2025LM | DELW-15W-MCT-WH



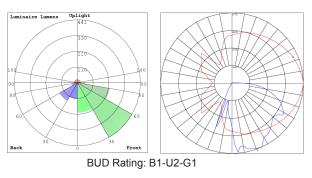


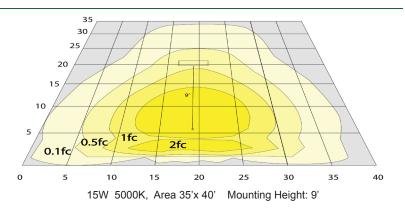






Photometrics: DELW-15W-MCT-BK





Other Views:







Front View



Back View

Performance Table: DELW-15W-MCT-BK

MODEL NO.	Wattage	Voltage	Lumens	Color Temp.	BUG Rating	LPW
DELW-15W-MCT-BK	15W	120-277V	1950LM	3500K 4000K 5000K	B1-U2-G1	130
			2050LM			137
			1950LM			130

Sample Ordering

Model	Wattage	C	olor Tem	p.	Housing	
DELW =	15W	_	MCT	_	BK	

Example:

1. DELW-15W-MCT-BK

(FOR DELW 15W MCT FIXTURE 120-277V)

Other Models: DELW-15W-MCT-WH







Front View



Back View

