

RESIDENTIAL LIGHTING

Avail Finish:



Type:

BRL-SHR-WCH-WH BEDSIDE READING LAMPS WITH BACKLIGHT,



The bedside reading light designed to provide optimal illumination for nighttime reading while maintaining energy efficiency. Featuring a sleek and modern design, this fixture incorporates advanced lighting technology to deliver a focused beam that reduces glare and enhances visual comfort. Elevate your reading experience with this sophisticated lighting solution that perfectly balances functionality and style.

Features

- Horizontal Right Side, White
- Aluminum Housing & PC Lens
- Rated life: 50,000 Hrs

Technical Specifications

Electrical:

- Voltage: 120V AC 50/60Hz
- Wattage: 10W
- Power Factor: >0.90
- Efficacy: 50 LPW

Mechanical:

- Surface Mount, Horizontal For Right Side of Beds
- Aluminum Housing & PC Lens
- 360° Adjustable Light Head
- Up/down Night Ambient Light With a Separate Switch
- One USB 2 & One USB C Ports. 5V Each.
- Maximum Ambient Temperature: -22°F to 104°F
- IP20 indlor Only
- 5-Year Warranty

Other Models:

• 10W | 500LM | BRL-SHR-WCH-BK

- 5-Year Warranty
- 360° Adjustable Light Head

Customer Name: Project Name:

Note:

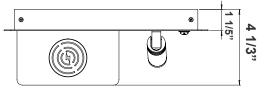
Lighting:

- Total Lumens: 500LM
- Color Temperatures: 3000K
- Color Rendering Index: $CRI \ge 90$
- Beam Angel: 85°
- Rated life: 50,000 Hrs

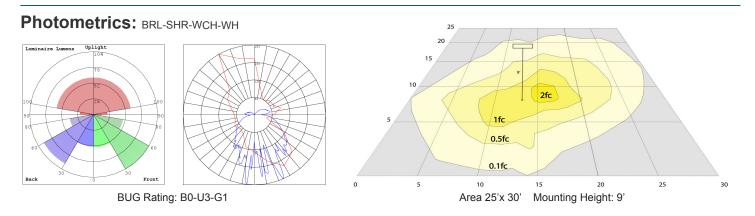
Applications:

 The bedside reading light designed to provide optimal illumination for nighttime reading while maintaining energy efficiency. Featuring a sleek and modern design, this fixture incorporates advanced lighting technology to deliver a focused beam that reduces glare and enhances visual comfort. Elevate your reading experience with this sophisticated lighting solution that perfectly balances functionality and style.






18"(W) x 4 3/4"(H) x 4 1/3"(D)



Other Views:




Performance Table: BRL-SHR-WCH-WH

MODEL NO.	Wattage	Voltage	Lumens	Color Temp.	BUG Rating	LPW
BRL-SHR-WCH-WH	10W	120V	500LM	3000K	B1-U1-G0	50

Sample Ordering				
Model	Style	Wireless Charge	Finish	
BRL -	SHR	- WCH -	WH	

Other Model: BRL-SHR-WCH-BK







Lens View

Night View



Top View

Phone: (877) 805-2252 | Fax: (877) 805-2252 www.westgatemfg.com

