

Samsung chip 3 Edge-lit High power LED module (12V)





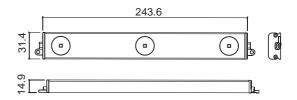
THE LIGHTING SOLUTION FOR DOUBLE-SIDED SIGN CABINET

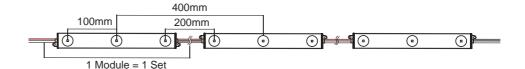


- · Guaranteed life time up to 42,500 hours with 70% lighting output
- *24 hour constant load may result less operating hours with lower lighting output. Estimated lifetime is based on normal usage of 10 hours per day.
- · High powered SSC LED Lamps
- · Viewing angle : 50°x9° & 44° upon request
- · IP65 Rating-Prevents water & dust penetration with integrated plastic case and silicon potting on back
- · Constant Current Driving system for stabilized and uniform luminous flux
- · Flexible chain comprising of 6 modules

PHYSICAL

Length: 243.6mm Width: 31.4mm Thickness: 14.9mm Weight: 104g Module Pitch: 400mm





OPTICAL CHARACTERISTICS

Available Color	Luminous Flux (lm)	CCT(Kelvin) & Dominant wave length	viewing Angle
	Min Typical Max	Min Typical Max	2⊖½
Daylight White	720	6,000K 6,500K 7,000K	50x9
Neutral White	720	3,800K 4,000K 4,200K	50x9
Warm White	648	2,900K 3,100K 3,200K	50x9

^{*}Viewing angle is the o axis angle from lamp centerline whter the luminous intensity is half of the peak value *Dominant wavelength is derived from the CIE 1931 Chromaticity diagram and represents the perceived color *Luminous Flux measuring equipment is CAS140B / *CCT 5% tester tolerance



Samsung chip 3 Edge-lit High power LED module (12V) Sunflower Series Specifications

ELECTRICAL CHARACTERISTICS Current dissipation : 700mA

Power Consumption: 9W

Quantity for maximum connection in serial: 6 modules (18 LED Lamps)

Operating power : DC 12V

IC Chip-on-board current regulation

THERMAL Cooling: Aluminum heatsink

Operating temperature : -20~50°C Storage temperature : -20~60°C

SAFETY FEATURES IP65 : Prevents water & dust penetration

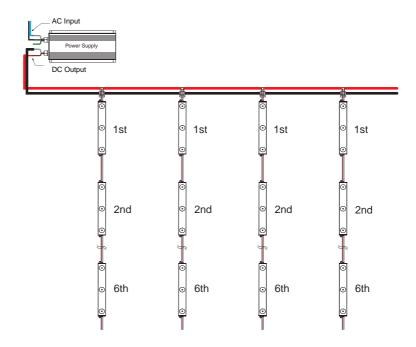
CONSTRUCTRION LED Lamp : High Power SSC LED Lamps

Lens: PMMA Cover: ABS Body: AL Extrusion PCB: FR-4 Lead wire: AWG18

APPLICATIONS Specially good for Single or Double sided light cabinet

Bus Shelter Signage Menu Boards Movie Poster

WIRING GUIDE



PACKAGING Inner carton box : 12modules(5.04meter, 16.54feet)

Master carton box: 120modules(10 inner carton, 70.56meter, 231.50feet)

Specifications subject to change without notice

