

# **Revo IP67 Series**

**Outdoor inground & Outdoor Surface Mounted Fixtures** 



# > Revo IP67 series

Outdoor Inground & Outdoor Surface Mounted

The Revo product series represents all core values that CLS stands for: Innovative design, high quality and optimum functionality in extreme compact dimensions. The Revo has become the favourite of architects and lighting designers worldwide. They have applied the Revo series in numerous outdoor projects, varying from façade lighting of buildings and structures, up-lighting of trees and shrubs in gardens and parks, to the complete illumination of rollercoasters in theme parks.

Worldwide more than 15.000!! projects have been equipped with the Revo series. There are many reasons why the Revo product series has become so popular. With this brochure, we sincerely hope to inspire you as well.



Many different versions are available, yet all of them in the same form factor. This means design consistency in nearly every project. Over 2.200 different configurations are possible. The unique interactive Fixture Configurators on the CLS website will allow you to configure your own fixtures within 30 seconds. The possibilities for creating the perfect lighting design have therefore increased significantly.





# **Extreme Light Efficiency**

Despite the compact dimensions of all the Revo variants, the effective light output is remarkably high. This is the result of using the latest generation of high power LEDs in combination with high-quality optics.

# **Large Choice in Control Options**

- > The CLS Magno system allows for the adjustment of intensity levels per fixture, without the use of any external control equipment. (not available on the Micro) By simply holding a small magnet against the fixture, a dimming value can be set and stored in the fixture's internal memory module in a matter seconds.
- > DMX versions have fully integrated power and DMX 512 control electronics. Cabling is easy due to our power/DMX combi core cables.
- > The DMX versions are also available in a Wireless DMX variant for a number of models. For this CLS uses basic electronics from Wireless Solutions from Sweden.
- > Simple programming and setting of dimming positions is also possible for a number of models using the Casambi Bluetooth system. You can then use the Casambi App to control fixtures through your IOS or Android device.









#### **Resistant To Extreme Weather Conditions**

Revo products are used worldwide in the most extreme climatic conditions. They can be found in the Middle East in countries such as Kuwait and Qatar, where outdoor summer temperatures can reach 60 °C and sandstorms can literally sandblast the fixture's housing, but also in countries where winter temperatures drop to -30 °C.


The Revo housing is CNC machined from a solid block of aluminium, after which it is anodized for optimum protection against moisture, salt and sand. Sudden temperature differences, for instance caused by irrigation systems or simply the difference between night and day ambient temperatures, can result in condensation in LED fixtures. To prevent this, each Revo is fitted with a unique ventilation gland, which eliminates the very cause of condensation. The Direct DMX versions are equipped with our patented Dynamic Temperature Control. The DTC system measures constantly the temperature inside the fixture. Should the temperature exceed a certain value, then the output power will be reduced in subtle way to a safe value.

# **Wide Choice of Beam Angles**

The Revo offers as much as six different beam angle options, varying from an extremely narrow  $8^{\circ}$  beam for lighting columns, to a extra wide flood  $80^{\circ}$  for lighting larger surfaces from a short distance. Elliptical lenses ( $12 \times 46^{\circ}$ ) are available as well. (The Revo Micro series contains divergent beam angles)


# **Wide Choice in Single Colours**

The Revo offers a wide choice of available light colours. Standard configurations can be fitted with as much as 5 different colour temperatures and 4 different basic colours.



In addition, various combinations of different LED colours are available upon request. By combining amber and white for instance, very warm white colour temperatures (2400K) can be created. Other specific combinations are subject to minimum order quantities; please contact your CLS dealer for more information.







# **Colour Changing Versions**

The Revo ColourFlow versions are available in:

- > RGBW for creating subtle colours and pastel shades.
- > RGBA for creating deep saturated colours.
- > AWB for creating white shades between 1800K to 8000K and typical architectural colours as amber, blue and many mix colours.

# ColourFlow

# Tunable White Versions

CLS offers not less than 3 different Tunable White versions:

- > 1800K-3000K
- > 1800K-4000K
- > 2700K-5000K

# **Unique Colour & Beam Control Options**

Lighting designers are offered now unique possibilities. The Revo XL and XXL DMX series offer completely separated DMX control options per section. Both colours and beam angles can be mixed in almost any configuration, offering unmatched possibilities for designers to create the perfect light setting.



















Installation in parks and gardens is made easy by the availability of optional accessories. In addition, the extension bracket may prove to be useful for specific architectural applications. For optimal protection from any sort of annoying glare all Revo models can be equipped with a so-called 'snoot' available in different colours.













cls-led.com

# > REVO IP67 series Outdoor Inground & Outdoor Surface Mounted

# **Optimal Integration With Its Surroundings**

Revo fixtures are available in blank aluminium and black finishas standard.\* Other colour finishes are available upon request and subject to minimum order quantities.

# **Revo Inground Versions**

The Inground versions use the same LED modules and the same optical lens systems as the bracket versions. This ensures perfect matching of light colours and beam angles with the surface mounted versions. The Inground versions of the Revo contains a double IP67 protection rating to prevent moisture inside the fixture. All inground fixtures are equipped with a so called Ventilation Gland, which minimalizes the risk of condensation within the fixture. The front plate is fitted with a Stainless steel 316 top ring. The 20 Watt version of the Revo Inground series with 8 LED's is also available in a Direct DMX version with all electronics integrated inside the unit. This unit is available in single colours, colour changing and Tunable White configurations.













<sup>\*</sup> Installation restrictions apply for black fixtures in ambient temperatures above 40 °C Please contact your CLS dealer for more information.

## A Sound Investment

Components of the highest possible quality are used for the production of the Revo series, without compromise. Even if service is required after years of problem-free use, all individual parts can easily be replaced in a matter of minutes.

Unlike many other suppliers on the market who only claim to do so, CLS actually designs and produces its fixtures in the Netherlands. CLS belongs to a group of companies with more than 30 years of expertise in the professional lighting business. This provides additional reassurance for years to come.





# **Technical Specifications REVO series**

REVO:

LED: High Power LED Power supply: REVO Micro: 100-240 VAC / 24V AC/DC

Available colours: REVO Micro: 2200K, 2700K, 3000K, 4000K & Amber REVO C. : 180-264 VAC / 100-132 VAC

24 V AC/DC

REVO : 2200K, 2400K, 2700K, 3000K, 4000K, 5000K, 6500K, amber, red, blue & green

REVO : 100-240 VAC REVO XL : 100-240 VAC

Anodised aluminium

Colour changing: REVO: : RGBA, RGBW & AWB

: 1800K-3000K, 1800K-4000K & REVO XXL : 100-240 VAC

2700K-5000K, Housing:


REVO Micro: 20°, 30°, 66° & 20 x 42° IP value: IP67
REVO : 8°, 12°, 30°, 61°, 80° & 12x46° Cable length: 200 cm

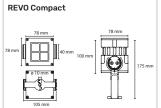
Swivel: 360° horizontal, 270° vertical Ambient temperature: -20 °C to +50 °C

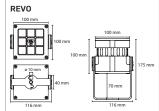
#### **Measurements REVO series**

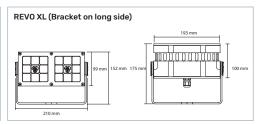
Tunable White:

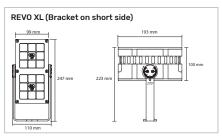
Lenses:

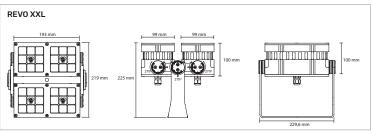












# Icons

# Colour & colour temperatures



# General specifications



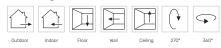
#### **Optics**



# Housing & finish



# Mounting options



# Control options



# > REVO IP67 series Outdoor Inground & Outdoor Surface Mounted

# **Technical Specifications REVO Inground series**

LED: High Power LED

Available colours: Micro Inground: 2700K, 3000K, 4000K & Amber

Other versions: 2400K, 2700K, 3000K, 4000K, 5000K,

6500K, amber, red, blue & green

Power supply: Micro Ingr. : 100-240 VAC / 24V AC/DC

C. Inground : 180-264 VAC / 100-132 VAC / 24V AC/DC

Inground : 200-277 VAC / 95-135 VAC

DMX : 200-277 VAC

Swivel: Inground : 360° horizontal, 50° vertical

Other versions: 360° horizontal

Lenses: Micro Inground: 20°, 30°, 66°, 20 x 42° & 120° (soft)

Other versions: 8°, 12°, 30, 61°, 80° & 12 x 46°

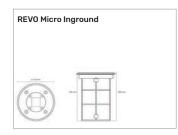
Housing: Stainless steel 316 top ring / Coated aluminium /

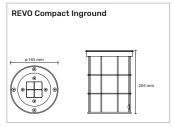
Plastic sleeve

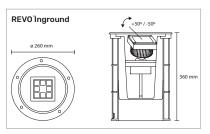
IP value: IP67 Cable length: 200 cm

Ambient temperature: -20 °C to +50 °C

# Measurements REVO Inground series







General specifications

# **Icons**

## Colour & colour temperatures



# **Optics**

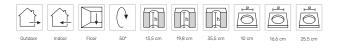


# Housing & finish



# Mounting options

 $\epsilon$ 



# Control options



<sup>\*</sup> Due to continuous improvements and innovations, specifications may change without notice.

All specifications are indicative, for actual values download the photometrics on our website