



EB3FX/HC/PB - Lincat
FilterFlow FX Countertop Combined Water
Boiler & Chiller with Push
Button Dispense - W 250
mm - 3.0 kW

The FilterFlow Combined Water Boiler and Chiller exists because we don't believe you should have to use two different appliances in July and January - it provides hot and cold water on tap, 24/7.

- Convenient push button operation, ideal for front of house and self service
- Filtered chilled and hot water on tap 24 hours a day, space saving and economic - no need for a separate boiler and chiller
- Narrow 250mm footprint saves valuable counter space without compromising capacity or performance
- Built-in water filtration system improves water quality and reduces scale build-up. High volume, easy change FilterFlow cartridge
- Easily operated from a large, colour touchscreen display. Menu navigation is quick and easy with the temperature and timer simple to adjust
- Enhanced diagnostics identify possible causes. The on screen diagnostic information will enable the engineer to identify the parts needed and repair your water boiler at first visit

| Specifications            |                                   |                                       |                       |
|---------------------------|-----------------------------------|---------------------------------------|-----------------------|
| Summary                   |                                   | Power and Performance                 |                       |
| Brand                     | Lincat                            | Total Power kW                        | 3.0                   |
| Range                     | FilterFlow                        | Temperature Range °C                  | <11[Cold]; 70-98[Hot] |
| Series                    | FX Counter-top Boiler             | IP Rating                             | IP23                  |
| Power Type                | Electric                          | Hourly Output Litres                  | 12 [Cold]; 28 [Hot]   |
| Unit Type                 | Counter-top                       | Hourly Output Cups                    | 60 [Cold]; 140 [Hot]  |
| Available in UK Only      | No                                | Temperature Control                   | Electronic            |
| UK Warranty               | 2 Years Parts and Labour Warranty |                                       |                       |
| Export Warranty           | Contact your local dealer         |                                       |                       |
| GTIN                      | 5056105118237                     |                                       |                       |
| Key Specifications        |                                   | Capacity                              |                       |
| Refrigerant Type          | R134a                             | Hot and Cold Water Output             | Yes                   |
| Outlet                    | Push Button [Twin Spout]          | Rapid Draw Off Litres                 | 5.0[Hot]              |
| Dispense Lock             | No                                | Rapid Draw Off Cups                   | 25                    |
| WRAS Approved             | Yes                               | Capacity Litres                       | 7.0                   |
| Weights and Dimensions    |                                   | Supply Connections                    |                       |
| Unit Height (External) mm | 595                               | Requires Installation                 | No                    |
| Unit Width (External) mm  | 250                               | Requires Electrical Supply            | Yes                   |
| Unit Depth (External) mm  | 570                               | UK 3 Pin Plug                         | Yes                   |
| Net Weight Kg             | 24.8                              | Requires Hardwiring                   | No                    |
|                           |                                   | <b>Electrical Supply Rating Watts</b> | 3,000                 |
|                           |                                   | Single Phase Amps                     | 13                    |
|                           |                                   | Single Phase Voltage                  | 230                   |
|                           |                                   | Water Connection Pressure Bar         | 2.0-7.0               |
|                           |                                   | Water Connection                      | 3/4"                  |



## Shipping

Packed Weight Kg27.28Packed Height cm88Packed Width cm65Packed Depth cm38

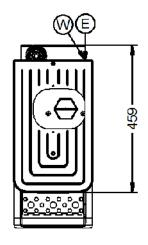
## **Available Accessories**

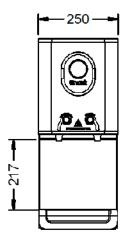
**DP10** Descaler Powder

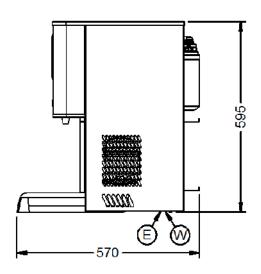
**FC04** Filter Cartridge for Lincat FilterFlow Water Boiler

PI36 INLET CONNECTION HOSE EB

## **Technical Picture**













**Lincat Limited** 

Whisby Road,

Lincoln, LN6 3QZ,

United Kingdom

**Company No:** 2175448

A member company of

**Customer Care** 

**Tel:** +44 1522 875500

Email: care@lincat.co.uk

**Export Customers** 

**Tel:** +44 1522 875536

Email: export@lincat.co.uk

**Opening Hours** 

Monday - Friday:

8.30am - 5pm

Product Code: EB3FX/HC/PB Page Number: 3 Print Date: 09/12/2021