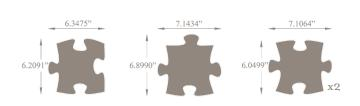


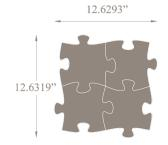



ENIGMA COLLECTION FOR FLOORS, WALLS & CEILINGS


# PATTERN AND REPEAT

# 2. LAYOUT SUGGESTIONS









# **SPECIFICATIONS**

## WOOD TILE CONSTRUCTION:

Engineered wood.

4mm wear layer over 9 ply substrate.

### THICKNESS:

5/8 inches.

### REPEAT:

4 Tiles: .79 SF

# BOX QUANTITY:

16.59 SF per box.

84 tiles total per box/21 repeats.

# COVERAGE PER TILE:

Varies.

## INSTALLATION:

Glue down. (See installation guidelines)

Wood tiles are NOT provided on a mesh or panel backing.

#### **USAGE:**

Warranted for Commercial or Residential floors, walls &

Not suitable for areas exposed to running water: inside showers, etc.

Not suitable for outdoor applications.

### LEADTIME:

6-8 weeks for production.

Expedited options available upon request for an upcharge.

Varies by pattern & wood species. Multiple stain selections do not affect pricing.

## FIRE RATING:

Class C. (Class B available upon request)

#### STAINING SYSTEM:

Rubio Monocoat hard oil finish - no VOC. Available unfinished.

#### LEED CREDITS:

2009 NC/CI MR Credit 5 - Regional Materials 2009 NC/CI IEQ Credit 4.1-4.4 - Low Emitting Finish

\*\*\*This product may contribute to the achievement of LEED credits, although JBC makes no guarantees of representation of such.

### CAD PATTERNS AVAILABLE UPON REQUEST.

Contact your local JBC representative.









Quarter White

# 4. STAINS

AVAILABLE ON WHITE OAK SPECIES





















AVAILABLE ON WALNUT SPECIES:



Dolphin















