CLTR22N-30

Premium Performance 30 Watt 2x2 Center Basket



Project:	
Type:	
Catalog #:	

STANDARD











The premium-performance CLTR22N is a 2' x 2' LED center basket luminaire, which offers industry-leading lumens per watt (LPW), and which is *DLC Premium* listed. The CLTR22N is designed as a direct replacement for 2' x 2' fluorescent luminaires installed in grid ceilings. It is designed to deliver general ambient lighting in a variety of indoor settings, including schools, offices, hospitals and stores, and is the perfect choice for both new construction and retrofits. This high-efficacy luminaire provides long-life and uniform illumination, as well as standard 0-10vdc dimming capability.

FEATURES

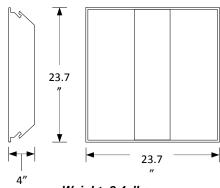
- Available in 3000k (warm white), 3500k (warm/neutral white), 4000k (neutral white) and 5000k (cool white) color temperatures.*
- Long-life LEDs provide 81,000 hours of operation with at least 70% of initial lumen output (L₇₀).
- Provides 3,709 luminaire lumens (124 lumens per watt, LPW) at both 3000k and 3500k; 3,766 luminaire lumens (126 LPW) at 4000k; and 3,823 luminaire lumens (128 LPW) at 5000k.*
- Uniform illumination with no visible LED pixelation.
- Universal 120-277 AC voltage (50-60Hz) is standard.
- 0-10vdc dimming capability is standard.
- Power factor > 0.90.
- Total harmonic distortion < 20%.
- Color rendering index > 80.
- Steel housing and acrylic lens.
- Easy installation in new construction or retrofit. Fits in standard 2' x 2' grid ceilings.
- Standard earthquake clips provide secure installation in grid ceilings.
- Standard mounting options include recessed mounting in grid ceilings, or suspended mounting using attached hanging brackets. For mounting in plaster or other hard ceiling, see Mounting Kits.

WARRANTY & LISTINGS

- UL listed for damp locations and insulated ceilings (IC-rated) for use in ambient temperatures from -25°C to 50°C (-13°F to 122°F).
- DLC Premium listed.
- Complies with RoHS (Restriction on Hazardous Substances) requirements.
- Complies with FCC Part 15, part B.
- Complies with IEEE C.62.41-1991, input transient protection (2.5kV).
- 5-year warranty of all electronics and housing.

FLANGE MOUNTING KIT Flange Mount Kit (FLANGE22) mounts above plaster or other hard ceilings, and the panel is mounted flush to the ceiling.

DIMENSIONS



Weight: 8.4 lbs.

ORDERING INFORMATION

Model	Luminaire Watts	Luminaire Lumens	Lumens/ Watt	Color Temperature	Input Voltage	DLC Listing	Options
CLTR22N	30	3,709	124	30 = 3000k	(120-277V)	DLC	FLANGE22 = Flange
		3,709	124	35 = 3500K		Premium	Mounting Kit
		3,766	126	40 = 4000k			
		3,823	128	50 = 5000k			

Example: CLTR22N-3035-FLANGE22

^{*} Contact factory for other color temperatures and lumen packages.

^{**}L₇₀ hours are IES TM-21-11 calculated hours.



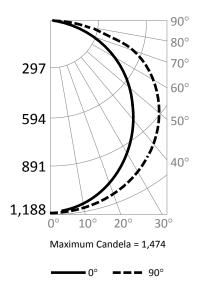
ELECTRICAL DATA

Madal	odel Color CRI ¹ Luminaire Luminaire Per Watts	CBI 1	CDI1		Lumens	Input	Input Current (A)			Power	TUD2	L ₇₀
Wiodei		Per Watt	Voltage	120V	240V	277V	Factor	THD ²	Hours ³			
CLTR22N-3030	3000k	> 80	3,709	30	124	120-277	0.25	0.13	0.11	> 90%	< 20%	81,000
CLTR22N-3035	3500k	> 80	3,709	30	124	120-277	0.25	0.13	0.11	> 90%	< 20%	81,000
CLTR22N-3040	4000k	> 80	3,766	30	126	120-277	0.25	0.13	0.11	> 90%	< 20%	81,000
CLTR22N-3050	5000k	> 80	3,823	30	128	120-277	0.25	0.13	0.11	> 90%	< 20%	81,000

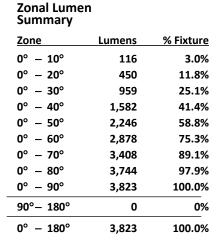
¹ Color rendering index.

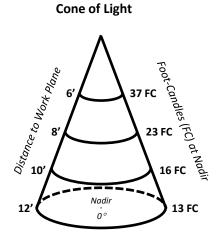
PHOTOMETRIC DATA

CLTR22N-3050 (3,823 Lumens)



Candlepower Summary							
	0°	90°					
0°	1,180	1,180					
10°	1,171	1,164					
20°	1,132	1,099					
30°	1,067	995					
40°	976	854					
50°	868	690					
60°	736	508					
70°	565	315					
80°	193	133					
90°	0	0					





² All 50-60Hz.

³ Total harmonic distortion.

⁴L₇₀ refers to the number of hours at which lumen output declines to 70% of the initial level. L₇₀ hours are IES TM-21-11 calculated hours.