Project:
Type:
Catalog #:

NON-IC RATED

STANDARD

STANDARD

TITTLE
LED Recessed Lights / Cans

REMODEL
NON-IC RATED

REMODEL
NON-IC RATED

APPLICATIONS

- Energy saving LED can and module for new construction as well as remodel applications.
- 75% energy savings in comparison to incandescent sources.

ILLUMINATION

- Long Life LEDs with up to 50,000 hours at 70% lumen maintenance.
- · Uses high power, high quality LEDs.
- Produces 600 lumens output from luminaire with a CCT of 3000K.
- Dimmable with most standard incandescent and low voltage dimmers.

ELECTRICAL

- LED driver with 120V input voltage.
- CRI >90.
- Power consumption: 9 watts.

MOUNTING

- Integral T-bar installation slots on new construction models.
- Two clips provided to secure can to housing on remodel cans.
- Bar hangers on new construction models are adjustable from 13%" to 25" and can be repositioned 90° on plaster frame
- Pre-installed real nail on new model easily installs in regular and engineered lumber.

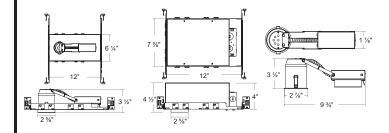
HOUSING

- Galvanized steel construction.
- Selective models for use with insulated and non-insulated ceilings.
- Housing on IC (insulated ceiling) model can be removed from frame to provide access to junction box.

WARRANTY/LISTING

- Tested in accordance with IESNA LM79 & LM80.
- cULus Listed for damp and wet locations (not suitable for coastal/salt water area).
- Energy Star qualified.
- Operating temperatures of -30°C to 40°C.
- Meets State of California Title 24 requirements.
- Five year warranty on all electronics and housing.
- Certified under ASTM-E283 for airtight construction (new construction models only).

DIMENSIONS



ORDERING INFORMATION

| MODEL | DESCRIPTION | | | |
|-----------------|--|--|--|--|
| CARDL2-HSNG-N | 2" Non-IC LED new construction can with driver | | | |
| CARDL2-HSNG-IC | 2" IC AT LED new construction can with driver | | | |
| CARDL2-HSNG-REM | 2" Non-IC LED remodel can with driver | | | |

CLRDL2 / CARDL2

2" LED Recessed Lights / Cans



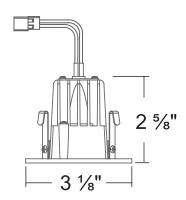
| Project: | |
|------------|--|
| Type: | |
| Catalog #: | |

CLRDL2-830-SQT

Trim: Square Baffle

Finish: White



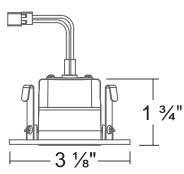


CLRDL2-830-GIM

Trim: Adjustable Square Gimbal

Finish: White



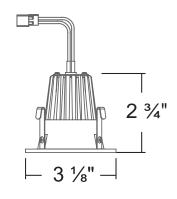


CLRDL2-830-RND

Trim: Baffle

Finish: White





| MODEL | DESCRIPTION | INPUT VOLTAGE | CRI | WATTS | LUMENS | LUMENS/WATT | COLOR TEMP. |
|----------------|--|--------------------|-----|-------|--------|-------------|-------------|
| CLRDL2-830-RND | 2" LED Trim / Baffle | 120V @ 50Hz / 60Hz | ≥90 | 9 | 600 | 75 | 3000K |
| CLRDL2-830-SQT | 2" LED Trim / Square Baffle | 120V @ 50Hz / 60Hz | ≥90 | 9 | 600 | 75 | 3000K |
| CLRDL2-830-GIM | 2" LED Trim / Adjustable Square Baffle | 120V @ 50Hz / 60Hz | ≥90 | 9 | 600 | 75 | 3000K |