CLHB-LF 135W Full Body LED High Bay

LEDOUANT

diffuse lens &

wire guard*

*Shown with optional

APPLICATIONS

The CLHB-LF-135 is a full-body, premium-performance LED high bay luminaire. It is designed to illuminate a wide variety of settings, including commercial, industrial & retail settings such as warehouses, manufacturing plants, sporting venues and big-box retailers. With a painted, steel housing, the CLHB-LF-135 provides durability and high performance. High-efficacy, long-life LEDs provide both energy and maintenance cost savings compared to traditional, HID high bays.

FEATURES

- Available in 4000k (neutral white) and 5000k (cool white) color temperature.*
- \bullet Long-life LEDs provide 122,000 hours of operation with at least 70% of initial lumens output (L70).**
- Delivers 18,630 lumens (138 lumens per watt, LPW) at 4000k, and 18,900 lumens (140 LPW) at 5000k.*
- Universal 120-277 AC voltage (50-60Hz) is standard.
- Power factor > 0.90.
- 0-10vdc dimming drivers are standard.
- Total harmonic distortion < 20%
- Color rendering index > 80.
- · Painted steel housing.
- Easy installation in new construction or retrofit.
- Chain-mount kits (includes v-hooks and 1/8" thick, 1-meter long chain) are standard.
- Options include lenses (clear & diffused), wire-guard kits, surface-mounting kits, pendant-mounting kits, and cable-mounting kits.
- * contact factory for other color temperatures and lumen packages. **L70 hours are IES TM-21-11 calculated hours.



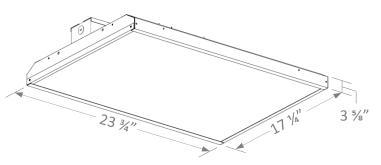
MOUNTING

- Chain mounting with V-hooks is standard.
- Optional surface mounting kit provides attachment to flat ceilings.
- Optional pendant mounting kit provides pendant attachment to junction boxes.
- Optional cable mounting kits provide suspension at two lengths (i.e., 3 & 5 meters).

WARRANTY/LISTING

- · cULus listed for damp locations in ambient temperatures
- from -20°C to 50°C (-4°F to 122°F).
- DLC Premium approved.
- Complies with FCC Part 15, class B.
- Complies with IEEE C.62.41-1991, input transient protection
- (2.5kV).
- 5-year warranty

DIMENSIONS



PRODUCT PARAMETER

MODEL	LUMINAIRE WATTS	LUMINAIRE LUMENS	LUMENS PER WATTS	COLOR TEMPERATURE	OPTIONS (ORDER SEPARATELY)
CLHB-LF-13540 CLHB-LF-13550	135 135	18,630 18,900	138 140	40 = 4000K 50 = 5000K	CAHB140-CRLENS = Clear lens CAHB140-DIFLENS = Diffuse lens CAHB140-WG = Wire-guard kit CAHB-SMK = Surface-mounting kit CAHB-PMK = Pendant-mounting kit CAHB-CMK3 = Cable-mounting kit, 3 meters long CAHB-CMK5 = Cable-mounting kit, 5 meters long

sales@ledquant.com

(800) 887-7141

LEDOUANT

ELECTRICAL DATA

MODEL	COLOR	CRI ¹		LUMINAIRE		INPUT	INPUT CURRENT (A)		POWER	THD ³	L70 .	
MODEL	TEMPERATURE	UNI	LUMENS	WATTS	WATT	VOLTAGE ²	120V	240V	277V	FACTOR	שחו	L7₀ HOURS⁴
CLHB-LF-13540	4000k	>80	18,630	135	138	120-277	1.13	0.56	0.49	>90%	<20%	122,000
CLHB-LF-13550	5000k	>80	18,900	135	140	120-277	1.13	0.56	0.49	>90%	<20%	122,000

¹ Color rendering index.

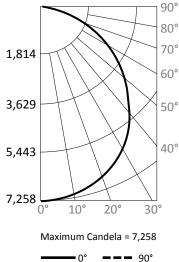
² All 50-60Hz.

³ Total harmonic distortion.

⁴ L₇₀ refers to the number of hours at which lumen output declines to 70% of the initial level. L₇₀ hours are IES TM-21-11 calculated hours.

PHOTOMETRIC DATA

CLHB-LF-13550 (18,900 Lumens)



0		Candlepower Summary					
D		0°	90°				
5	0°	7,258	7,258				
	10°	7,133	7,129				
D	20°	6,781	6,751				
	30°	6,123	6,102				
D	40°	5,158	5,149				
	50°	3,949	3,892				
	60°	2,640	2,553				
	70°	1,464	1,390				
	80°	542	508				
	90°	0	0				

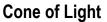
Zonal Lumen Summary					
Zone	Lumens	% Fixture			
0° - 10°	687	3.6%			
0° - 20°	2,661	14.1%			
0° - 30°	5,647	29.9%			
0° - 40°	9,206	48.7%			
0° - 50°	12,741	67.4%			
0° - 60°	15,667	82.9%			
0° - 70°	17,651	93.4%			
0° - 80°	18,656	98.7%			
0° - 90°	18,900	100.0%			
90° - 180°	0	0.0%			
0° - 180°	18,900	100.0%			

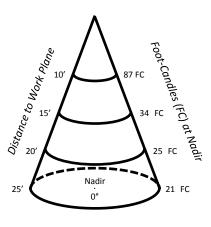
Foot Candles

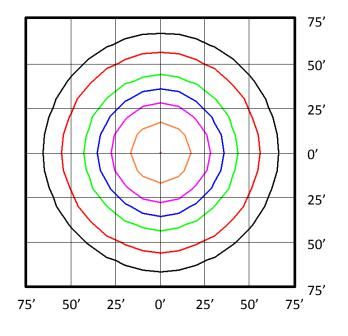
5.0 2.0

1.0

0.5 0.2 0.1







Notes:

• Isofootcandle plots depict initial footcandles at grade.

- Gridlines represent units of mounting height of 25 feet.