
# CARDL6 6" IC LED Dedicated Cans



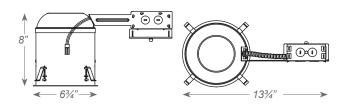


# **REMODEL APPLICATIONS**

Designed for remodel applications and in ceilings with direct contact with insullation. Air tight construction provides reduced energy costs.

#### **FEATURES**

- Galvanized steel construction with removeable housing for easy access to the junction box
- Listed for through branch circuit wiring
- Pre-installed Real nail easily installs in regular and engineered lumber
- Adjustable bar hangers from 13<sup>5</sup>%" 25" and can be repositioned 90° on plaster frame
- Contains one 11/8", six 7/8" knockouts and four Romex pryouts with strain relief

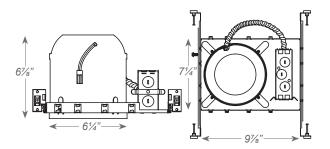


## **NEW CONSTRUCTION APPLICATIONS**

Designed for new construction applications and in ceilings with direct contact with insullation. Air tight construction provides reduced energy costs.

## **FEATURES**

- Galvanized steel construction with removeable housing for easy access to the junction box
- Listed for through branch circuit wiring
- Four remodel clips secure housing and accommodates ½" and ½" ceiling materials
- Housing adjusts from %" to 1%" to accommodate various ceiling thicknesses
- Contains one 11/8", six 7/8" knockouts and four Romex pryouts with strain relief



MODEL	DESCRIPTION
CARDL6-HSNG-IC	6" IC LED Dedicated Can for New Construction
CARDL6-HSNG-REM	6" IC LED Dedicated Can for Remodel applications