USER MANUAL - INTERVENTIONAL SUPINE PILLOW SYSTEM

PRODUCT USE

Primarily designed to facilitate cervical transformational injections, but useful for other antero-lateral procedures such as facet injections, medial branch blocks, stellate ganglion blocks, scalene brachial plexus blocks and discography.

Pillow Support Wedge

SAFETY INSTRUCTIONS




CAUTION


- Not intended to immobilize the head. Patient may move the head during procedures.
- Maximum Operating Weight: 20 lbs. (9 kg)

DIRECTIONS FOR USE

The **Pillow** is designed to cradle the head and prevent rollback. The beveled surfaces create supportive surfaces for the patient's neck muscles and imrove access for procedures.



The **Support Wedge** is designed to both raise the head and create a longer transitional area of support under the back for greater relaxation. The thinner end should be located inferiorly and may be moved superiorly or removed.





Positioning options for the system



Increase the rotation by inserting the **Support Wedge**



Raise head & increase the cervical flexion by inserting the thicker end of the **Support Wedge**



Reversible for Lefft or Right procedures



Phone: 717-235-6807 www.oakworksmed.com 923 East Wellspring Rd. New Freedom, PA 17349

USER MANUAL - INTERVENTIONAL SUPINE PILLOW SYSTEM CONT...

CLEANING & DISINFECTION

Use appropriate sterilized field materials to isolate the patient from the Interventional Supine Pillow System. This also minimizes cleaning and disinfecting procedures, prolonging the useful life of the system.

Use a 10% sodium hypochlorite (bleach) solution or *Recommended Disinfectants* on all surfaces. Clean all sides of each pad. Follow the directions on the disinfectant and wipe off excess.


Recommended Disinfectants

Protex, MadaCide, Accell TB, Virox®

Note: Damage caused by unapproved substances will not be covered under the warranty.

MODEL NUMBER LOCATION





WARRANTY INFORMATION

Use appropriate sterilized field

SPECIFICATIONS

| Dimensions (X Y Z) | Pillow - 10.5" x 14" x 3.25" (27cm x 36cm x 8cm) Support Wedge - 10.5" x 16.5" x 1.5" (27cm x 42cm x 4cm) |
|-----------------------------|--|
| Maximum Weight Rating | 20 lbs. (9 kg) |
| Radiolucency | Pillow - Max of .70mm AL @ 100 kVp. HVL of 3.6mm Support Wedge - Max of .70mm AL @ 100 kVp. HVL of 3.6mm |
| Environmental Conditions | Temperature: 50°F (10°C) to 100°F (38°C) Humidity: 20% to 60% RH Atmospheric Pressure: 98 to 105 kPa |



MAINTENANCE & SERVICE

Inspections

Inspect the pads for areas where ingress of fluids is possible due to damage to the covering. Discard if found.

REPLACEMENT PARTS

PN 72016: Pillow

PN 72017: Support Wedge



Phone: 717-235-6807 www.oakworksmed.com 923 East Wellspring Rd. New Freedom, PA 17349