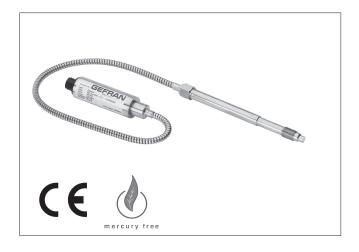
GEFRAN

Nak filled melt pressure tranducers

K3 SERIES

mV/V output



The K3 Series are for use in high temperature applications where the process temperatures may reach 538°C (1000°F) such as high temperature engineered polymers. The K Series utilizes standard melt pressure principles and construction, but uses a near incompressible NAK (Sodium Potassium) for pressure transmission. The K Series strain sensing technology is bonded foil strain gage.

MAIN FEATURES

- Pressure ranges from:
 0-35 to 0-1000 bar / 0-500 to 0-15000 psi
- Accuracy <±0.25% FSO (H); <±0.5% FSO (M)
- Hydraulic transmission system for pressure signal guarantees stability at working temperature (NaK).
 Liquid conforming to RoHS Directive.
 NaK is defined as a safe substance (GRAS)
- Quantity of NaK contained per model:
 K30 series (30mm³) [0.00183 in³], K31-K32-K33 series
 (40mm³) [0.00244 in³]
- 1/2-20UNF, M18x1.5 standard threads; other types available on request
- Inconel 718 diaphragm with GTP coating for temperatures up to 538°C (1000°F)
- 15-5 PH diaphragm with GTP coating for temperatures up to 400°C (750°F)
- Hastelloy C276 diaphragm for temperatures up to 300°C (570°F)
- 17-7 PH corrugated diaphragm with GTP coating for ranges below 100bar-1500psi up to 400°C (750°F)
- · Stem material: 17-4 PH

GTP (advanced protection) Coating with high resistance against corrosion, abrasion and high temperature



For ranges exceeding 500 bar, the K3.../K2... series bears the CE mark in conformity to Community Directive 97/23/CE of 29/05/97 (PED)

TECHNICAL SPECIFICATIONS

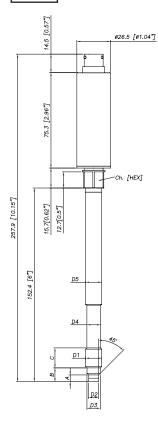
Accuracy (1)	H <±0.25%FSO (1001000 bar) M <±0.5%FSO (351000 bar)
Resolution	Infinite
Measurement range	035 a 01000bar 0500 a 015000psi
Maximum overpressure	2 x FSO 1.5 x FSO over 700bar/10000psi
Measurement principle	Strain gauge
Power supply	612Vdc (10Vdc typical)
Bridge resistance	350 Ohm (550 Ohm below 100bar - 1500psi)
Insulation resistance (at 50Vdc)	>1000 MOhm
Output signal Full Scale FSO (tolerance ± 0;5% FSO)	2.5 mV/V (option 2) 3.33 mV/V (option 3)
Zero balance	±5%
Calibration signal	80% FSO
Compensated temperature range	0+100°C 32212°F
Maximum temperature range	-30+120°C -22250°F
Thermal drift in compesated range: Zero / Calibration / Sensibility	< 0.02% FSO/°C < 0.01% FSO/°F
Diaphragm maximum temperature	538°C 1000°F
Zero drift due to change in process temperature)	< 3,5 bar/100°C < 28 psi/100°F
Thermocouple (model K32)	STD : type "J" (isolated junction)
Protection degree (with 6-pole female connector)	IP65
Electrical connections	Conn. 6-pin VPT07RA10-6PT (PT02A-10-6P) Conn.8-pin PC02E-12-8P

FSO = Full Scale Output

(1) BFSL method (Best Fit Straight Line): includes combined effects of Non-Linearity, Hysteresis and Repeatability.

MECHANICAL DIMENSIONS

K30



K31

14.5 [0.57"]

75.3 [2.96"]

25.5[17]

152.4 [6"]

12.7[0.5"]

<u>D4</u>

D1

750.7 [29.55"]

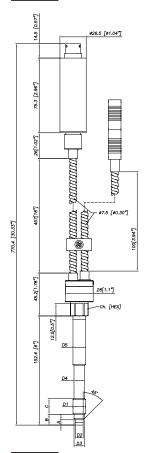
ø26.5 [ø1.04"]

Ch. [HEX]

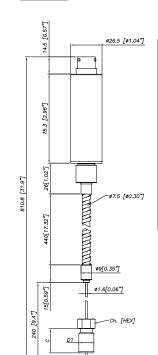
D1	1/2 - 20UNF
D2	ø7.8 -0.05 [ø0.31" -0.002]
D3	Ø10.5 -0.025 [Ø0.41" -0.001]
D4	ø10.67 [ø0.42"]
D5	ø12.7 [ø0.5"]
Α	5.56 -0.26 [0.22" -0.01]
В	11.2 [0.44"]
С	15.74 [0.62"]
Ch [Hex]	16 [5/8"]

В	11.2 [0.44"]
С	15.74 [0.62"]
Ch [Hex]	16 [5/8"]
D1	M18x1.5
D2	ø10 -0.05 [ø0.394" -0.002]
D3	Ø16 -0.08 [Ø0.63" -0.003]
D4	Ø16 -0.4 [Ø0.63" -0.016]
D5	ø18 [ø0.71"]
А	6 -0.26 [0.24" -0.01]
В	14.8 -0.4 [0.58" -0.016]
С	19 [0.75"]





K33



D1 1/2-20UNF D2 .307/.305" [7.80/7.75mm] D3 .414/.412" [10.52/10.46mm] A .125/.120" [3.18/3.05mm] B .318/.312" [8.08/7.92mm] C .81" [20.6mm]
D2 [7.80/7.75mm] D3 .414/.412" [10.52/10.46mm] A .125/.120" [3.18/3.05mm] B .318/.312" [8.08/7.92mm]
D3 [10.52/10.46mm] A
B .318/3.05mm] B .318/3.02" [8.08/7.92mm] C .81"
B [8.08/7.92mm] C .81"
C



WARNING: For installation use a maximum tightening torque of 56 Nm(500 in-lb)

NOTE: dimensions refer to rigid stem length option "4" (153 mm - 6")

Ch

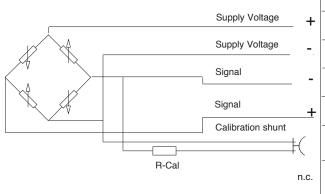
[Hex]

19

[3/4"]

ELECTRICAL CONNECTIONS

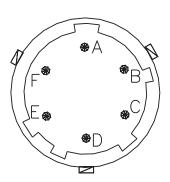




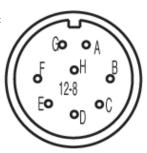
6-pin	8-pin
С	Α
D	С
В	D
Α	В
E-F	E-F
	G - H

Connect the cable sheathing to the side of the instrument.

6-pin connector VPT07RA10-6PT2 (PT02A-10-6P)



8-pin connector PC02E-12-8P Bendix



ACCESSORIES

Connectors

6-pin female connector (IP65 protection degree)	CON300
8-pin female connector	CON307

Extension cables

6-pin connector with 8m (25ft) cable	C08W
6-pin connector with 15m (50ft) cable	C15W
6-pin connector with 25m (75ft) cable	C25W
6-pin connector with 30m (100ft) cable	C30W
8-pin connector with 8m (25ft) cable	E08W
8-pin connector with 15m (50ft) cable	E15W
8-pin connector with 25m (75ft) cable	E25W
8-pin connector with 30m (100ft) cable	E30W
Other lengths	on request

Cable color code	
Conn.	Wire
Α	Red
В	Black
С	White
D	Green
E	Blue
F	Orange

Accessories

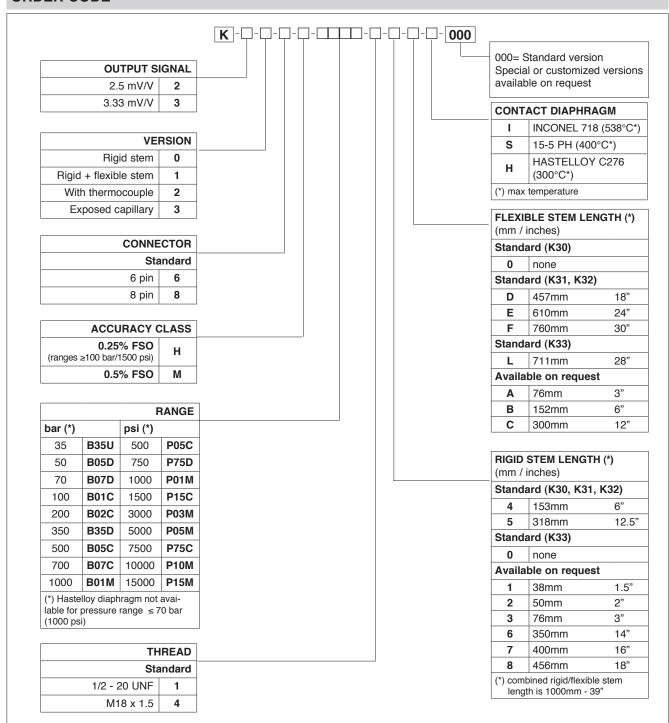
Mounting bracket	SF18
Dummy plug for 1/2-20 UNF	SC12
Dummy plug for M18x1,5	SC18
Drill kit for 1/2 -20 UNF	KF12
Drill kit for M18 x 1,5	KF18
Cleaning kit for 1/2-20 UNF	CT12
Cleaning kit for M18x1,5	CT18

Thermocouple for K32 model

Type "J" (153mm - 6" rigid stem)

TTER 601

ORDER CODE



Examples

K32-6-M-B07C-1-4-D-I-000

Melt pressure transducer with type "J" thermocouple, 3,33 mV/V output, 6-pin connector, 1/2-20UNF thread, 700 bar pressure range, 0.5% accuracy class, 153 mm (6") rigid stem, 457mm (18") flexible stem, Inconel 718 diaphragm.

K20-8-M-P03M-1-4-0-I-000

Melt pressure transducer, rigid stem, 2,5 mV/V output, 6-pin connector, 1/2-20UNF thread, 3000 psi pressure range, 0.5% accuracy class, 153 mm (6") rigid stem (6"), Inconel 718 diaphragm.

Sensors are manufactured in compliance with:

- EMC 2004/108/CE compatibility directive
- RoHS 2002/95/CE directive

Electrical installation requirements and conformity certificate are available on our web site: www.gefran.com

GEFRAN spa reserves the right to make any kind of design or functional modification at any moment without prior notice



via Sebina, 74 25050 PROVAGLIO D'ISEO (BS) - ITALIA tel. 0309888.1 - fax. 0309839063

Internet: http://www.gefran.com

DTS_K3_12-2014_ENG