

PRELIMINARY TECHNICAL PRODUCT DATA SHEET

# **GNSS-3SA**

## **GNSS Active Antenna, Side Mount**

### DESCRIPTION

The GNSS-3SA is a professional grade, active GNSS antenna designed for long term reliability. It is small and lightweight, with exceptional protection against the elements.

Designed to support the Warfighter, the portable, yet precise GNSS antenna is built for tough applications. The radome is made of a high-grade polymer, with a design to protect from UV, rain, lightning, chemical and jet fuels The GNSS-3SA is available with a side mount connector and multiple colors (per FED-STD-595B).

### **FEATURES**

- Military and Civilian Applications
- GNSS Bands:
  - GPS L1, L2, L5
  - GLONASS L1, L2 and L3
  - GALILEO E1, E5b, E6
- Waterproof
- Excellent gain
- Small Form Factor

### **OPTIONS**

The GNSS-3SA comes with many available options to meet specific needs. Please contact GPS Source via phone, email, or visit the website for further information on product options and specifications.



## 1 GNSS-3SA Specifications

### Table 1-1. Electrical Specifications

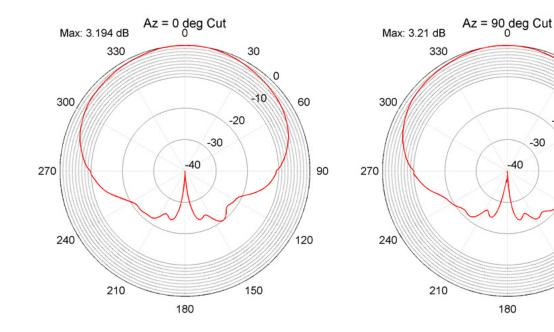
Operating Temperature -54°C to 71°C

Parameter		Conditions	Min	Тур	Max	Units
Frequency Range (Passband)	GNSS Upper Band	– Ant: Output = 50Ω	1559	1575.42	1610	MHz
	GNSS Lower Band		1189	1227.60	1254	
Out Impedance				50		Ω
Element Gain	GPS L1	Output = 50Ω, 4 ft G.P.	> +3			dBiC
	GPS L2		>+0			
	GPS L5		>-5			
	GLONASS L1		>+3			
	GLONASS L2		> -3			
	GLONASS L3		> -5			
	Galileo E1		> +3			
	Galileo E5		> -3			
	Galileo E5b		> +5			
	GPS L1	Output = 50Ω	> +30			dB
	GPS L2		> +30			
	GLONASS L1		> +30			
LNA Gain	GLONASS L2		> +30			
	GLONASS L3		> +30			
	Galileo E1		> +30			
	Galileo E5		>+30			
	Galileo E5b		> +30			
	Galileo E6		> +30			
Output SWR		Output = 50Ω			2:1	_
Required DC Input \	/oltage		3		12	VDC
LNA Current		Output = 50Ω			50	mA
LNA OP1dB Compression				10		dBm
LNA OIP3				15		dBm
Noise Figure					3.0	dB
Polarization		Right Hand Circular				
Axial Ratio at Peak		< 2.8 dB Max				
Beam Width		110 +/-5° at -3dB from Peak (Free Space)				
Altitude		50,000 ft				
Lightning Protection		DC to Ground on the Antenna Element				



#### 2 **Performance Data**

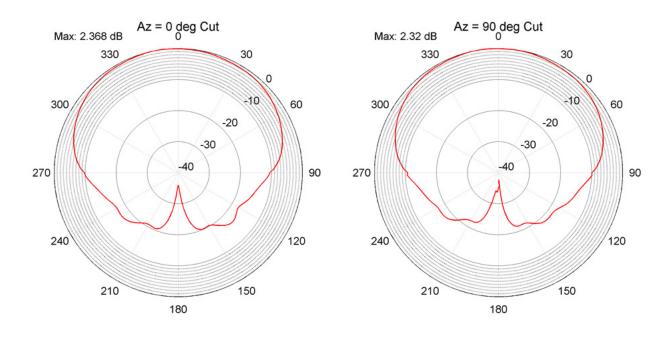
#### 2.1 L1 Center Frequency





#### 2.2 L2 Center Frequency







**GNSS-3SA Data Sheet** 059-FAN-AHD-CCY-RYZ-005 07/30/2020

Page 3 of 7

GPSS-Sales@gd-ms.com www.gpssource.com

30

-10

150

-20

-30

40

180

0

60

120

90

## 3 Environmental and EMI/EMC Requirements

The GNSS-3SA has been designed to meet the following requirements.

Table 3-1. MIL-STD-810 & 461F Requirements

Environment	MIL-STD	-Requirements
Mechanical Vibration	810G	Mtd 514.6, Proc. I
Functional Shock	810G	Mtd 516.6, Proc. I
Crash Hazard Shock	810G	Mtd 516.6, Proc. V
High Temperature	810G	Mtd 501.5, Proc. I & II
Low Temperature	810G	Mtd 502.5, Proc. I & II
Temperature Shock	810G	Mtd 503.5, Proc. I-C
Altitude	810G	Mtd. 500.5, Proc. II & III
Humidity	810G	Mtd 507.5, Proc. II
Salt Fog	810G	Mtd 509.5
Fungus	810G	Mtd 508.6
Sand and Dust:	810G	Mtd 510.5, Proc. I & II
Conducted Emissions	461F	CE106
Radiated Emissions	461F	RE102
Radiated Susceptibility	461F	RS103

Page 4 of 7

GPSS-Sales@gd-ms.com www.gpssource.com **GNSS-3SA Data Sheet** 059-FAN-AHD-CCY-RYZ-005 07/30/2020

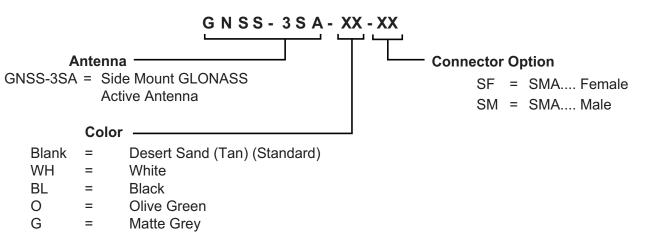


### 4 Product Options

Table 4-1. GNSS-3SA Available Options

Туре	Options		
Connector	SMA	Male and Female	
Mount	Side		
	White	Gloss	
	Black	Matte	
Color	Olive Green	Matte	
(FED-STD-595B)	Desert Sand (Standard)	Matte	
	Gray	Matte	

## 5 Product Code Decoder



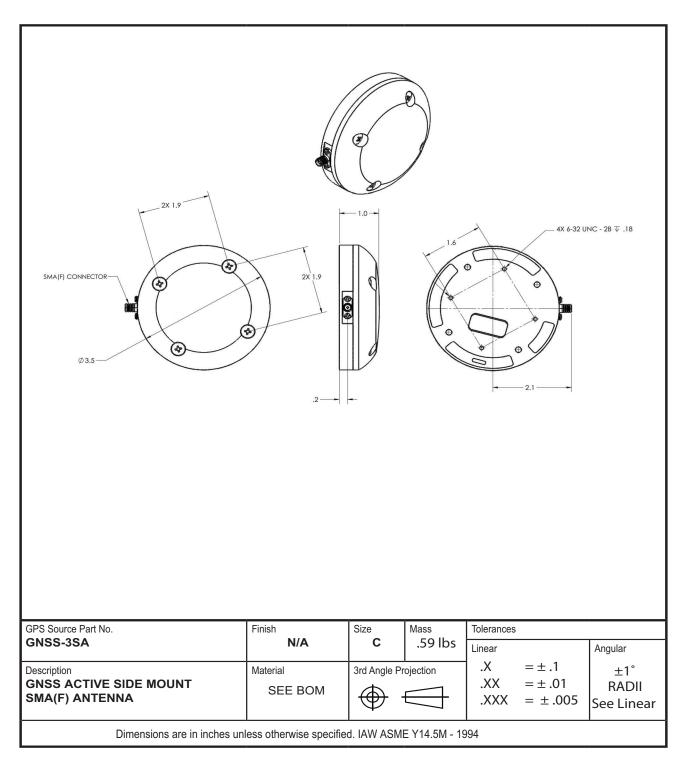
Note: To have product/part codes customized to meet exact needs, contact GPS Source at GPSS-Sales@gd-ms.com or visit the website at www.gpssource.com.



**GNSS-3SA Data Sheet** 059-FAN-AHD-CCY-RYZ-005 07/30/2020 Page 5 of 7

## 6 Mechanical Drawing

### 6.1 GNSS-3SA GNSS Active Antenna, Side Mount



Page 6 of 7





**GNSS-3SA Data Sheet** 059-FAN-AHD-CCY-RYZ-005 Page 7 of 7, 07/30/2020 2121 Executive Cir., Ste 100 Colorado Springs, CO 80906 Phone: (+1)(719) 421.7300 GPSS-Sales@gd-ms.com www.gpssource.com

AS9100 and ISO 9001 Compliant Company



© 2014 GPS Source, Inc. All rights reserved.

GPS Source, Inc., GPS Live Inside, GPS Source logo, and other GPS Source, Inc. products, brands, and trademarks mentioned in this document are property of GPS Source, Inc. and/or its affiliates in the United States and/or other countries. Other products, brands, and trademarks are property of their respective owners/companies. Any rights not expressly granted herein are reserved.

DISCLAIMER: The materials in this document could include inaccuracies or typographical errors and are subject to change at any time. The materials are provided "as is" without warranty of any kind. To the maximum extent permitted by applicable law, GPS Source, Inc. and its suppliers hereby disclaim all warranties, either expressed or implied, and conditions with respect to the materials, their quality, performance, suitability, merchantability, fitness for a particular purpose, title, and non-infringement. LIMITATION OF LIABILITY: IN NO EVENT WILL GPS SOURCE, INC. AND ITS SUPPLIERS BE LIABLE FOR INDIRECT, SPECIAL, INCIDENTAL, OR CONSEQUENTIAL DAMAGES, WHETHER IN AN ACTION OF CONTRACT OR TORT, ARISING OUT OF THE USE OR INABILITY TO USE THE MATERIALS AVAILABLE IN THIS DOCUMENT, EVEN IF ADVISED OF THE POSSIBILITY OF SUCH DAMAGES. IN PARTICULAR AND WITHOUT LIMITATION, GPS SOURCE, INC. SHALL HAVE NO LIABILITY FOR ANY LOSS OF USE, DATA, INCLUDING THE COSTS OF RECOVERING SUCH DATA, OR PROFITS.