

PRELIMINARY TECHNICAL PRODUCT DATA SHEET

GNSS-3P

GNSS Passive Antenna

DESCRIPTION

The GNSS-3P is a professional grade, passive GNSS antenna designed for long term reliability. It is small and lightweight, with exceptional protection against the elements.

Designed to support the Warfighter, the portable, yet precise GNSS antenna is built for tough applications. The radome is made of a high-grade polymer, with a design to protect from UV, rain, lightning, chemical and jet fuels The GNSS-3P is available with a bottom mount connector and multiple colors (per FED-STD-595B).



FEATURES

- Military and Civilian Applications
- GNSS Bands:
 - GPS L1, L2, L5
 - GLONASS L1, L2 and L3
 - GALILEO E1, E5b, E6
- Waterproof
- Excellent gain
- Small Form Factor
- Bottom Mount

OPTIONS

The GNSS-3P comes with many available options to meet specific needs. Please contact GPS Source via phone, email, or visit the website for further information on product options and specifications.

1 GNSS-3P Specifications

Table 1-1. Electrical Specifications

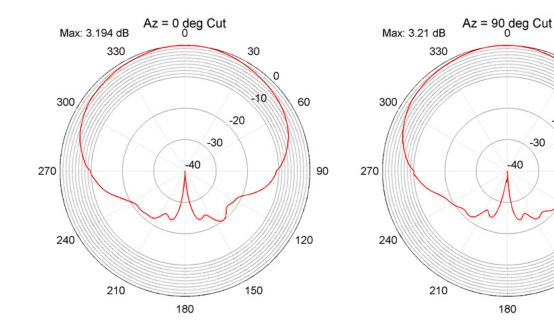
Operating Temperature -54°C to 71°C

Parameter		Conditions	Min	Тур	Max	Units
Frequency Range (Passband)	GNSS Upper Band	Ant: Output = 50Ω	1559	1575.42	1610	MHz
	GNSS Lower Band		1189	1227.60	1254	
Out Impedance				50		Ω
Element Gain	GPS L1	- Output = 50Ω, 4 ft G.P.	> +3			dBiC
	GPS L2		>+0			
	GPS L5		>-5			
	GLONASS L1		>+3			
	GLONASS L2		> -3			
	GLONASS L3		> -5			
	Galileo E1		> +3			
	Galileo E5		> -3			
	Galileo E5b		> +5			
	Galileo E6		>-3			
Output SWR		Output = 50Ω			2:1	_
Polarization		Right Hand Circular				
Axial Ratio at Peak		< 2.8 dB Max				
Beam Width		110 +/-5° at -3dB from Peak (Free Space)				
Altitude		50,000 ft				
Lightning Protection		DC to Ground on the Antenna Element				



2 **Performance Data**

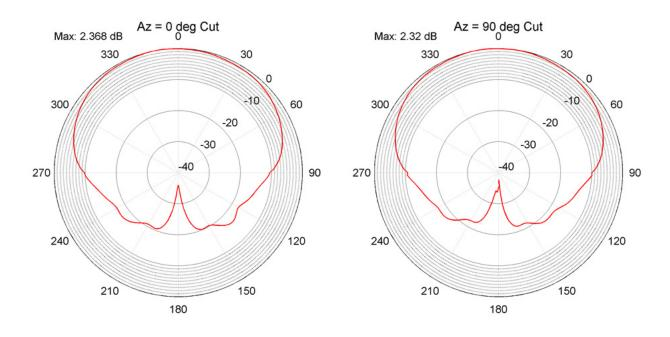
2.1 L1 Center Frequency





2.2 L2 Center Frequency







GNSS-3P Data Sheet 059-FAN-AHD-EEY-PYZ-003 12/23/2019

Page 3 of 7

GPSS-Sales@gd-ms.com www.gpssource.com

30

-10

150

-20

-30

40

180

0

60

120

90

3 Environmental and EMI/EMC Requirements

The GNSS-3P has been designed to meet the following requirements.

Table 3-1. MIL-STD-810 & 461F Requirements

Environment	MIL-STD	-Requirements
Mechanical Vibration	810G	Mtd 514.6, Proc. I
Functional Shock	810G	Mtd 516.6, Proc. I
Crash Hazard Shock	810G	Mtd 516.6, Proc. V
High Temperature	810G	Mtd 501.5, Proc. I & II
Low Temperature	810G	Mtd 502.5, Proc. I & II
Temperature Shock	810G	Mtd 503.5, Proc. I-C
Altitude	810G	Mtd. 500.5, Proc. II & III
Humidity	810G	Mtd 507.5, Proc. II
Salt Fog	810G	Mtd 509.5
Fungus	810G	Mtd 508.6
Sand and Dust:	810G	Mtd 510.5, Proc. I & II
Conducted Emissions	461F	CE106
Radiated Emissions	461F	RE102
Radiated Susceptibility	461F	RS103

Page 4 of 7

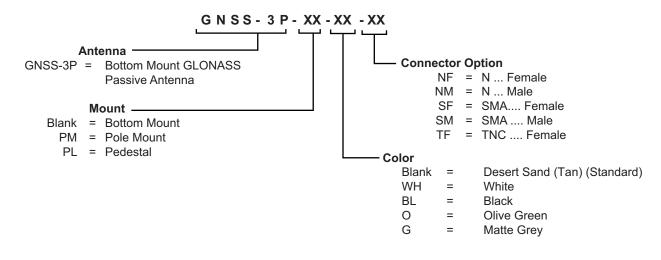


4 Product Options

Table 4-1. GNSS-3P Available Options

Туре	Options		
	N	Male and Female	
Connector	SMA	Male and Female	
	TNC	Female	
Mount	Bottom		
	White	Gloss	
	Black	Matte	
Color	Olive Green	Matte	
(FED-STD-595B)	Desert Sand (Standard)	Matte	
	Gray	Matte	

5 Product Code Decoder



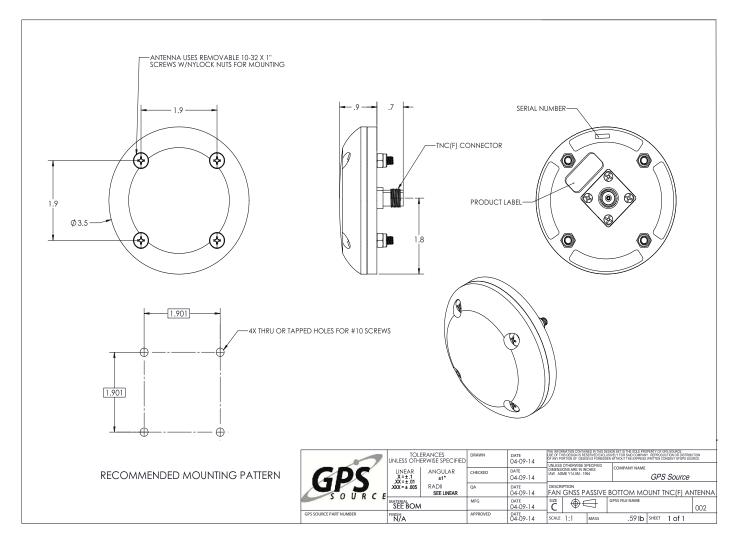
Note: To have product/part codes customized to meet exact needs, contact GPS Source at GPSS-Sales@gd-ms.com or visit the website at www.gpssource.com.



GNSS-3P Data Sheet 059-FAN-AHD-EEY-PYZ-003 12/23/2019 Page 5 of 7

6 Mechanical Drawing

6.1 GNSS-3P GNSS Passive Antenna







GNSS-3P Data Sheet 059-FAN-AHD-EEY-PYZ-003 Page 7 of 7, 12/23/2019 2121 Executive Cir., Ste 100 Colorado Springs, CO 80906 Phone: (+1)(719) 421.7300 GPSS-Sales@gd-ms.com www.gpssource.com

AS9100 and ISO 9001 Compliant Company



© 2014 GPS Source, Inc. All rights reserved.

GPS Source, Inc., GPS Live Inside, GPS Source logo, and other GPS Source, Inc. products, brands, and trademarks mentioned in this document are property of GPS Source, Inc. and/or its affiliates in the United States and/or other countries. Other products, brands, and trademarks are property of their respective owners/companies. Any rights not expressly granted herein are reserved.

DISCLAIMER: The materials in this document could include inaccuracies or typographical errors and are subject to change at any time. The materials are provided "as is" without warranty of any kind. To the maximum extent permitted by applicable law, GPS Source, Inc. and its suppliers hereby disclaim all warranties, either expressed or implied, and conditions with respect to the materials, their quality, performance, suitability, merchantability, fitness for a particular purpose, title, and non-infringement. LIMITATION OF LIABILITY: IN NO EVENT WILL GPS SOURCE, INC. AND ITS SUPPLIERS BE LIABLE FOR INDIRECT, SPECIAL, INCIDENTAL, OR CONSEQUENTIAL DAMAGES, WHETHER IN AN ACTION OF CONTRACT OR TORT, ARISING OUT OF THE USE OR INABILITY TO USE THE MATERIALS AVAILABLE IN THIS DOCUMENT, EVEN IF ADVISED OF THE POSSIBILITY OF SUCH DAMAGES. IN PARTICULAR AND WITHOUT LIMITATION, GPS SOURCE, INC. SHALL HAVE NO LIABILITY FOR ANY LOSS OF USE, DATA, INCLUDING THE COSTS OF RECOVERING SUCH DATA, OR PROFITS.