REV.04.15.A

CE



Equipment Supply Company

Instruction Manual

22 Ton Air Hydraulic Service **a** ck ESCO #10390



Copyright © 2015 Equipment Supply Co., All rights reserved



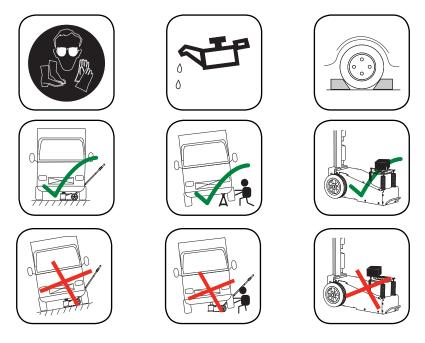
WARNING:

THIS PRODUCT, AS WELL AS ALL TIRE TOOLS, SHOULD NEVER BE USED BY PERSONS UNLESS THEY HAVE BEEN TRAINED PROPERLY ACCORDING TO OSHA REGULATIONS 29CFR 1910.177 ENTITLED "SERVICING SINGLE-PIECE & MULTIPIECE RIM WHEELS".

FOR THE SAFE USE OF THIS PRODUCT, PLEASE READ INSTRUCTIONS. FAILURE TO DO SO CAN LEAD TO A VOID IN WARRANTY OR SERIOUS INJURY. PLEASE USE THIS TOOL AND OTHER TIRE SERVICE TOOLS WITH THE UPMOST SAFETY PRECAUTIONS.

CAUTION

Before using the product, carefully read the instructions manual and all stickers and warnings noted on the product. This is necessary to avoid injury to the operator and damage to the product.



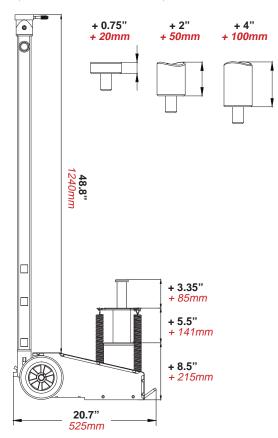


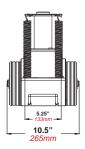
Product Description

The ESCO Model #10390 22 Ton Air Hydraulic Service is a professional lifting jack designed for truck shops, service trucks, and other commercial vehicle lifting applications. 3-spring design lifting point for a more steady lifting of load and ergonomically designed air up/down function for everyday use. Full 90 degree handle positioning for ease of positioning.

Product Specifications:

Working Air Pressure: 116-174 PSI (0.8-1.2Mpa) Minimum Height: 8.5" (215mm) Lifting Height: 5.5" (141mm) Extensions: 0.75"- 2" - 4" (20mm - 50mm - 100mm)

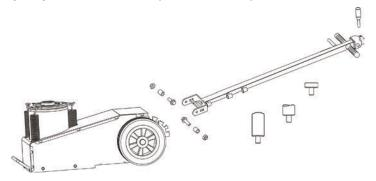




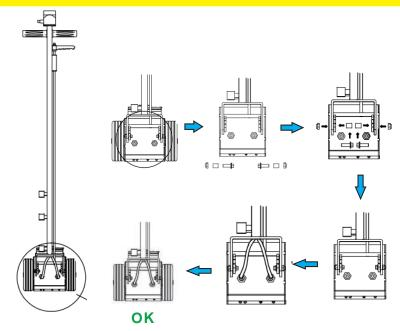


ASSEMBLY

NOTICE: To insure the proper operation of the jack, please make sure that all parts are included in the box in order to assemble the jack. Follow the below diagrams to attach handle onto the jack body and to attach the air hose(s) to the air motor assembly. Failure to follow these directions properly may lead to failure of operation of this product.

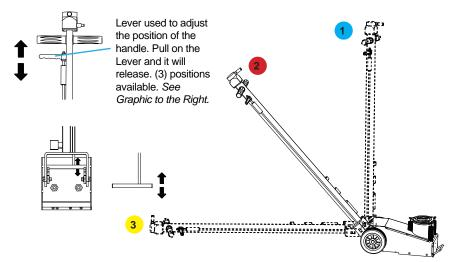


NOTE: To install handle and air hoses onto jack base you MUST remove the wheels from the jack. Follow the Below Diagram to remove wheels.

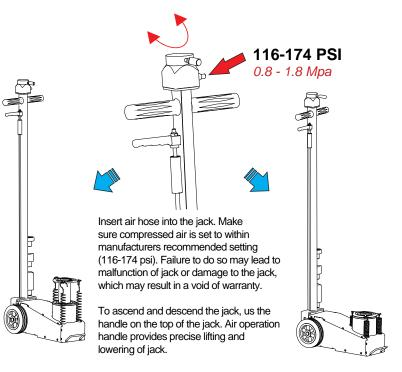




POSITIONING THE HANDLE:

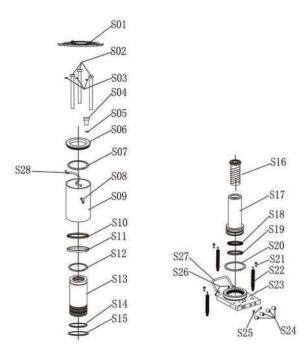


ASCENDING & DESCENDING THE JACK:





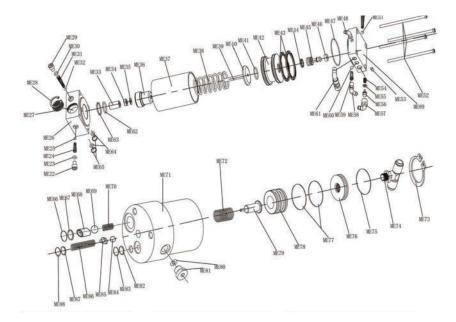
PARTS BREAKDOWN - CYLINDER



NO.	Description				
S01	cap				
S02	screw				
S03	spacer				
S04	screw nut				
S05	o ring				
S06	oil tank cap				
S07	o ring				
S08	tie in				
S09	oil tank				
S10	dustproof ring				
S11	guide ring				
S12	o ring				
S13	outer sleeve				
S14	o ring				
S15	locking ring				
S16	extension screw				
S17	piston				
S18	XTP				
S19	guide ring				

NO.	Description			
S20	O ring			
S21	screw			
S22	spring			
S23	base			
S24	screw nut			
S25	steel ball			
S26	screw nut			
S27	handle			
S28	air hose	1		
-	-	-		
1				
1		- 1		
	1			
1				
Ú.				
0				
		_1		

PARTS BREAKDOWN - AIR MOTOR



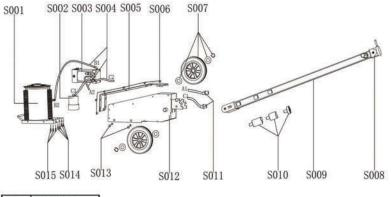
NO.:	Description			
ME22				
	Screw Nut			
ME23	O Ring			
ME24	Spring			
ME25	Steel Ball			
ME26	Check Valve			
ME27	Silencer Piece			
ME28	Clamp			
ME29	Screw Nut			
ME30	O Ring			
ME31	Spring			
ME32	Steel Ball			
ME33	Guilde Bushing			
ME34	Spacer			
ME35	B3			
ME36	Plunger Bushing			
ME37	Air Cylinder			
ME38	Spring			
ME39	Plunger Rod			
ME40	Plunger Cover			
ME41	O Ring			
ME42	Piston			
ME43	PK Sealing			
ME44	OE Sealing			

NO.:	Description			
ME45	Piston			
ME46	Rubber Cap			
ME47	O Ring			
ME48	Tie In			
ME49	Screw Nut			
ME50	Spring			
ME51	Rubber Ball			
ME52	Screw			
ME53	Screw Nut			
ME54	Spring			
ME55	O Ring			
ME56	Piston			
ME57	Tie In			
ME58	Tie In			
ME59	Spring			
ME60	Rubber Ball			
ME61	Tie In			
ME62	O Ring			
ME63	Locking Ring			
ME64	O Ring			
ME65	Locking Ring			
ME66	O Ring			
ME67	Locking Ring			

.....

NO.:	Description			
ME68	Steel Ball Bulkhead			
ME69	Steel Ball			
ME70	Spring			
ME71	Oil Drain Valve			
ME72	Spring			
ME73	Clamp			
ME74	Tie In			
ME75	O ring			
ME76	End Cover			
ME77	O ring			
ME78	Oil Drain Piston			
ME79	Oil Drain Bolt			
ME80	O ring			
ME81	Screw Nut			
ME82	Locking Ring			
ME83	O ring			
ME84	Steel Ball			
ME85	Screw Nut			
ME86	Spring			
ME87	Locking Ring			
ME88	O ring			
ME89	Air Inlet Base			

PARTS BREAKDOWN - FRAME ASSEMBLY & HANDLE



NO.	Description			
S001	oil cylinder assy			
S002	oil drain valve ass			
S003	pump assy			
S004	air hose			
S005	tank cover			
S006	screw			
S007	wheel assy			
S008	switch assy			
S009	handle assy			
S010	extension			
S011	tie in			
S012	tank			
S013	screw			
S014	screw			
S015	screw			



OTHER PRODUCTS AVAILABLE THROUGH ESCO



Wheel Weight Hammers • Valve Stem Pullers • Tire Lube • Wheel Attaching Parts





"Providing Quality Hydraulic Repair and Technical Support for All Your Hydraulic Product Needs"

GUARANTEED 1 Day Turnaround Service. Received by ESCO - Repaired in 24 Hours - Returned to You!

- ESCO will pick up product for repair/warranty at your location.
- ESCO will guarantee Repair/Service for 30 days.
- ESCO has rental tools available
- ESCO repairs IMT, FEC, Stellar, Blackhawk, OTC, Power Team, Ame Int., & Enerpac hydraulic pumps, bead breaker, and cylinders.
- Authorized ESCO Repair & Warranty Centers Located through the US & Canada. For more information contact your ESCO sales representative.
- Technical Support Over the Phone Available by Calling 1-800-352-9852



Prompt, reliable service after the sale is very important to ESCO. ESCO maintains an in-house repair facility in Brooksville, Florida. To insure that our customers have as little down-time as possible, we offer a 1 day turnaround service. Our factory repair service is equipped with all the tools and machinery needed to repair your equipment quickly and affordably. Our trained technicians are the best in the industry. Not only do we service our own products, but we also service our competitors' products.

In addition to ESCO's 30 years of providing quality repair service, ESCO has reached out and partnered with more than 50+ hydraulic repair facilities across the US & Canada, to deliver quality repair and timely return of products. Visit www.esco.net or call 1.800.352.9852 to hear more about the newly added "Authorized ESCO Warranty & Repair Facilities" across the US.

If you have a bead breaker, ram, or hydraulic pump that needs repair, ESCO fixes your product with factory parts and guarantees the repair. In addition to servicing ESCO brand products, we also repair CP, IMT, Elrick, Branick, Goodyear, FEC, Ame Int., and Haltec lines of hydraulic bead breakers, rams, pumps, jacks, and many other hydraulic tire service equipment.



NOTES





