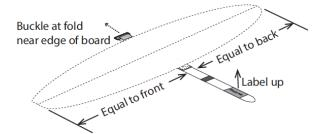
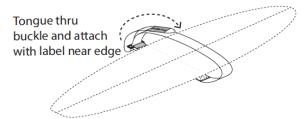
## **Instructions for carrying Surfboard**

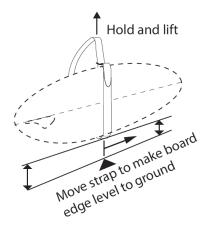
1. Lay McSling on ground with the label facing up.



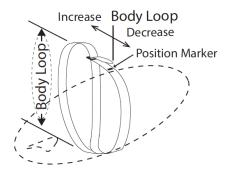
2. Wrap the surfboard




3. Test for balance - move strap to level



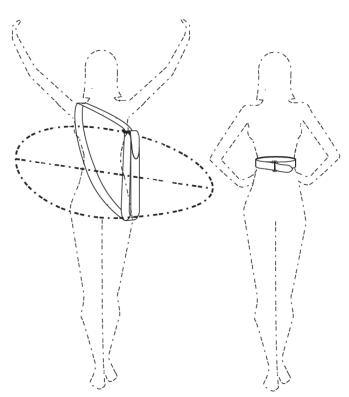
4. Adjust body loop opening; add Marker



5. Arm, shoulder or head into body loop opening



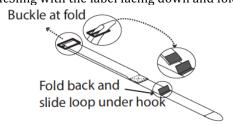
Enjoy carrying your surfboard hands free.



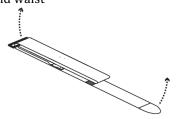
**Note:** McSling is intended for carrying  $\sim$ 25 lbs or less while walking. Consult a physician regarding your ability to carry the weight on your shoulder. Be aware of your surrounding with the board and travel at your own risk.

## **Instructions for wearing Sling**

1. Hold McSling with the label facing down and fold



2. Wrap around waist



3. Secure



**Note:** The ocean can be a turbulent environment. To prevent possible loss of McSling check that the hook and loop are secure throughout your surf session.