EVERYTHING WE'VE ALWAYS BEEN ... AND MORE.

rent for the state of the second


H HIH

ALLER DESCRIPTION OF STATE



14

腰日



A TRADITION OF TRUST.

Phoenix has a rich history dating back over 126 years in the city of Milwaukee. Since 1892, it has thrived in a number of different industries, but the fundamentals of the company have stayed the same. Phoenix has remained a family-owned business operating with integrity and a focus on customer solutions.

Since the 1940s, Phoenix has specialized in lighting fixtures. The company quickly became the authority on innovative, durable designs. Over seven decades later, Phoenix' fixtures are seen all over the world in applications spanning from harsh environments like mine sites and container terminals to common commercial and industrial settings.

As the lighting industry continues to evolve, Phoenix remains at the forefront providing the technology, quality and service that customers have come to expect.



We're everything we've always been ... And more.

Phoenix has been illuminating the world's harshest environments for decades. But did you know that you can get a lot more from us? Without stretching your budget and with no compromise on our unwavering standards, Phoenix manufactures lights for a huge variety of commercial and industrial settings:

impeccably designed architecture - beautiful outdoor spaces - renowned bridges - one of the world's tallest flagpoles - modern office spaces

Our values

Collaboration

We are committed to the industries we serve and evolve with you as priorities shift and technology advances. The conversation is continuous, and we proudly lend our expertise whenever possible.

Craftsmanship

Our unwavering attention to detail ensures results that far exceed your expectations. We design, engineer and manufacture products that last.

Durability by Design[®]

Every light. Every project. Every day. We are committed to durability. Our fixtures have been tested and proven in the most extreme conditions. We employ measures like potted drivers, conformal coating, stranded wires, high quality finishes and marine grade components to ensure that our fixtures thrive in their intended environments and last longer than the other market options.

Progress

Our exceptional engineering team and innovative manufacturing practices are widely recognized and ensure that only superior products reach the market.

Authenticity

We stay true to the roots of Phoenix and respect the vision, ingenuity and hard work that have brought us to where we are today. We are committed to the future of our customers, employees and community.











	EcoMod [®] 2 Series Heavy Duty LED Floodlight Key applications: • facility & perimeter lighting • bridges • parking lots • interior & exterior uplighting • overhead cranes • airport hangers Patents Pending	ModCom [®] 2 Series Hazardous Rated LED Floodlight Key applications: • hazardous locations • high bay lighting • maintenance hangers • waste water plant Patents Pending
Wattage	140W, 280W or 420W	145W, 290W or 435W
Lumens	15,900, 31,800 or 47,700	14,000, 28,000 or 42,000
pairable	\checkmark	\checkmark

Т

Ascend Series

Suspension Mounted LED . High Bay Floodlight

- Key applications:warehouse lightinggymnasiumsarenas

Wattage	140W, 280W or 420W	145W, 290W or 435W	100W, 230W
Lumens	15,900, 31,800 or 47,700	14,000, 28,000 or 42,000	13,000 or 30,000
Repairable	\checkmark	\checkmark	
Optic options	\checkmark	\checkmark	\checkmark
UL1598A Marine	\checkmark	\checkmark	
IP rating	IP66	IP69K	IP65
CE compliant	\checkmark	\checkmark	\checkmark
DLC listed	\checkmark		\checkmark
ABS certified	\checkmark	✓	
Haz Loc rated		\checkmark	
Warranty	5 years	5 years	5 years
Durability tested	DXD	DXD	DXD





LEDLT LED Tube Light Key applications: task lighting catwalk & rail lighting outdoor seating • wash-down areas

railcars

HDL-LED Series Heavy Duty LED

Key applications:

- electrical control rooms
- machine rooms
- waste water & sewer treatment plants
- petroleum overhead bays hazardous locations


US Design Patent No. D720,875

ReadiLED[™] Series* LED Snaplight® & Retrofit Kit

Key applications:

- maintenance rooms
- parking garages
- car washes

Wattage	17W	32W, 62W or 92W	19W or 38W
Lumens	1250	3400, 6600 or 9900	1975 or 3617
Repairable	\checkmark	\checkmark	\checkmark
Optic options		\checkmark	
UL1598A Marine	\checkmark	\checkmark	\checkmark
IP rating	IP66	IP67	IP65
CE compliant		\checkmark	\checkmark
DLC listed			
ABS certified	\checkmark	\checkmark	\checkmark
Haz Loc rated		\checkmark	
Warranty	5 years	5 years	3 years
Durability tested	DXD	DXD	DXD



*Retrofit option available

Warranty

Durability tested



	LFXB LED Series Explosion-proof Linear Key applications: • maintenance/machine rooms • interior lighting • paint booths • chemical plants • waste water plants	CVO LED Area Light Key applications: • pathways, walkways & parks • sorting facilities & distribution centers • conveyor belts • wharfs • parking lots
Wattage	40W, 80W	50W
Lumens	4200 or 8400	up to 6000
Repairable		\checkmark
tic options		\checkmark
8A Marine	\checkmark	\checkmark
IP rating		IP63 (wall mount), IP65 (pole mount)
compliant		\checkmark
DLC listed		
S certified	\checkmark	
z Loc rated	✓	\checkmark
Warranty	3 years	3 years
ility tested		ס א ַם









	Cube-Light Compact LED Area Light Key applications: • stairways • tunnels & access ways • elevator pits & under catwalks • walkways & bridges • deck lighting Australian Design No. 359170 US Patent No. D762,321 S	Metallic LED VP Series* Vaporproof Fixture & Retrofit Kit Key applications: • elevator pits • parking garages • outside cabin on tankers US Design Patent No. D642,327; US8,348,476 B2; D650,518	SLX LED/SLXP LED/ DLX LED docklite [•] Explosion-proof LED Floodlight Key applications: • grain industry • construction sites • distilleries & bottling facilities • pharmaceutical plants • oil & petroleum rigs
Wattage	13W	17W	39W
Lumens	up to 1000	1336	2540
Repairable	\checkmark	\checkmark	\checkmark
Optic options			\checkmark
UL1598A Marine	\checkmark	\checkmark	\checkmark
IP rating	IP66	IP66	
CE compliant	\checkmark		
DLC listed			
ABS certified	\checkmark	\checkmark	
Haz Loc rated		✓ (fixture only)	\checkmark
Warranty	3 years	5 years	3-5 years
Durability tested	םאָם	DXD	DXD

*Retrofit option available

-





E15 & E36

8





	Sturdilite [®] E-DC Series Low-voltage LED Floodlight Key applications: • utility vehicles • railcar maintenance vehicles • crane cab lighting • other mobile equipment • solar powered out buildings	SturdiLED® Super-rough Service LED Floodlight Key applications: • shakeout equipment in foundries • interior & exterior uplighting • underneath catwalks US Design Patent No. D708,776	ARIES 16W LED Floodlight Key applications: • task lighting with magnetic base • wash down areas inside machines • uplighting • portable cleaning • flag lighting
Wattage	15W, 24W, 56W or 90W	37W	16W
Lumens	up to 880, 1800, 4500 or 7100	2900	up to 885
Repairable		\checkmark	\checkmark
Optic options	\checkmark	\checkmark	\checkmark
UL1598A Marine		\checkmark	\checkmark
IP rating	IP69K	IP67	IP67
CE compliant	\checkmark	\checkmark	\checkmark
DLC listed		\checkmark	
ABS certified		\checkmark	\checkmark
Haz Loc rated			
Warranty	3 years	5 years	5 years
Durability tested	DXD	DXD	DXD

ARIES










Phoenix Products Company Inc. 8711 West Port Avenue Milwaukee, WI 53224 USA Phone: +1 414.973.3300 Email: C&I@phoenixproducts.com www.phoenixlighting.com/industrial

DURABLE LIGHTING docklite[®]





A TRADITION OF TRUST.

Phoenix has a rich history of tradition dating back over 126 years in the city of Milwaukee. Since 1892, it has thrived in a number of different industries, but the fundamentals of the company have stayed the same. Phoenix has remained a family-owned business operating with integrity and a focus on customer solutions.

Since the 1940s, Phoenix has specialized in lighting fixtures. The company quickly became the authority on durable lighting designs for the world's harshest environments. Over seven decades later, Phoenix is trusted to provide fixtures for heavy equipment, corrosive conditions, hazardous locations and various other demanding applications.

As the lighting industry continues to evolve, Phoenix remains committed to providing the quality, service and innovation that customers have come to expect.



Our expertise in the material handling industry

dates back to the 1960s when Phoenix invented and manufactured the very first dock light. Since then, Phoenix's docklite[®] options have continued to improve operations all over the world. We prove our "Durability by Design®" approach to lighting in a market that requires exceptional light quality and rugged fixture designs. Because sustainability is on the rise and cost-consciousness is a must, customers take advantage of Phoenix's innovative LED options to increase lifespan, eliminate maintenance costs and significantly reduce power consumption.

Our values

Collaboration

We are committed to the industries we serve and evolve with you as priorities shift and technology advances. The conversation is continuous, and we proudly lend our expertise whenever possible.

Craftsmanship

Our unwavering attention to detail ensures results that far exceed your expectations. We design, engineer and manufacture products that last.

Durability by Design[®]

Every light. Every project. Every day. We are committed to durability. Our fixtures have been tested and proven in the most extreme conditions. We employ measures like potted drivers, conformal coating, stranded wires, high quality finishes and marine grade components to ensure that our fixtures thrive in their intended environments and last longer than the other market options.

Progress

Our exceptional engineering team and innovative manufacturing practices are widely recognized and ensure that only superior products reach the market.

Authenticity

We stay true to the roots of Phoenix and respect the vision, ingenuity and hard work that have brought us to where we are today. We are committed to the future of our customers, employees and community.







DLAW LED *docklite*[°] Wet Location LED Task Light

The DLAW Series is a 16W wet location LED task light that is ideal for outdoor use or in wet indoor environments. It is virtually maintenance free and is 89% more energy efficient than a standard incandescent head using a 150W lamp.

Flex LED *docklite*[°] Flexible Arm LED Dock Light

The FLEX LED docklite[®] provides light comparable to an incandescent dock light with a 150W PAR38 lamp. The fixture offers a sleek design as well as a flexible arm and hinged bracket, allowing it to swing easily out of the way.

DLA LED *docklite*[°] 16W Modular LED Loading Dock Light Head

The DLA 16W LED docklite[®] head delivers an instant-on, bright, uniform light. Powered by 16W, it offers an 89% energy savings over an incandescent head using a 150W lamp.

Wattage	16W	10W	16W
Lumens	789	942	789
Voltage	120	120	120
Repairable	\checkmark	\checkmark	
Optic options	\checkmark		
Arm included	\checkmark	\checkmark	
UL153		\checkmark	\checkmark
UL1598 Wet listed	\checkmark		
CE compliant			\checkmark
Haz Loc rated			
Warranty	3 years	1 year	3 years
Durability tested	D X D	D X D	DXD



2



DLX LED *docklite*° Explosion-proof LED Task Light

The DLX LED Series explosion-proof fixture is ideal for task lighting in hazardous environments including Class I, Division 1 areas. It uses 56% less energy than a 70W metal halide fixture.

Wattage	39
Lumens	up to 2540
Voltage	120-277
Repairable	\checkmark
Optic options	\checkmark
Arm included	\checkmark
UL153	
UL1598 Wet listed	\checkmark
CE compliant	
Haz Loc rated	\checkmark
Warranty	3 years
Durability tested	DXD



docklite[°] Fixtures & Accessories

docklite[®] Modular Arms



Modular *docklite*[°] Incandescent Light Head

The Modular docklite[®] is made of interchangeable components to maximize flexibility and cost effectiveness. These fixtures are designed to illuminate truck, trailer and railcar environments.

Wattage	up to 250W PAR38 or BR40	
Lumens	s lamp dependent	
Voltage	120	
Repairable		
Optic options	\checkmark	
Arm included		
UL153	\checkmark	
UL1598 Wet listed		
CE compliant		
Haz Loc rated		
Warranty	3 years	
Durability tested	DXD	





Wire Lamp Guard The wire lamp guard is recommended

for areas where lamp theft is a problem. It is used as an optional replacement for the standard guard shipped with the unit.

- Theft and lamp damage protection
- Easily installed
- Hinged for relamping
- 7.50 inch (191 mm) diameter
- For use with standard incandescent modular light head

Polycarbonate Guard

The polycarbonate guard protects against lamp damage and is ideal for food processing applications.

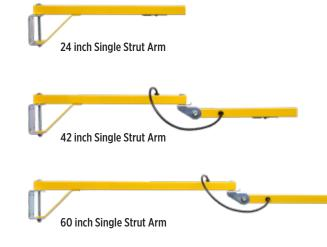
- Lamp damage protection
- Helps contain broken lamp glass
- For use with standard incandescent modular light head with a maximum of 70W

Fan



This quiet, 18 inch diameter fan operates at three speeds providing up to 8250 CFM circulation.


- 18.00 inch (457 mm) diameter
- Use with Double Strut arm only
- Rotates vertically and horizontally
- Draws 2.6 amps on high



Single Strut Arm Modular Dock Light Arm

The Single Strut arm is made from $1\frac{1}{2}$ inch square steel tubes with a $\frac{3}{16}$ inch thick 3 inch by 5 inch steel mounting bracket. A wrist-action joint (except on the 24 inch arm) permits multi-directional movement. An on/off rocker switch controls power to the head.

Available lengths	24 inch, 42 inch, 60 inch	42 inch, 60 inch
Voltage	120	120
Rocker switch	\checkmark	\checkmark
IEC outlet	1	2
Zinc plated joint	\checkmark	\checkmark
Safety yellow	\checkmark	\checkmark
Mounting height	5 feet 10 inches from floor	6 feet 9 inches from floor
Compatibility	docklite [®] head compatible	docklite [®] head and fan compatible
Warranty	3 years	3 years
Durability tested	D X D	DXD



Double Strut Arm Modular Dock Light Arm

The Double Strut arm operates a light head and fan combination. An on/off rocker switch controls power to one of the two receptacles. A $\frac{3}{16}$ inch steel bracket with a 5 inch by 17 inch footprint and three steel braces easily support the extra weight.





Phoenix Products Company Inc. 8711 West Port Avenue Milwaukee, WI 53224 USA Phone: +1 414.973.3300 Email: docklite@phoenixlighting.com www.phoenixlighting.com/docklite