

L400L, L500L & L700L

Losone Select Inline/Cabinet Ventilators

Incredibly reliable. Unbelievably quiet.

Offering the CFM choices you need at the lowest sound levels in the industry.

FEATURES:

Blower:

- Low RPM for quiet operation
- Resilient anti-vibration mounts
- Dynamically-balanced, polymeric, centrifugal blower wheel for quiet, efficient performance
- Permanently lubricated, thermally protected motor
- Plug-in motor rated at 120 VAC
- Designed for continuous operation

Housing:

- Rugged, galvanized steel
- $4\frac{1}{2}$ " x $18\frac{1}{2}$ " duct connectors
- May be installed in ceiling or wall (size permitting)
- 8-position mounting brackets for easy installation and greater adaptability to various mounting requirements
- Automatic backdraft damper located within duct connector
- Factory-shipped in horizontal discharge position
- Removable panel allows easy access to the motor without disturbing ductwork

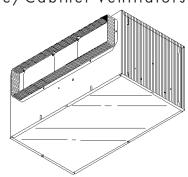
TYPICAL SPECIFICATION:

Ventilator shall have galvanized steel housing. Housing to have adjustable mounting brackets and removable panel to allow access to motor without disturbing ductwork.

Automatic backdraft damper to be located within duct connector. Duct connector, blower assembly and wiring plate shall be adjustable for either horizontal or vertical installation.

Blower unit shall be removable from housing and will have a polymeric, dynamically balanced centrifugal-type blower wheel. Motor to be permanently lubricated and mounted with resilient anti-vibration mounts. RPM not to exceed number listed for each model.

Air delivery shall be no less and sound levels no greater than listed for each model. All air and sound ratings shall be certified by AMCA. Units to be cULus listed.



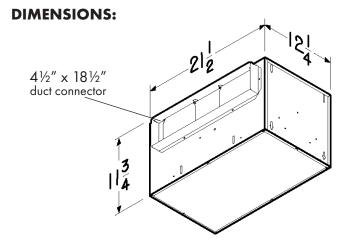


S&P USA Ventilation Systems, LLC., Div. of Soler & Palau Ventilation Group, certifies that the Losone Select Series shown herein are licensed to bear the Select Series shown herein are licensed to bear the AMCA Seal. The ratings shown are based on test and procedures performed in accordance with AMCA Publication 211 and AMCA Publication 311 and comply with the requirement of the AMCA Certified Ratings Program.



WEIGHT:

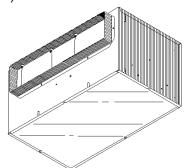
| MODEL NO. | SHIPPING WEIGHT |
|-----------|-----------------|
| L400L | 33.9 lbs. |
| L500L | 33.9 lbs. |
| L700L | 34.0 lbs. |







L400L, L500L & L700L Losone Select Inline/Cabinet Ventilators



PERFORMANCE RATINGS:

AMCA LICENSED PERFORMANCE RATINGS

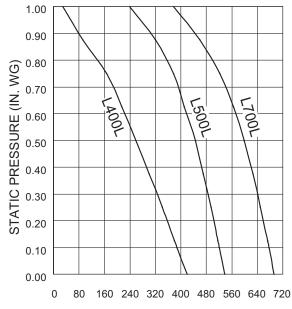
| MODEL NO. | NOMINAL VOLTAGE | CFM/SONES - AT STATIC PRESSURES (Ps - inches of H2O) | | | | | | | | | | NOMINAL | AMPS@ | VA/ATTS | |
|--------------|--------------------|--|------------|------------|-------------|-------------|-------------|------------|-------------|-------------|-------------|------------|-------|---------|-------|
| | | | 0.0" Ps | .10" Ps | .125" Ps | .250" Ps | .375" Ps | .50" Ps | .625" Ps | .750" Ps | .875" Ps | 1.0" Ps | RPM | 60 Hz | WATTS |
| L400L | 120 VAC | CFM St. Thr. | 450 | 415 | 406 | 360 | 313 | 271 | 223 | 167 | 90 | 6 | 775 | 1.4 | 146 |
| | | Sones St. Thr. | 1.4 | 1.6 | 1.6 | 1.9 | 2.2 | 2.6 | 2.9 | 3.4 | 3.6 | 3.9 | | | |
| | | CFM Rt. Ang. | 442 | 415 | 408 | 372 | 336 | 296 | 239 | 193 | 111 | 28 | 875 | 1.4 | 146 |
| | | Sones Rt. Ang. | 1.6 | 1.7 | 1.7 | 2.0 | 2.4 | 2.6 | 3.1 | 3.4 | 3.9 | 4.1 | | | |
| L500L | 120 VAC | CFM St. Thr. | 546 | 526 | 519 | 496 | 472 | 447 | 407 | 364 | 306 | 232 | 890 | 2.2 | 232 |
| | | Sones St. Thr. | 2.4 | 2.4 | 3.4 | 3.7 | 3.9 | 3.8 | 3.9 | 4.0 | 4.3 | 4.3 | | | |
| | | CFM Rt. Ang. | 528 | 516 | 513 | 494 | 470 | 446 | 415 | 389 | 334 | 247 | 990 | 2.2 | 232 |
| | | Sones Rt. Ang. | 2.9 | 3.8 | 3.4 | 3.7 | 3.5 | 3.6 | 3.9 | 4.0 | 4.2 | 4.4 | | | |
| L700L | 120 VAC | CFM St. Thr. | 704 | 686 | 681 | 656 | 631 | 604 | 575 | 533 | 480 | 412 | 1090 | 2.9 | 313 |
| | | Sones St. Thr. | 3.6 | 3.8 | 3.7 | 3.9 | 4.0 | 4.2 | 4.3 | 4.4 | 4.7 | 5.0 | | | |
| | | CFM Rt. Ang. | 680 | 667 | 663 | 644 | 621 | 594 | 557 | 513 | 440 | 342 | 1205 | 2.9 | 313 |
| | | Sones Rt. Ang. | 5.0 | 5.0 | 5.0 | 5.3 | 5.2 | 5.1 | 5.3 | 5.5 | 5.4 | 5.5 | | | |

Performance ratings include the effects of backdraft damper in the airstream. Speed (RPM) shown is nominal. Performance is based on actual speed of test. The sound ratings shown are loudness values in fan sones at 5' (1.5m) in a hemispherical free field calculated per AMCA Std. 301. Values shown are for Installation Type D: Ducted inlet, Ducted outlet. Ratings do not include the effect of duct end correction. Performance ratings include the effects of 18 feet of round inlet duct and, if needed, a rectangular to round duct transition in the airstream. Performance shown is for Installation Type D: Ducted inlet, Ducted outlet.



S&P USA Ventilation Systems, LLC., Div. of Soler & Palau Ventilation Group, certifies that the Losone Select Series shown herein are licensed to bear the AMCA Seal. The ratings shown are based on test and Publication 211 and AMCA Publication 311 and comply with the requirement of the AMCA Certified Ratings Program.





AIR FLOW RATE (CFM)

