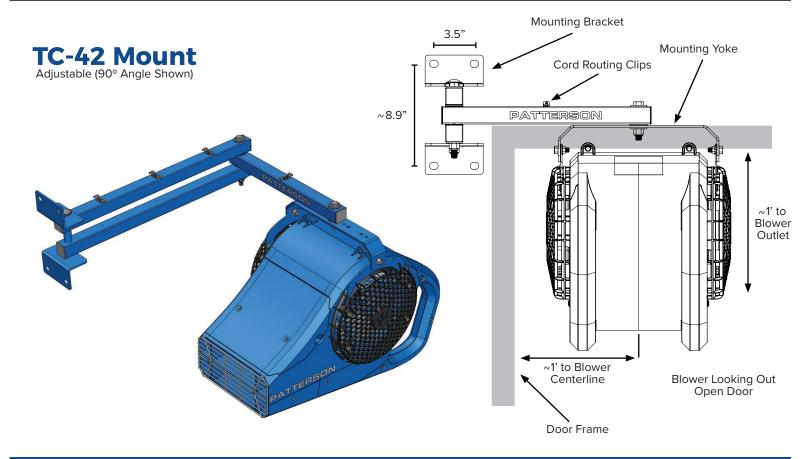
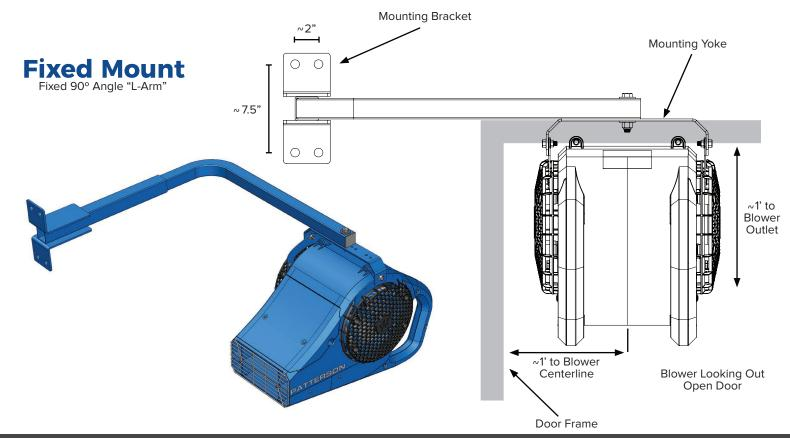


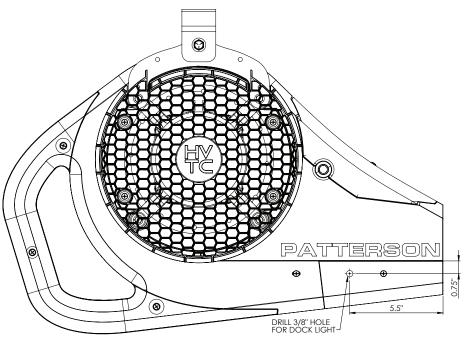
HVTC OPTIMAL MOUNTING + INSTALL INSTRUCTIONS

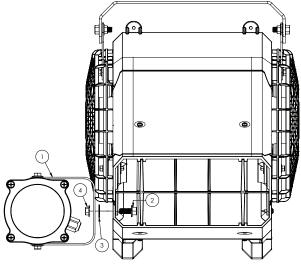


Tip: For best performance, angle blower outlet a few degrees (approx. 5°) toward trailer ceiling and nearest wall.



Dock Light Hole Location





Dock Light Assembly

NO.	PART NUMBER	DESCRIPTION	QTY.
1	-	DOCK LIGHT	1
2	10308	FLANGE HEAD BOLT	1
3	-	SERRATED WASHER	1
4	10147	FLANGE NUT	1

Front Guard Assembly

In accordance with OSHA requirements, guarding is required if unit is mounted less than 7' 6" feet above floor or where workers have access.

