## Model 6KK61 Air-Cooled Portable Air Conditioner Submittal Data

#### **STANDARD FEATURES**

- 61,000 Btu Cooling Capacity
- Spot-Cool / Room-Cool Thermostat Settings
- Internally Insulated with Fiberglass Insulation
- Separate Direct Drive Fan Motors
- R410A Refrigerant
- Digital Control Panel
- Condensate Pump with Overflow Protection
- 230V/1 Phase
- Directional Nozzles (3)
- Heavy Duty Twin Wheel Casters for Portability
- Self-Diagnostic System
- Off-Timer
- Washable Filters
- 20" Hot Air Exhaust Flange

#### SAFETY DEVICES

- Compressor Overload Protection
- Anti-freezing Thermistor
- Drain Pump Failure Protection
- Automatic Restart (Power Interruption)
- Compressor Time Delay Program
- High Pressure Switch

#### **SPECIFICATIONS**

Model Number	6KK61	
Cooling Capacity	61,000 Btu/hr	
Cooling Test Conditions	95°F	
Voltage/Phase/Hz	230/1/60	
Amperage	32	
Fuse Size	40 Amps*	
LCDI Plug Configuratio	NEMA 6-50P	
Power Cord Length	6′	
Refrigerant Type	R410A	
Dimensions	60"H x 29"W x 51.5"D	
Net Weight	661 Lbs	
Shipping Weight	694 Lbs	
Condensate Tank Capacity	Condensate Pump Included	

\*Time delay fuses and circuit breakers are recommended





#### ADDITIONAL SPECIFICATIONS

Ambient Temperature Range	64 - 113°F
Setting Temperature (Room Cool)	64 - 86°F
Setting Temperature (Spot Cool)	32 - 86°F
Application Area Ft <sup>2</sup> (Room Cool Mode)	1700
Refrigerant Type / Ounces	R410A / 112
Design Pressure High/Low	465 / 250 PSIG
Indoor Air Flow High/Low	1700 CFM
Hot Air Duct Diameter	20"
Maximum Exhaust Duct Length	100'
Condenser Air Flow	3600 CFM
FLA	32 Amps
Max Duct Length: Cold Air Supply	60 ft
Max Duct Length: Hot Air Discharge	60 ft
Duct Connection Hot Air Discharge	20 in
Drain Type	Auto pump
Sound level (dBa)	75



#### 260 North Elm St.

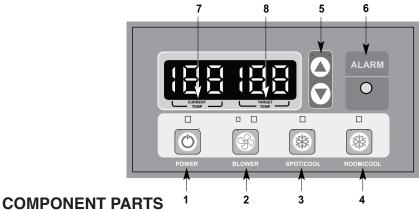
Westfield, MA 0108 **Phone:** 413-564-5520 **Fax:** 413-564-5815 www.Koldwave.com

Location:			
Customer:			
Engineer:_			
Submitted	By:		
For:	□ Reference	□Approval	□Construction
	ation: umber:		

Project:\_\_\_\_\_ Date:\_\_\_\_\_



#### **CONTROL PANEL**



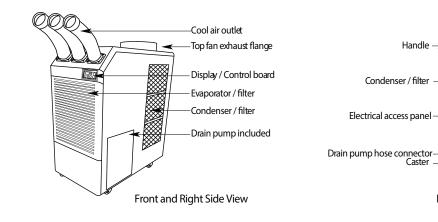
Control Panel Key Buttons:

- 1. Power
- 2. Blower
- 3. Spot/Cool
- 4. Room/Cool
- 5. Set Temperature
- 6. Alarm

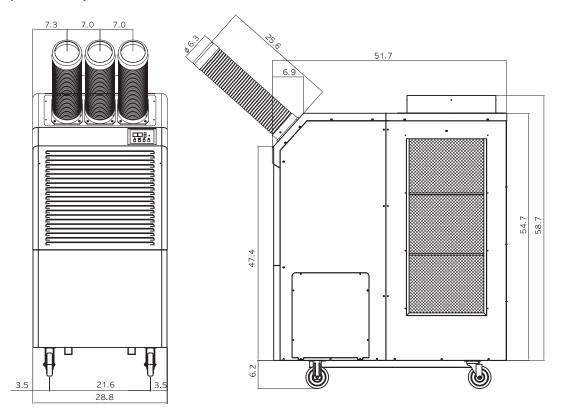
0

Back and Left Side View

- 7. Current Temperature
- 8. Target Temperature



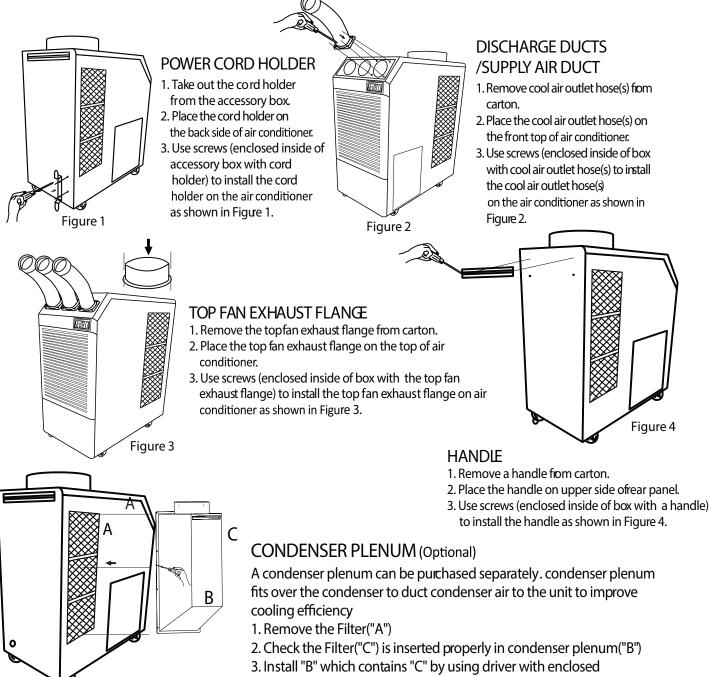
#### **DIMENSIONS (In Inches)**





### ASSEMBLY

Figure 5



bolts(6EA) as Figure 5.



# **Accessory Parts**

Part Name	Part Number
Condenser plenum/return air adapter	SA076-4017
Remote controller (26 ft with line)	SA076-4006
16 FT Temperature sensor	SA076-4007
Long cool air duct assembly (D6", L40")	SA076-4019
Condenser return/discharge kit	SA076-3655
Replacement washable filter, evaporator	KWPCFLT-04E
Replacement washable filter, condenser	KWPCFLT-04C