#### STANDARD FEATURES

- 29,000 Btu Cooling Capacity
- Spot-Cool / Room-Cool Thermostat Settings
- Internally Insulated with Fiberglass Insulation
- Thermostatic Control with Multi-Speed Fan
- Double Shaft Motor for Two Fans
- R410A Refrigerant
- · Optional Easy Install Condensate Pump Kit With Overflow P otection
- 230V/1 Phase
- Directional Nozzles (3)
- · Heavy Duty Twin Wheel Casters for Portability
- Self-Diagnostic System
- Off-Time
- Washable Filters

#### OPTIONAL ACCESSORIES

- Condenser Discharge Kits
- Condenser Return Kits
- Condenser Return Air Adapters
- Condensate Pump Kits

#### SPECIFICATIONS

Model Number	5KK30		
Cooling Capacity	29,000 BTU/hr		
Cooling Test Conditions	95°F		
Voltage/Phase/Hz	230/1/60		
Amperage	16		
Fuse Size	20 Amps*		
LCDI Plug Configuratio	NEMA 6-20P		
Power Cord Length	10′		
Refrigerant Type	R410A		
Dimensions	47.3"H x 22"W x 29.4"D		
Net Weight	216 Lbs		
Shipping Weight	238 Lbs		
Condensate Tank Capacity	3.17 Gal		

\*Time delay fuses and circuit breakers are recommended

### SAFETY DEVICES

- Compressor Overload Protection
- Anti-freezing Thermistor
- Full Drain Tank Switch
- Automatic Restart (Power Interruption)

Project:

- Compressor Time Delay Program
- High Pressure Switch

#### ADDITIONAL SPECIFICATIONS

Intertek

Ambient Temperature Range	64 - 113°F
Setting Temperature (Room Cool)	64 - 86°F
Setting Temperature (Spot Cool)	32 - 86°F
Application Area Ft <sup>2</sup> (Room Cool Mode)	743
Refrigerant Type / Ounces	R410A / 44.5
Design Pressure High/Low	450 / 280 PSIG
Indoor Air Flow High/Low	741 / 635 CFM
Hot Air Duct Diameter	16"
Maximum Exhaust Duct Length	60'
Condenser Air Flow	1560 CFM
FLA	14.8 Amps
Max Duct Length: Cold Air Supply	45 ft
Max Duct Length: Hot Air Discharge	60 ft
Duct Connection Condenser Return Kit	12 in
Drain Type	Bucket (4 gal.)
Sound level (dBa)	63



#### 260 North Elm St.

Westfield, MA 0108 **Phone:** 413-564-5520 **Fax:** 413-564-5530 www.Koldwave.com

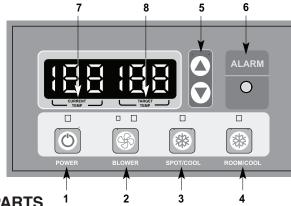
Location:_			
Customer:			
Engineer: _			
Submitted	By:		
For:	□ Reference	□Approval	□Construction
0	ation: umber:		

\_\_\_\_\_ Date:\_\_\_\_\_

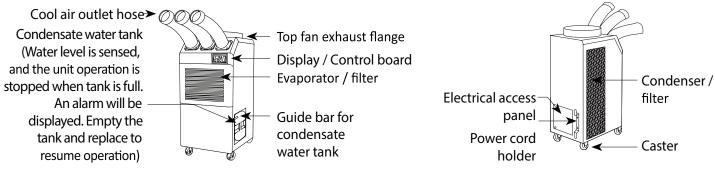




## **CONTROL PANEL**



#### **COMPONENT PARTS**



Front and Right Side View



Control Panel Key Buttons:

1. Power

2. Blower

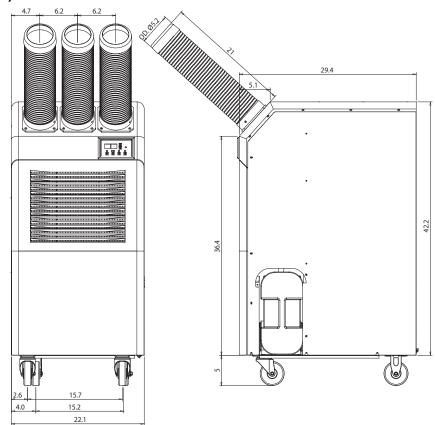
6. Alarm

Spot/Cool
Room/Cool

5. Set Temperature

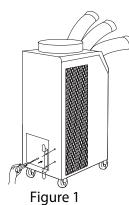
Current Temperature
Target Temperature

#### **DIMENSIONS (In Inches)**





# ASSEMBLY



# Power Cord Holder

- 1. Take out the cord holder from the accessory box.
- 2. Place the cord holder on the back side of air conditioner.
- Use screws (enclosed inside of accessory box with cord holder) to install the cord holder on the air conditioner as shown in Figure 1.

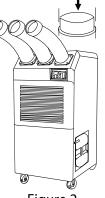


Figure 2

# Top Fan Exhaust Flange

- 1. Remove the top fan exhaust flange from carton.
- 2. Place the top fan exhaust flange on the top of air conditioner.
- 3. Use screws (enclosed inside of box with the top fan exhaust flange) to install the top fan exhaust flange on air conditioner as shown in Figure 2.

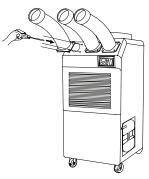


Figure 3

# Discharge Ducts /Supply Air Duct

- 1. Remove cool air outlet hose(s) from carton.
- 2. Place the cool air outlet hose(s) on the front top of air conditioner.
- 3. Use screws (enclosed inside of box with cool air outlet hose(s) to install the cool air outlet hose(s) on the air conditioner as shown in Figure 3.

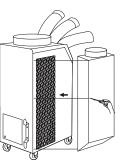


Figure 4

# Condenser Plenum (Optional)

Condenser Plenum can be pur chased separately. Condenser Plenum fits over the condenser to duct condenser air to the unit to improve cooling efficiency.

- 1. Remove Condenser Plenum from carton.
- 2. Place Condenser Plenum on the side of air conditioner.
- 3. Use screws (enclosed inside of box with Condenser Plenum) to install the Condenser Plenum on the air conditioner as shown in Figure 4.



## **Accessory Parts**

Part Name	Part Number
Condensate pump kit (220V)	SA057-0073
Condenser plenum/return air adapter for 5KK30	SA076-4002
Remote Controller (26 ft with line)	SA076-4006
16 FT Temperature Sensor	SA076-4007
Cool air duct connecting flange (D5", L3"	SA076-4008
Long cool air duct assembly (D5", L40")	SA076-4009
Condenser Discharge Kit	SA076-3645
Condenser return/discharge kit	SA076-3635
Replacement washable filte , evaporator	KWPCFLT-02E
Replacement washable filte , condenser	KWPCFLT-03C