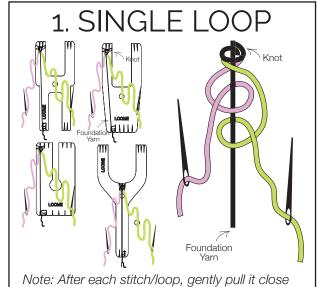
BRACEL

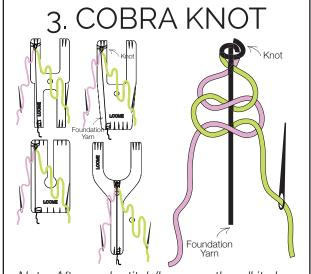




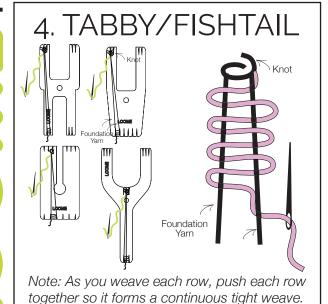
Note: After each stitch/loop, gently pull it close before starting another stitch/loop.

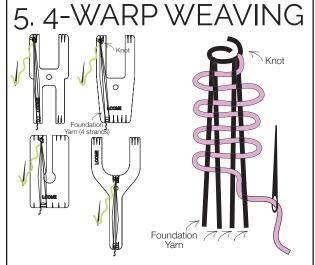
2. 4P/DOUBLE LOOP Foundation Yarn Foundation Yarn





Note: After each stitch/loop, gently pull it close beforestarting another stitch/loop.





Note: As you weave each row, push each row together so it forms a continuous tight weave.

For videos, go to YouTube.com/TheLoome or @TheLoome IGTV.

