

INTRODUCING THE

SEATINGS SOFT FURNISHINGS RANGE

SPECIALISED | STYLISH | STREAMLINED

PERFECT FOR ANY SEAT OF LEARNING.

We spend a lot of time sitting. In fact, it's estimated the average student or office worker spends around six to eight hours a day seated. So it's important that chairs, stools, sofas and soft furnishings are not only comfortable, but also able to withstand the rigours of daily classroom or commercial use.

At Office Line, we've created a new Seating and Soft Furnishings Range which covers everything from basic and practical stackable chairs through to the latest in leather office chairs and designer soft furnishings.

Every item in the range has been chosen for its good looks, ergonomic design and hard-wearing construction. And every item's backed up with a solid warranty.

So whether you need seating for a classroom, office, auditorium or commercial space, we're bound to have something that will sit perfectly.

Office Line. Top of the class in educational furniture.

Office Line is an Australian-based company who have been supplying kindergartens, schools and colleges with quality furniture and fittings since 1988.

We can provide everything from a few chairs and desks to a complete classroom, library or office fit out.

Our expertise lies in understanding the specialist needs of the education sector.

Our wide selection of high quality products means that we can always find the most suitable solution at the most competitive price.

Office Line Freecall 1800 333 116 Email info@officeline.com.au www.officeline.com.au

INDEX	PAGE
Student Chairs	4 – 11
Stools	12 - 17
Auditorium	18 - 23
General Use	24 - 31
Task Collections	32 - 41
Soft Furnishings	42 - 67



STUDENT CHAIRS.

Since we began business in 1988, we have supplied thousands of chairs to hundreds of schools.

We choose our student chairs for practicality and durability so you can be sure they will stand the test of time. And every chair comes with a generous warranty to back this up.

Choose from a huge palette of colours including primaries, neutrals and bright, vibrant modern hues.

Office Line is the Australian agent for leading UK furniture brand Spaceforme, whose great-looking products are built to comply with all educational codes and standards.

SPACEFORME - STUDENT CHAIRS - EN CLASSIC COLLECTION

REQUEST A QUOTE.

The EN Classic is the perfect chair for the modern seating environment, manufactured to a high specification to meet the needs of a high use chair. The EN Classic is designed with a robust yet flexible shell and a welded steel frame. Exceptional ergonomic shell support is provided to the lower back, flexing naturally with the user's movement. EN Classic can easily fit with a 600 wide Eduflex[™] table.

Our Office Line COLOUR RANGE brochure has all the detailed specifications on this









SPECIFICATIONS

TABLE HEIGHT	460 table	525 table	580 table	635 table	695 table	720–750 table
SEAT HEIGHT	260	310	350	380	430	460
SEAT DEPTH	275	275	325	325	415	415
OVERALL DEPTH	463	463	513	513	563	563
OVERALL WIDTH	350	350	400	400	460	460
TYPICAL USER HEIGHT	930-1150	1080-1210	1190-1420	1330-1590	1466-1765	1590-1880
TYPICAL USER AGE	Under 4	4 - 6	6 - 8	8 - 11	11 - 14	14+

SHELL COLOURS - STANDARD



SHELL COLOURS - EXTENDED

FRAME COLOUR



Pure Oatmeal White



Orchard

Lilac



Brown

STYLE OPTIONS



EN CLASSIC Stacks 6 high.



EN SKID Stacks 5 high. Only available 460h.



EN LINKING Stacks 6 high Only available 460h



EN STOOL Stacks 5 high. Available in heights 560, 610 and 660 to

suit bench heights of 800, 850 and 900

respectively.



EN GAS LIFT **SWIVEL**





EN GAS LIFT **DRAFTING**



EN FLOOR CHAIR



UPHOLSTERED SEAT PAD Available in matching colours to shells.


SPACEFORME - STUDENT CHAIR - EN ONE


REQUEST A QUOTE.

Like the EN Classic the EN One is the perfect chair for the modern seating environment, manufactured to a high specification to meet the needs of a high use chair. Ergonomic shell support is provided to the lower back, flexing naturally with the user's movement. An extremely versatile chair with exceptional stacking capability up to 21 chairs within a 2 metre height.

Our Office Line COLOUR RANGE brochure has all the detailed specifications on this great product.







Linking device

FEATURES

- Refer the COLOUR RANGE brochure for full details of these comprehensive collections
- Remember the EN collections are also perfect for lunch rooms and undercover exterior use
- › Simple linking device available
- Stacking ability satisfies compact storage arrangements.





SPECIFICATIONS

TABLE HEIGHT	460 table	525 table	580 table	635 table	695 table	720–750 table
SEAT HEIGHT	260	310	350	380	430	460
SEAT DEPTH	275	275	325	325	415	415
OVERALL DEPTH	463	463	513	513	563	563
OVERALL WIDTH	400	400	460	460	500	500
TYPICAL USER HEIGHT	930–1150	1080–1210	1190–1420	1330–1590	1460–1765	1590–1880
TYPICAL USER AGE	Under 4	4–6	6–8	8–11	11–14	14–Adult

SHELL COLOURS - STANDARD (CUSTOM COLOURS AVAILABLE)



EN FLOOR CHAIR

REQUEST A QUOTE.

Sitting on the floor has never been so comfortable. The EN Floor Chair offers support from the ground up to promote good posture and keep students comfortable and engaged from a stable sitting position.

It provides all the benefits of our EN Classic chair without the legs! Teachers have commented that it actually encouraged them to sit on the floor during carpet activities, providing better interaction with the children on their level.

The EN Floor Chair is perfect for carpet time in educational spaces, outdoor activities and general use. Its a multipurpose chair that provides a better comfortable sitting position. Raising the seat off the ground prevents fingers getting caught when moving in the chair. The uses for the floor chair are endless.

Children with learning difficulties such as autism, need to feel that they have contact with an item. Feedback from teachers in the educational industry have confirmed to us that it has enabled them to improve concentration and security for the children.



FEATURES

- > Ergonomically designed chair
- Lightweight
- Gas injected ribbed shell provides added strength with tamper proof fixings attaching it to the frame
- Curved seat back profile creates the ideal back support and posture
- Comfort hold formed into back
- Stackable
- › Mobile carrier unit available
- Fully compliant to European Seating Standard – EN1729 Parts 1 and 2






SPECIFICATIONS

SEAT HEIGHT	15mm
OVERALL HEIGHT	450mm
SEAT DEPTH	563mm
SEAT WIDTH	405mm
OVERALL WIDTH	440mm

SHELL COLOURS - STANDARD









Mobile carrier unit also available. Request a quotation.





STUDENT CHAIRS - ADDITIONAL SELECTIONS

REQUEST A QUOTE.

EXPRESS POLY CHAIR





FEATURES

- , Moulded polypropylene
- Stackable
- Wide contoured seat

OPTIONS

- , Colour Slate
- Linking attachment for auditorium setup



420w x 400d x 455h



QUANTUM CHAIR



FEATURES

- Adaptive tilting mesh back
- Folding tablet table
- 4x castors for mobility
- Flip up seat
- Stacking/nesting
- 140kg Weight Capacity
- , Black or White Frame
- With or without arms
- Optional folding A3 Tablet

with cup & device holder and arms

- 4x Mesh Colours, Black Standard
- > Custom Seat upholstery available

DIMENSIONS

- Chair 595w (with arms) x 540d x 460h seat with 840h back
- > Table suits A3 Size





ASTI CHAIR



FEATURES

- › Polypropylene Shell
- Seat Pad or Fully Upholstered Option available
- Stackable
- Versatile with many base styles Available

OPTIONS

- 17x Shell Colours Available
- Black or Chrome Base
- Base Options: 4 Leg, Timber Leg, Sled Base, Gas Lift Swivel, Drafting Height Swivel, 4 Leg Stool, Sled Stool.
- * Stools available in 2x heights: 640mm seat height & 760mm seat height









OFFICE LINE - STOOL COLLECTION

Sometimes, a simple seating solution is all you need. That's when a stylish, space-saving stool can be ideal. Our stools come in a range of shapes and sizes making it easy to choose the one that's right for your school or office needs.

Pair your stools with other selections from the DESK and TABLE RANGE or the COLOUR RANGE for your total office requirements.

Office Line have samples of most products available for you to view and trial prior to purchase.

STOOL COLLECTION

REQUEST A QUOTE.

AXIS STOOL

The Axis is a dynamic seating option that features a convex base which allows the user to move freely in a manner that is natural to our behaviour. This relieves stress of an otherwise static loading of our musculoskeletal system. Performs as a 'sit n stand' stool with 'sit n stand' desks.



FEATURES

- > Polypropylene construction
- Healthy seating positions
- Encourages movement
- , Gas lift.

FINISHES

- Body Black polypropylene
- > Seat pad in Black or Blue

DIMENSIONS

- > Seat & base 300mm diameter.
- Gas Lift Height Adjustment: 595–840 mm



ADJUSTA STOOL

With a rotating convex base Adjusta forms one leg of a stable tripod, your own legs provide the other two parts. That means you are constantly flexing, adjusting and moving; the ideal way to stay focused and concentrate. But the coolest thing around Adjusta is that it is gas height adjustable which means it suits a broad range of ages.

FEATURES

- Lightweight
- Polypropylene construction
- Underseat grip handles
- Child to adult seat height positions on pneumatic cylinder.

FINISHES

- Yellow, Blue, Red, White with Green Seat
- Or customise with any fabric

DIMENSIONS

- , 305mm diameter top
- Gas Lift Height Adjustment: 400–500mm range.





MOOVE STOOL

The durable polypropylene Moove stool is perfect for just perching or sitting comfortably upright for longer periods. Its streamlined design and bright colours bring energy to any room. The Moove performs the same as an Adjusta except with fixed optional heights.



FEATURES

- > Polypropylene construction
- Lightweight.

FINISHES

 Available in Red, Yellow, Green, Blue with Mid Grey seat insert.

- , 300 diameter
- Seat height: 330h, 380, 420h options.



STOOL COLLECTION

REQUEST A QUOTE.

INDI GAS LIFT UPHOLSTERED STOOL

A versatile mobile stool of classic design. Very comfortable to use and suitable for both students and teachers.



FEATURES

- Upholstered. (refer our BLACK + WHITE RANGE for the PU version)
- With or without foot-ring
- , Height adjustable
- , 5 castor base

FINISHES

> Refer to FABRICS & FINISHES Range

DIMENSIONS

 Seat diameter 400mm, with 420 – 560h range for small version and 570 – 830h for drafting version with foot-ring.



COB STOOL

Ready to be overturned, the Cob Stool can be used up or down, reinventing its design for endless possibilities. Its form stands out almost undefined as for their usage, therefore completely free to suggest different purposes.

FEATURES

- Lightweight and sturdy
- 85% Polypropylene | 15%
 Fiberglass Shell construction
- UV Resistant
- 135kg Weight Capacity
- > Suitable for Indoor & Outdoor Use

DIMENSIONS & FINISHES

- 300mm Diameter x 440h
- Available in Black or White with Matching or Contrast Mustard Band







Black/Mustard



EDUFLEX STOOL

A strong, traditional stool ideal for science labs, art classrooms and workshops. The basic frame design provides great strength and stability, and its 4-sided footrest gives excellent leg support.



Plastic seat

Seat Colours

FEATURES

- > Two seat options
- Footrest on all sides
- Nylon feet on legs hold position for additional stability.

FINISHES

- › Frame Grey
- 6x Standard Seat Colours Available
- Extended Colours available (minimum order quantities apply)
- Upholstery in any fabric
- → Feet Black

- Plastic seat 520, 590, 650 or 720h
- Upholstered seat add approx 40mm



STOOL COLLECTION

REQUEST A QUOTE.

FORM STOOL

The Form Cantilever Stool is ideal for science laboratories and arts and craft classrooms. Seriously robust with innovative stacking for compliance with health and safety when cleaning the classroom floor.



FEATURES

- > Scuff resistant and anti-tilt feet buffers
- Contoured wood veneer seat and back
- > Stacks 3 high
- 125kg weight limit
- Fully welded frame

FINISHES

> Beech seat, Grey frame

DIMENSIONS

440w x 430d x 610h.



EN STOOL

The Spaceforme EN Classic range is one of our most popular stool for schools. The Spaceforme EN Classic range includes a 4 leg stool option that stacks 5 high.

FEATURES

Refer to page 6

DIMENSIONS

 Seat heights 560h, 610h, and 660h to suit bench heights of 800h, 850h and 900h respectively.









EN DRAFTING STOOL

The Spaceforme EN Classic range includes a drafting stool option with a foot ring.



FEATURES

- Refer page 6
- , Seat Pad available

DIMENSIONS

 Seat height range 550 – 805h to suit bench heights from 800 – 1055h.





STOOL COLLECTION - OKIDOKI

REQUEST A QUOTE.

Sophisticated and yet friendly, the Okidoki is a new, relaxed style of stool. With its wide range of colour and finish selections, the only decision is whether to complement or contrast. Pair the stool with the OKIDOKI table for a perfect match.



OKIDOKI STOOL 750h with Back



OKIDOKI TABLE

Matching table available in a wide variety of sizes and finishes.



FEATURES

- Solid timber with powder coat subframe detail
- , Contoured timber seat
- , Rounded smooth edges
- > Extensive selection of colour combinations
- Matching Chair, Bench and Table Range
- GECA Certified
- Made in Australia

DIMENSIONS

- , 350mm diameter
- 450h, 650h or 750h

FINISHES

- > Seat Ash (standard) or Walnut >
- Seasonal Powder coat colours: refer to page 26. Blanc (white) standard.







AUDITORIUM SEATING.

At Office Line, we've supplied and installed seating in many auditoriums, lecture theatres, conference rooms and theatres. Our comprehensive collection of beam, linked and stand-alone seats offers stylish and practical solutions for all spaces and budgets.

Auditorium seating doesn't have to be boring. Many of our products come in a range of colours including neutrals, primaries, and other vibrant options.

GENERAL USE COLLECTION - INNOVA EURO CHAIR

REQUEST A QUOTE.

The Euro is a custom moulded one piece chair that does the lot. Including Euro's simple and unique built-in linking system that comes at no extra cost! It's a true ALL-IN-ONE chair.



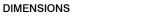
White frame with orange seat pad



EURO Black frame with orange seat pad



Black frame with navy seat pad



> 455w x 410d x 445h seat with 855h back

FINISHES

- Moulded polypropylene
- > Shell White or Black
- > Seat pad large selection
- Optional upholstered seat pad







FEATURES

- , Two piece manufacture
- Mixed colour combination
- · High comfort rating
- Maintenance free
- Back apertures perform as handles
- > Stackable to 14 high.

GENERAL USE COLLECTION – LUMIA CHAIR

REQUEST A QUOTE.

A brilliant multipurpose stackable chair – Lumia is available in a wide range of bold and bright colours. A versatile chair that's not only strong, but also lightweight. The Lumia is available with optional upholstered seat pad to co-ordinate with any colour scheme, in addition to providing extra comfort!





FEATURES

- Stackable (12x on floor or 30x on trolley)
- Seat Pad Available
- › Easy to clean hygienic
- Strong Sled Base
- Linking Option Available
- , ECO Rated
- 140kg Weight Capacity

DIMENSIONS

- > 520w x 570d x 788h overall
- Seat 457w x 432d x 438h
- › Chair Weight: 5kg

USES

 Auditoriums, Waiting Areas, Office and Reception Spaces, Classrooms, Libraries, Study Areas or Collaborative Learning Environments

FINISHES

- Shell Mint, Melon Orange, Sunny Yellow, Luscious Red, Navy, White or Black
- Frame-Black
- Seat Pad many fabric options available





AUDITORIUM COLLECTION - RETRO BEAM

REQUEST A QUOTE.

The Retro Chair Family even extends into beam seating, with almost endless options!
Retro Seating answers the call for multi-use applications offering a comprehensive
and configurable suite of chairs with a consistent design theme. Available with a super
comfortable polypropylene shell or alternatively upholstered in your choice of fabric or leather.



RETRO BEAM3 Seat-Fully Upholstered



RETRO BEAMOptional Table placed in any position



RETRO BEAMEnd Arms with Seat Pad Option

FEATURES

- Strong Splayed Nylon Legs
- > Optional Table can be placed in any position
- Optional Arms available on ends or between each seat
- PP Shell with Seat Pad or Fully Upholstered Option Available
- , AFRDI Certified to Level 6
- 140kg Weight Capacity per seat
- > See Page 28 for matching chair

FINISHES

- Black, Bone, Moss Green, Blood Orange or Sky Blue Shell
- Upholstered option in any fabric
- Frame Black

- > 2 seat 1105w x 530d x 815h
- 3 seat 1630w x 530d x 815h
- 4 seat 2155w x 530d x 815h
- > 5 seat 2680w x 530d x 815h
- , (525mm per seat space)





AUDITORIUM & EVENT COLLECTION

REQUEST A QUOTE.

DIAMOND BEAM SEATING



FEATURES

- Black beam and feet
- · Chrome legs
- Table tops white, black or beech in round or square.
- Upholstery refer FABRICS and FINISHES Range.

DIMENSIONS

> 520 w x 660d x 830h/seat.

OPTIONS

- Seats with arms
- Arms at end of seat run only
- Tables located as an alternative to last seat on runs
- > 2, 3, 4 or 5 seat options





LINKA CHAIR



FEATURES

- When chairs are joined a continuous bench–style seat is created.
- › Legs charcoal Powder Coat
- Upholstery Refer to FABRICS
 & FINISHES Range

DIMENSIONS

 Single: 510w x 610d x 880h, seat 450h.





EN CLASSIC LINKING CHAIR EN ONE LINKING CHAIR



FEATURES

- EN Classic has silver/grey legs with linking clip
- Stacks 6 high unlinked
- > On 460h EN Classic Size only
- Lightweight
- > Colours Refer to Page 6

DIMENSIONS

› Refer page 6





EN ONE LINKING CHAIR



FEATURES

- Linking Clip available in 4x Colours: Back, Night Grey, Royal Blue and Sky Blue
- Suits 430h or 460h EN One Chairs only
- EN One Stacks 21 high with linking clip
- Colours Refer to website.

DIMENSIONS

› Refer page 7





EXPRESS POLY LINKING CHAIR



FEATURES

- Polypropylene construction with wide contour seat
- In slate
- Stackable.

DIMENSIONS

› Refer page 11







OFFICE LINE - GENERAL USE CHAIRS

At Office Line you will find chairs that can be used for a multitude of purposes including:

- Offices
- Dining / Staffrooms
- Receptions
- Waiting areas
- Meeting rooms
- Hospitality
- Collaborative spaces and more..

Sharing all the same stylish qualities as well as functional and hard wearing, all chairs are available in a selection of contemporary colours.

GENERAL USE COLLECTION - OKIDOKI CHAIR

REQUEST A QUOTE.

Okidoki chairs mix education and business with pleasure by brightening up the space. In any environment, its cheeky personality is always on display. Cast off the formalities and relax – Okidoki is here to lighten the mood.





SEASONAL POWDER COAT COLOURS



FEATURES

- Plywood seat and back rest with exposed plywood edge
- , 4 leg or sled options
- Upholstery seat and back option available
- GECA Certified
- , Made in Australia

DIMENSIONS

430w x 395d x 436h

USES

 From education or office to home and everything in between.

FINISHES

- › Ash or Walnut Timber
- Leg Cap Detail in Seasonal Powder Coat Colours





GENERAL USE COLLECTION - MUSE CHAIR

REQUEST A QUOTE.

With superb comfort the Muse Collection is the perfect chair for a multitude of different spaces. With the option of several different bases you can tailor Muse to suit almost any application and continue throughout your spaces.





MUSE CHAIR Sled Base



MUSE CHAIR Timber 4 Leg-Black



MUSE CHAIR 4 Star Swivel



MUSE CHAIR 5 Star Gas Lift Swivel



MUSE CHAIR Timber Swivel

FEATURES

- Wrap around upholstered shell
- > 5x Base Options Available
- Flowing back to armrest
- > Strong steel inner structure
- Arms designed to fit under tables
- 140kg Weight Capacity
- Made in Australia

USES

 All reception/waiting areas, library and breakout spaces, staff rooms, casual meeting areas or collaborative spaces

- 620w x 620d x 885h Overall
- Seat 455w x 450d



GENERAL USE COLLECTION

REQUEST A QUOTE.

INNOVA ELITE CHAIR

With its high quality build and thin straight frame, the Elite is a commercial grade, stackable chair with true multipurpose use



FEATURES

- High grade steel tubing
- Robotic precise engineering
- Moulded foam seat and back
- Internally reinforced back
- Maximum comfort rating
- > Stackable to 10 high.

DIMENSIONS

> 460w x 470d x 465h Seat, 845h Overall

FINISHES

- Legs Brushed stainless steel finish
- Nylon feet
- Various fabrics available



INNOVA REGIS CHAIR

The Regis can be customised with a range of back styles that can provide variety and interest to your venue. Ask our friendly team for further information on the best combinations on back styling or fabric selections

FEATURES

- High grade steel tubing
- Moulded foam seat and back
- , Bull-nose seat for comfort and leg relief
- , Maximum comfort rating
- Anti-sway bars to assist stacking
- Protective stack buttons
- Stackable to 10 high.

DIMENSIONS

> 455w x 555d x 455h Seat, 880h Overall

FINISHES

- Frame Brushed stainless steel finish.
- › Nylon feet
- Various fabrics available.





RETRO CHAIR

The Retro Family of chairs is perfect for a variety of different settings with many base options and shell styles available. Its modern design is suitable for any contemporary interior



BLACK SLED BASE Seat Pad



CHROME SLED BASE Polypropylene Shell

FEATURES

- Many base options available: Sled Base, 4 Leg, Timber 4 Leg, Timber Swivel Base, 4 Star Swivel Base (fixed height), 5 Star Swivel Base (height adjustable), Drafting Swivel Stool, Sled Stool (2 heights available) or Beam Seating (see Page 22)
- Seat Pad or Fully Upholstered option available
- Shell Colours: Moss Green, Blood Orange, Sky Blue, Black, White
- AFRDI Certified
- 140kg Rated
- Stackable (Sled Base and 4 Leg)

DIMENSIONS

Seat 465w x 400d





GENERAL USE COLLECTION - MABEL CHAIR FAMILY

REQUEST A QUOTE.

The modern design and diverse options of the Mabel will suit a variety of interior spaces. With its compact dimensions and ability to stack, it is ideal for high density applications such as conference, training and educational purposes.



FEATURES

- > Polypropylene shell with various leg options
- Available with Seat Pad
- Fully upholstered version available, optional straight stitching detail
- Bases available in Black, White or Chrome Finish or Timber (beech)
- , Controlled flex back

DIMENSIONS

- Chair 440w x 430d x 450h
- Tall stool 440w x 430d x 760h Seat, 1160h back

USES

 Great for Libraries, Break Out Spaces, Reception or Waiting Areas, Staff Rooms, Casual Seating Areas or Collaborative Spaces

FINISHES

- Shell Colours include: Black, White or Grey
- Many Fabric Options Available-Refer to FABRICS & FINISHES Range



GENERAL USE COLLECTION - OTHER SELECTIONS

REQUEST A QUOTE.

OXYGEN MESH CHAIR



FEATURES

- > Flexible Black Mesh Back
- Recycled Polypropylene Seat or Upholstered Seat
- > Slimline Black Powder Coat Sled Base
- Tablet Arm Available
- Linking Frame Available
- > Polypropylene Back version available
- 135kg Weight Capacity
- › Made in Australia

OPTIONS

 Upholstery – Refer to FABRICS & FINISHES Range

DIMENSIONS

> 450w x 500d x 450h Seat, 800h Overall





ALTO SIDE CHAIR



FEATURES

- > Many options to choose from!
- > Perforated Polypropylene (PP) Back
- Other styles available: PP Seat & Back, Upholstered Seat with PP Back, Upholstered Seat with Mesh Back or Fully Upholstered.
- Available with arms
- Available with arms and folding tablet table
- Mobile Option Available
- Strong, Fully welded steel frame with premium black powder coat
- Made in Australia

OPTIONS

 Upholstery – Refer to FABRICS & FINISHES Range

- 530w x 55d x 790h Overall
- Seat 460h





GENERAL USE COLLECTION - OTHER SELECTIONS

REQUEST A QUOTE.

ALPHA & BETA CHAIR

The Alpha and Beta general use chairs are based on the same frame, seat, dimensions and options. However the Alpha offers a round topped back styling and the Beta a square back styling subject to your preference.



ALPHA 4 point



ALPHA Sled



ALPHASled with arms



BETA 4 point



BETA Sled



BETASled with arms

FEATURES

- , 4 Leg or sled base in Black or Chrome
- Upholstered seat and back
- Durable, moulded seat foam
- Stackable
- 110kg Weight Capacity
- AFRDI Level 6 Certified
- , GECA Certified (black frame only)
- Refer to page 34 for the matching task chairs.

OPTIONS

- Upholstery Refer to FABRICS & FINISHES Range
- With arms

- > 530 620w x 630d x 460h
- > 840h back for Alpha
- > 820h back for Beta.







OFFICE LINE - TASK CHAIR COLLECTION

Office Line supply a broad range of task chairs that offer traditional, contemporary and flexible designs with style and substance.

Prices range from economic to higher end and with features that suit all your needs. Including white, black, chrome base options, upholstered or with mesh backs, with or without arms, there are many preferences to suit your needs.

All of Office Line's task chairs are great quality and made to last.

TASK CHAIR COLLECTION - ALPHA & BETA CHAIRS

REQUEST A QUOTE.

The Alpha and Beta task chairs are based on the same frame, seat, dimensions and options. However the Alpha offers a round topped back styling and the Beta a square back styling subject to your preference.



ALPHA TASK CHAIR Medium Back



ALPHA TASK CHAIR High Back with Arms



ALPHA TASK CHAIR Extra High Back



ALPHA TASK CHAIRDrafting Chair



BETA TASK CHAIR Medium Back | Large Seat



BETA TASK CHAIR High Back with Arms



BETA TASK CHAIRDrafting Chair

FEATURES

- High grade injection moulded seat
- Levermatic Seat height, back height and back angle adjustments
- Levermatic deluxe Seat height, back height, back angle, seat angle adjustments
- Ergonomic Heavy duty components, seat height, back height, back angle, seat angle adjustments
- Available in 2-3x Standard Back Sizes, 2x Standard Seat Sizes and 3x Base Options that can be mixed and matched to suit any individual
- Heavy duty components

- Soft wheel friction castors
- · Also available as a gaslift drafting chair
- AFRDI Level 6 Certified
- GECA Certified
- › Made in Australia
- 135kg Weight Capacity
- Refer to page 31 for the matching visitor chairs

FINISHES

> Refer to FABRICS & FINISHES Range

DIMENSIONS

> Refer to website, sizes vary with options





TASK CHAIR COLLECTION - SATURN CHAIR

REQUEST A QUOTE.

With its polished aluminium synchro base, the Saturn designed in Italy by Mark Ayache has superior comfort for task and boardroom application. Full body motion support and features like seat slide, tension control and moulded seat foam with waterfall front to increase blood flow to users legs.





SATURN Left face



SATURN Back face



SATURN Right face

FEATURES

- › Italian design
- High Back
- > Synchro hi-arch base
- Seat slide
- With optional adjustable arms
- Mid Back Style Available
- › AFRDI Level 6 Certified
- , GECA Certified

- , Made in Australia
- 135kg Weight Capacity
- › Also available as a gaslift drafting chair

FINISHES

- > Refer to FABRICS & FINISHES Range
- > Base Polished Aluminium
- , Hi-Arch Black Plastic Base available





TASK CHAIR COLLECTION - BREEZE CHAIR

REQUEST A QUOTE.

With a soft-feel mesh back, Breeze chairs provide full and even support that conforms to the user's body. The styling is perfect for contemporary environments.





BREEZE Back face



BREEZE Front face



BREEZE Right face

EEATLIDES

- Advanced Dynamic Synchro Mechanism
- Easy-Adjust Tension Control to suit body weight
- , Breathable Mesh Back
- Pneumatic Seat Height Adjustment
- Adjustable height & depth lumbar support
- · With or without adjustable arms
- › Adjustable Seat Depth
- > Option for plush seat foam
- › AFRDI Level 6 Certified
- › AFRDI 142 Rated

- > 140kg Weight Rated for 24/7 use
- Made in Australia

FINISHES

- Back-Black Mesh
- > Seat-Refer to FABRICS & FINISHES Range
- > Base- Black Nylon or Polished Aluminium

- > 650w x 650d overall, 450-590h Seat Range
- Back Height 540mm



TASK CHAIR COLLECTION - MOTION CHAIR

REQUEST A QUOTE.

Motion's clean lines and modern appearance enhance corporate spaces as a managerial, task and meeting room chair. Available with a black or white frame and able to be covered in any selection of fabric, leather or vinyl, this chair has already proved popular with discerning interior designers and fit-out companies across Australia.



FEATURES

- Advanced Dynamic Mechanism
- > Easy-Access Tilt Tension Adjustment
- Breathable Mesh Back
- › INVISI adjustable lumbar support
- Synchro mechanism adapts and responds to the user's movement
- Optional multi-directional arms or fixed loop arms
- AFRDI Level 6 Certified
- › BIFMA Certified
- Greenguard Approved

- 140kg Weight Capacity
- Made in Australia

FINISHES

- Mesh- Black standard, Grey, Steel Blue, Moss Green, or Wine Red Available on special order
- > Frame Black or White
- Seat- Refer to FABRICS & FINISHES Range
- > Base-Black or White Nylon or Polished Aluminium

- > 700w x 600d overall, x 460-560h Seat Range
- Back Height 560mm



MEETING CHAIR COLLECTION - BRIGHT CHAIR

REQUEST A QUOTE.

The Bright Chair is a great value seating family exclusively available range of Warwick fabrics for fast delivery. Super comfortable and robust, Bright can be used in many different environments with 3 different base options available.



4 STAR SWIVEL



4 STAR WITH ARMS



SLED BASE



5 STAR GAS LIFT SWIVEL

FEATURES

- Sleek design
- One-piece flex upholstered shell
- 3x Base Styles available
- Matching Stackable Visitors Chair (sled base)
- Available on Castors or Glides
- › AFRDI Level 6 Certified
- BIFMA Certified
- , 140kg Weight Capacity

FINISHES

- > Refer to FABRICS & FINISHES Range
- > Base Black only

- > 500w x 500d overall
- > Seat 470w x 400d
- Seat Height: 455h (4 Star), 460-550h (5 Star), 465h (Sled Base)
- > Back Height 380mm



MEETING CHAIR COLLECTION - SABA CHAIR

REQUEST A QUOTE.

Sit on the Saba chair with 5 way swivel base and you will be delighted with the gentle movement provided by the 'Free Motion' active tilt seat which moves subtly to support you. Ideal for boardroom, meeting and breakout areas, upholstered in any fabric or leather.









FRONT VIEW

SIDE VIEW

FEATURES

- Wrap around upholstered shell
- Black 5 Star Swivel base with Height Adjustment and active tilt seat
- , White Base Available
- 3x other matching base options available (Sled Base in Black or White, White 4 Leg, Timber 4 Leg in Oak or Black)
- Flowing back to armrest

- > Strong fully welded steel inner structure
- Arms designed to fit under tables
- , 140kg Weight Capacity

DIMENSIONS (SWIVEL BASE)

- > 600w x 600d x 815-935h Overall
- > Seat 460w x 450d x 450-570h
- , Back Width: 440mm (top)



GREGORY - TASK CHAIR COLLECTION - BOXTA, INCA, SCOPE, SLIMLINE CHAIR SPECIFICATIONS

REQUEST A QUOTE.

The Gregory Collection combines ergonomics with highly sophisticated adjustability. One of the very few ranges to offer the option to build your chair to suit your personal needs. AFRDI Level 6 Certified.

GREGORY - SELECT A STYLE

All styles feature 3 LEVER SEAT and BACK TILT.

BOXTA





SCOPE

GREGORY - SELECT A SEAT TECHNOLOGY



Dual density features firmer foam in the front half of the seat and softer foam in the back half.



Tri-Tek reduces pressure under the thigh by centralising the weight to under the sitting bones where there is less tissue and arteries.

SLIMLINE

DUAL DENSITY TRI-TEK

Available in SMALL, MEDIUM and LARGE * with SEAT SLIDER option * and HEAVY DUTY KID *

GREGORY - SELECT ACCESSORIES







DRAFTING BASE



ARMS

All styles feature 3 LEVER SEAT and BACK TILT. Other options are available - please discuss with your consultant.

GREGORY - SELECT A FABRIC

*Available in Black as standard. For other finishes please refer to the Office Line FABRIC & FINISHES Range



GREGORY CHAIRS FROM OFFICE LINE

Gregory, an Australian company, is famous for its high-quality, ergonomic office chairs which can be now found in thousands of offices around the world. It was founded in 1987 by physiotherapist Peter Gregory who was determined to address the biggest cause of occupational back pain; the humble office chair. His award-winning support system is what makes Gregory chairs so comfortable.

Please call us if you would like to test drive a Gregory Chair. It would be our pleasure to offer this service.





OFFICE LINE - SOFT FURNISHINGS.

We pride ourselves on providing a broad selection of styles that meet a multitude of seating requirements.

With a beautiful selection of fabric choices to suit your space and provide comfort for areas such as reception, visitor, library and many other uses. All of our soft furnishings range are made to be classic or fun dependent on your needs.

All products are also manufactured locally to quality grade specifications.

MODULAR SOFT FURNISHINGS - OVAL LOUNGE COLLECTION

REQUEST A QUOTE.

The Oval Modular Lounge Collection is a family of beautiful collaborative seating with soft curving lines and luxurious comfort. These modules are great for collaboration zones and can be configured in many different shapes to suit almost any space.



FEATURES

45° Corner Module Inside

- > Endless configuration options with the following pieces: Single RHS Module, Single LHS Module, Straight 2 Seater without Arms, Straight 2 Seater with Arms, 2 Seater RHS Module, 2 Seater LHS Module, 45° Corner Module Inside & Outside Corner, 90° Corner Module Inside & Outside Corner and Armchair!
- > Diecast Polished Aluminium legs, Black Powder coat Legs or Timber Legs available
- Unobtrusive Low Back Style

FINISHES

- Upholstery standard dual tone grey fabric
- Custom Upholstery selections refer to FABRICS & FINISHES Range
- Legs die cast aluminum polished or black powder coat. Timber Leg option available

DIMENSIONS

Visit our website for full specifications



90° Corner Module Outside

MODULAR SOFT FURNISHINGS - MODUS MODULAR LOUNGE

REQUEST A QUOTE.

Modus is a modular lounge system limited only by your imagination. Select between 1, 2 or 3 seat frame and then add seat pads, back pads and tables. Italian Design and quality. Cold cured moulded foam over a natural timber frame for style and longevity. Upholstered and assembled in Australia.



FEATURES

- , Solid timber frame-oak stained beech
- Frames available in 1 Seater, 2 Seater or 3
 Seater to create many different shapes
- · With or without arms
- Different cushions available (Seat Pad, Seat Pad with Back, Seat Pad with Corner Back)
- › Intrinsic table arrangement
- > Combine frames to suit your requirements
- > Configure to suit your space.

DIMENSIONS

- 1 Seater Timber Frame: 600w x 600d x 320h
- 2 Seater Timber Frame: 1200w x 600d x 320h
- 3 Seater Timber Frame: 1800w x 600d x 320h

FINISHES

- › Frame Solid Beech Frame-oak stained
- > Refer to FABRICS & FINISHES Range



SOFT FURNISHINGS - THE TETRIS OTTOMAN

REQUEST A QUOTE.

This versatile lounge encourages new ways of working. Simply scatter individual seats around your space or together to create a tessellated collaborative area.





FEATURES

- Versatile lounge that encourages new ways of working
- Use tessellated together or individually
- Modules with different back orientations to create numerous configurations
- Low Back Style
- › On glides as standard
- › Australian Made.

USES

 All educational, library, breakout or collaborative spaces

DIMENSIONS

>1350w x 585d x 450h Seat, 770h Overall

FINISHES



SOFT FURNISHINGS - PONDER LOUNGE COLLECTION

REQUEST A QUOTE.

Where great thoughts take shape-This collection offers many options to adapt to any environment. Sit back and relax in this comfortable lounge. Add a table top to convert the joiners into coffee tables









Ponder Double Lounge



Ponder Joiner Ottoman

FEATURES

- Versatile lounge that encourages new ways of working
- Use tessellated together or individually
- Modules with different back orientations to create numerous configurations
- Low Back Style
- › On glides as standard
- › Australian Made.

USES

 All educational, library, breakout or collaborative spaces

DIMENSIONS

>1350w x 585d x 450h Seat, 770h Overall

FINISHES



SOFT FURNISHINGS - SPECTATOR COLLECTION

REQUEST A QUOTE.

This adaptable, modular seating creates a space to watch, listen, learn and reflect. The Spectator Collection creates a casual, interactive space where you can gather and share ideas or relax quietly with the many different configurations it can form.



FEATURES

- Curved and Straight Lounges Available with Low or High Back
- Low Backs 700mm high, High Backs 900mm high
- High back style with NEW angled back design for more comfort
- Available with Wrap Around Benching or Bookcases to suit
- Lounges Available with Column Legs, Loop Legs or with Castors
- > Curved Units in 45° segments standard


- > Straight Units 1200mm wide
- , Bookcases Mobile
- Benches are freestanding with mobile option available

DIMENSIONS

, See website for full specifications

FINISHES











Straight Outer Ottoman



Straight Lounge



Straight Bookcase



Straight Bench



 45° Curved High Back



45° Curved Bookcase



45°Curved Bench





SOFT FURNISHINGS - BORDEAUX LOUNGE

REQUEST A QUOTE.

The ideal contemporary piece for any break-out area to create a calming, relaxed environment.



BORDEAUX 2 Seater with Arms

FEATURES

- 1, 2 & 3 Seater Options available with and without arm/s
- Top stitching
- > Reversible seat & back cushions
- Open loop chrome leg or Harvey wooden leg
- > Easy comfort
- Dunlop stamina foam incore

DIMENSIONS

- 900d x 940h Overall
- 450h Seat
- Width varies with style, see website for full specifications

FINISHES



SOFT FURNISHINGS - ROHE SOFA COLLECTION

REQUEST A QUOTE.

The Rohe pays homage to the late German-American architect Ludwig Mies van der Rohe. With his signature upholstery styling and generous proportions, it brings class into any environment.

This timeless and classic design delivers high-performance with versatility. Available in 3 versions which combine to suit almost any spacial requirement. Available in vibrant colours or neutral classics. Absolute comfort is assured.





FEATURES

- , Generous seat proportion
- Integrated arm design
- > Refined, clean lined leg detailing.

USES

All waiting and breakout applications.

DIMENSIONS

- > Chair 1050w x 880d x 720h
- > 2 seater sofa 1650w x 880d x 720h
- 3 seater sofa 2250w x 880d x 720h

FINISHES

- Aluminum legs
- Refer to FABRICS & FINISHES Range





SOFT FURNISHINGS - ROHE OTTOMAN COLLECTION

REQUEST A QUOTE.

Like the Rohe sofa, the ottoman pays homage to the late German-American Architect Ludwig Mies van der Rohe. With his signature upholstery styling and generous proportions it brings class into any environment, especially waiting or breakout areas.

Available in single and double-sided configurations.



ROHE OTTOMAN 6 seater with back

FEATURES

- , Comfort is assured
- Generous seat proportion
- > Refined, clean lined leg detailing.

USES

All waiting and breakout applications.

FINISHES

- › Stainless steel legs
- Refer to FABRICS & FINISHES Range

DIMENSIONS

Single sided

- 2 seater bench 1195w x 540d x 440h
- 3 seater bench 1650w x 880d x 440hDouble sided
- 3 seater bench 1750w x 1080d x 440h
 Double sided with back rest
- > 2 seater bench 1195w x 1080d x 710h
- 3 seater bench 1750w x 1080d x 710h





SOFT FURNISHINGS - ISLAND OTTOMAN

REQUEST A QUOTE.

A generously-sized ottoman suited to island locations and perfect for waiting areas with a high traffic flow. Its styling is influenced by the bustling reception area of a busy hotel and allows up to four visitors their own spacial environment or, in busy periods, a higher seating capacity than that offered by conventional seating combinations.





FEATURES

- Generous seat proportion
- 360 degree seating
- > Back rest to 4 sides
- > Refined, clean lined detailing.

USES

All waiting and breakout applications.

DIMENSIONS

> 1.200mm sq x 430h and 830h back

FINISHES





SOFT FURNISHINGS - MONACO CHAIR

REQUEST A QUOTE.

A timeless guest chair, the Monaco is available with multiple base types to suit almost any application.

Compact overall dimensions cleverly hide the generous internal seat size which caters for a very broad range of people and different user sizes.

Ideal for both informal and formal reception, visitor, waiting and breakout areas, the Monaco brings a warm and welcoming atmosphere with superb comfort.



MONACO Timber Swivel



MONACO 4 Star Swivel Base



MONACO 5 Star Gas Lift Swivel



MONACO Sled Base

FEATURES

- Generous seat size
- , 5 Leg Styles Available
- , Fully upholstered shell
- Strong Steel Inner Structure
- 140kg Weight Capacity

USES

> Reception, libraries and breakout spaces.

DIMENSIONS (SLED BASE)

- > 625w x 630d x 460h seat with 830h back.
- › Arm height (front) 610mm

FINISHES

- > Refer to FABRICS & FINISHES Range
- Timber Legs in Oak or Black Stain
- > Sled Base in Chrome or Black
- > Star Swivel Bases-Black



SOFT FURNISHINGS - CAMBRIDGE CHAIR

REQUEST A QUOTE.

The Cambridge Chair is available as a suite to fully furnish your lounge area with a single and double size options along with a matching coffee table.



FEATURES

- › Angled timber leg in variety of finishes
- Modern square shape
- Available as Armchair or 2 Seater
- Matching Cambridge Coffee Table Available

USES

 All reception, breakout, waiting areas, boardroom, meeting and dining sets.

DIMENSIONS

- 720w (Armchair) or 1440w (2 Seater)
 x 750d x 820h Overall
- > Coffee Table: 700mm dia x 500h high

FINISHES

- > Legs ash, wenge or black
- > Refer to FABRICS & FINISHES Range





SOFT FURNISHINGS – LIBERAL CHAIR

REQUEST A QUOTE.

Manufactured in Europe the Liberal is stylish, and like its name suggests, generously proportioned. With a slightly lowered backrest, it is especially suited to reception and breakout areas. Featuring clean-cut lines, a slim profile and chrome legs. Optional finish selections of fabric, vinyl or leather can create any atmosphere that you want.





FEATURES

- , Wide open side styling
- Plain or with straight stitching detail
- > Finely crafted with solid timber frame
- Premium grade anti-microbial foam
- 110kg Weight Capacity

FINISHES

- > Refer to FABRICS & FINISHES Range
- › Legs European Beech Wood

- Seat: 660w x 490d x 400h seat
- > 770w x 700d x 740h Overall



SOFT FURNISHINGS - AMPLE BARIATRIC CHAIR

REQUEST A QUOTE.

Manufactured in Europe the Ample has all the qualities of the Liberal chair, with some enhanced qualities to specifically service bariatric needs.

Using materials of quality and strength it is guaranteed suitable for all body types.



FEATURES

- > 250kg weight capacity
- Generous Seat width of 650mm
- Fully upholstered frame with back rail on arm versions
- Premium grade anti-microbial foam
- Strong steel legs, frame and back support
- Arms option has an ultra-heavy duty steel support under the upholstered pad or without arms

USES

Ideal for healthcare environments

FINISHES

- Refer to FABRICS & FINISHES Range
- > Frame Black or White standard

- > 780w x 580d x 810h Overall
- > Seat: 640w x 490d x 455h
- > Back: 650w x 390h



SOFT FURNISHINGS - EDUFLEX HEXAGONAL OTTOMANS

REQUEST A QUOTE.

Eduflex Ottomans are designed for collaborative spaces or casual seating areas. The popular hexagonal style can create honeycomb clusters and are available in three different height options to suit everyone!



FEATURES

- > Use independently or in clusters
- > Non standard sizing available
- > On glides as standard
- , Mobile option available

DIMENSIONS

> 580w x 500d x 380h, 450h & 500h

FINISHES

> Refer to FABRICS & FINISHES Range



SOFT FURNISHINGS - EDUFLEX ROUND OTTOMAN

REQUEST A QUOTE.

With an inner solid timber core and foam topping, the Eduflex Round is great for most interior environments. The ottomans can be finished in your choice of colours or – as shown – in two matching or contrasting colours. Multiple ottomans in varied vibrant colours can really bring a space alive.

FEATURES

- › A great way to add a pop of colour
- Timber frame construction, with durable foam padding
- On glides as standard
- Timber Legs or Mobile Option available

DIMENSIONS

- › 450dia x 450h
- Custom sizes available

FINISHES





SOFT FURNISHINGS - EDUFLEX CUBE OTTOMAN

REQUEST A QUOTE.

With an inner solid timber core and foam topping, the Eduflex Round is great for most interior environments. The ottomans can be finished in your choice of colours or – as shown – in two matching or contrasting colours. Multiple ottomans in varied vibrant colours can really bring a space alive.



FEATURES

- , Collaborative learning and gathering
- Timber frame construction with durable foam padding
- On glides as standard
- Mobile option available

DIMENSIONS

- > 450w x 450d x 450h
- > Custom sizes available

FINISHES

Refer to FABRICS & FINISHES Range



SOFT FURNISHINGS - ROK OTTOMAN SET

REQUEST A QUOTE.

A suite of 5 identical polygons that fit together into multiple seating arrangements or can be used separately. The irregular rock-like combinations create a standout interior solution.

FEATURES

- › Collaborative learning and gathering
- Timber frame construction, with durable foam padding
- On glides as standard
- > Suite of 5 ottomans

DIMENSIONS

- > 761w x 616d x 430h each
- Full pentagon configuration 1620x1520 Overall
- , Custom sizes available


FINISHES



SOFT FURNISHINGS - SWELL COLLECTION

REQUEST A QUOTE.

Creative tiered seating in ripples of 90° curved segments. Available in 3 different heights. Use individually or together.



FEATURES

- > Create curved, circle or S-shaped
- configurations with 90° segments

 > 5 Sizes available to continue the swell in any configuration
- , 2 Tier or 3 Tier available
- > Velcro tabs available to keep ties together
- > Straight segments available on request

FINISHES

> Refer to FABRICS & FINISHES Range


- > Small Swell-low, 1550w x 460d x 300h
- Small Swell-high, 1550w x 460d x 600h
 Medium Swell, 2240w x 460d x 450h
- Large Swell-low, 2910w x 460d x 300h (2 pieces)
- Large Swell-high, 2910w x 460d x 600h (2 pieces)
- > 180° Setting 4000w x 2000d x 600h Overall with 4000mm Outer Diameter



SOFT FURNISHINGS - SIT OR SWAY OTTOMAN

REQUEST A QUOTE.

Place the flat side on the floor for a static seat, or upright for active sitting to sway and move. Sit or Sway is versatile and adds a fun dynamic to your space.



FEATURES

- > 3 flat sides offer options to sit
- Upright orientation for rocking movement with curved edge.
- > Active sitting improves focus and encourages posture
- Available in 3 different heights
- Australian Made.

USES

 All education, office and home office workspace applications.

DIMENSIONS

- > Small 450w x 400d x 320h
- Medium 450w x 400d x 400h
- > Large 450w x 400d x 450h.

FINISHES

> Refer FABRICS and FINISHES Range.



OFFICE LINE - SOFT FURNISHINGS - 365 OTTOMAN

REQUEST A QUOTE.

Ideal for any dynamic learning environment or adaptable spaces

FEATURES

- , 120 Degree Backs
- > Put 3x Ottomans back-to-back to form a cluster
- › Australian made
- › On legs or castors

USES

 Perfect for General or Flexible Learning Areas, Breakout Spaces, or Libraries

DIMENSIONS

485-820w x 750d x 400h Seat, 700h Overall

FINISHES



SOFT FURNISHINGS - EDUFLEX EDUCATION POD T

REQUEST A QUOTE.

A learning pod which outperforms all others. The Eduflex Education Pod, available in bright fun colours to suit the education sector, provides a bright central focus.



FEATURES

- A group of 5 pieces that close into a full circle
- Expands to suit the environment or separates into individual components
- Timber frame construction, with durable foam padding
- Ordered in a set of 5 pieces.

USES

Collaborative learning and gathering.

DIMENSIONS

> 1500dia x 430h

FINISHES

· Vinyl as imaged.



SOFT FURNISHINGS - BUDDY CUSHION

REQUEST A QUOTE.

When it's time to relax and be comfortable, a cushion is essential. The Buddy Cushion is a large size and a perfect addition to any quiet space



FEATURES

- , Foam Filled
- Resting Spot
- Cushioning for knees
- , 2 Sizes Available

USES

, Flexible learning areas and libraries

DIMENSIONS

- › L: 900x1300mm
- › XL: 1300x1300mm

FINISHES

> Refer to FABRICS & FINISHES Range



SOFT FURNISHINGS - DOT MAT

REQUEST A QUOTE.

Dot Mat's are the perfect addition to any breakout space, flexible learning area or classroom. In durable fabrics, they create a comfortable spot to work from the floor and the variety of sizes suit all ages.

FEATURES

- Round floor pads
- Commercial grade high density foam
- , 3 Sizes available
- › A resting spot or cushion for knees

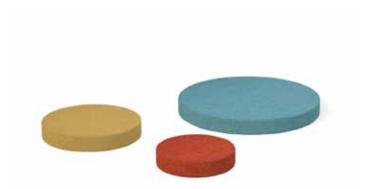
USES

> Flexible learning areas, classrooms and libraries

DIMENSIONS

- > 450dia, 600dia or 900dia x 100mm thick
- > Custom sizes available on request

FINISHES





SOFT FURNISHINGS - EDUFLEX BOOTH

REQUEST A QUOTE.

The Eduflex Booth comfortably seats 4 -6 people with a central meeting table, perfect for studying, small group activities or private meetings. The high back style provides both privacy and an acoustic barrier.



FEATURES

- Available with 2 Seater Lounges or 3 Seater Lounges
- › Central Disc Base Meeting Table
- Dual Tone upholstery available
- Made in Australia
- Column Legs standard, other leg styles available on request

FINISHES

Refer to FABRICS & FINISHES Range

- > 2 Seater Lounge 1450w x 750d x 1400h Overall
- 3 Seater Lounge 2100w x 750d x 1400h Overall
- Joiner Wall 750w
- Table 1000 x 600 x18mm Top on 695h Disc Base



SOFT FURNISHINGS - PRIVE LOUNGE

REQUEST A QUOTE.

With acoustic qualities, these high back lounges are perfect for any large spaces where privacy is a must.



FEATURES

- Private and quiet
- Has acoustic properties
- High Density Foam
- Brushed Aluminium Legs
- Multiple Sizes Available
- Australian Made

DIMENSIONS

- Width: 900mm (Single), 1500mm (Double), 2000mm (3 Seater)
- Depth: 750mm
- › Top of Arm Height: 700mm
- Height: 1350mm Overall

FINISHES

> Refer to FABRICS & FINISHES Range



SOFT FURNISHINGS - MUTE LOUNGE

REQUEST A QUOTE.

Casual commercial seating perfect for meetings or collaboration. Designed with high back and sides and fixed cushioning. Available in 1, 2 or 3 Seat versions.

FEATURES

- Private and quiet
- Has acoustic properties
- High Density Foam
- Bosari Brushed Aluminium Legs
- Multiple Sizes Available
- Additional lumbar cushion available
- › Australian Made

DIMENSIONS

- 900w, 1500w or 2000w x 750d x 1350h
 Overall
- , Seat 450h

FINISHES







Thoughtful, functional furnishings that inspire spaces



















Sydney: Level 6, 10 Herb Elliot Avenue, Sydney Olympic Park NSW 2127 Perth: 9 Tacoma Circuit, Canning Vale WA 6155 T 1800 333 116 F 1800 201 757 E info@officeline.com.au