# Liberty Pumps®

SIMPLEX

## 00-Series



#### **Basin Specifications:**

Dimensions: 24"x 36"

**Total Capacity: 70 U.S. gallons** 

Volume Per Cycle: 20.5 U.S. gallons

### Pre-Assembled Sewage Ejector System

2" Solids-Handling and PRG grinder models available 2" or 3" Discharge

> For multi-unit residential and commercial

#### Features:

- Stainless steel cover bolts
  - 2" or 3" discharge
- 2" or 3" threaded vent flange
- 4" inlet hub with rubber pipe seal
- Heavy-duty structural foam basin
  - "Torque-stop" pump restraints
  - Compression molded fiberglass cover with no-skid pattern

(PRG grinder models come with 2" discharge only)

innovate. evolve.

## 700-SERIES

#### PRE-ASSEMBLED SEWAGE EJECTOR

Ejector system shall be model \_\_\_\_/\_ as manufactured by Liberty Pumps, Bergen, N.Y. or equal. The system shall be factory pre-assembled with pump and automatic control(s) pre-mounted requiring no system assembly at job-site.

#### **BASIN**

The basin shall be constructed of structural foam. Internal dimensions shall be 24" diameter x 36" high and shall have a total capacity of 70 U.S. gallons. The inlet hub shall be 4". The basin shall have "torque-stops" to locate and retain the pump in its proper position.

#### TECHNICAL SPECIFICATIONS

#### **COVER**

The cover shall be constructed of compression molded fiberglass with no-skid pattern.

Cover shall be 28" in diameter and shall have a \_\_\_\_\_(2" or 3") discharge and vent flange. The cover shall be provided with an adhesive gasket seal and shall be bolted to the basin. All cover hardware shall be stainless steel.

#### **PUMP**

See specific LE-Series or PRG-series literature for pump performance and technical specifications. See sewage accessories and controls literature for alarms and other optional equipment.

#### FACTORY PRE-ASSEMBLED SYSTEMS

MODEL	HP	VOLTS	PHASE	DISCHARGE SIZE	WGT. LBS.
702/LE41A	4/10	115	1	2"	94
702/LE51A	1/2	115	1	2"	98
702/LE52A	1/2	208-230	1	2"	98
702/LE71A	3/4	115	1	2"	117
702/LE72A	3/4	208-230	1	2"	117
702/LE102A	1	208-230	1	2"	124
702/LEH102A	1	208-230	1	2"	121
702/PRG101A	1	115	1	2"	109
702/PRG102A	1	208-230	1	2"	109
For 3" Discharge	Systems of	nanga modal nu	mber to "703" F	Evample: 703/LE51 A	

For 3" Discharge Systems change model number to "703" Example: 703/LE51A (3" Not available on PRG models.) For 3-Phase models, consult factory.

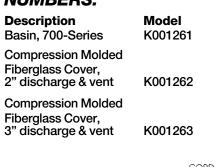
## NOW AVAILABLE WITH OPTIONAL PRE-MOUNTED ALARM FLOATS!

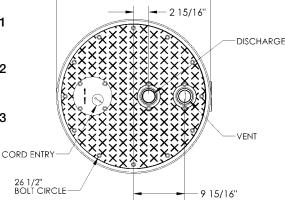
Alarm Model	Add Suffix	Ordering Example	
ALM-2	/A2	702/LE51A/A2	
ALM-2W	/A2W	702/LE51A/A2W	
ALM-3W	/A3W	702/LE51A/A3W	

Alarm Float is pre-set at proper level in basin. Alarm Panel packaged with unit.

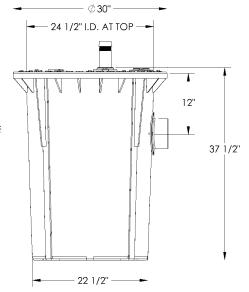
Certified Pumps

## INDIVIDUAL COMPONENT NUMBERS:





Ø30"



**DIMENSIONAL DATA** 

Consult factory for custom sized basins and optional inlet and discharge configurations

