LEDone®

Date:	Location:
Product:	Project:
Quantity:	Catalog #:

LED Combo Exit Sign with Square Headlights Series



FEATURES

- 120V or 277V AC input
- UL 924 listed for damp locations (DL)
- Canopy included
- Long lasting LEDs
- Easy installation and maintenance
- 50,000 hours lifetime

SUITABLE APPLICATIONS

- Stairways
 - Hallways
 - Doorways
 - Bathrooms
 - Corridors

Color Options:

- Green Letters
- Red Letters

CONSTRUCTION:

High impact UV stabilized flame rated thermoplastic housing (UL94 V-0) Nickel Cadmium (Ni-Cad) battery meets UL 90minute emergency lighting requirement. Test switch and AC-On indicator included.

WARRANTY:

5-year limited warranty. Actual performance may differ as a result of end-user environment and application.

ELECTRICAL:

Available as 120V/277V AC input. 0°C to 40°C, 32°F to 104°F

INSTALLATION & MOUNTING:

Wall, ceiling, or end mount capabilities.



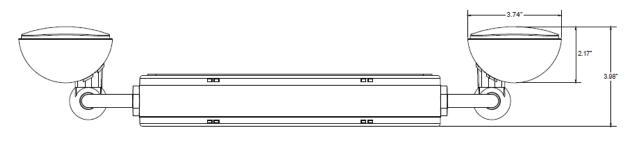
MODEL NUMBER	COLOR	WATTAGE	EMERGENCY WATT	BATTERY
LOC-EXIT-3.5WGLW-SCOM	Green Letter	3.5W	1.6W	Ni-cad 3.6V/1.2Ah
LOC-EXIT-3.5WRLW-SCOM	Red Letters	3.5W	1.6W	Ni-cad 3.6V/1.2Ah

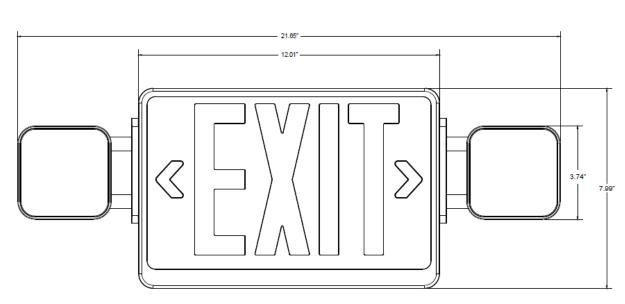


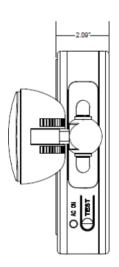
LED Combo Exit Sign with Square Headlights Series

Series	Wattage	Letter Color	Color	Style
LOC-EXIT	3.5W	GL = Green Letter	W = White Base	S = Round
		RL = Red Letter		COM = Combo with head lights

MEASUREMENTS







LEDone[®]

MODEL	QUANTITY	WEIGHT	UPC CODE
LOC-EXIT-3.5WGLW-SCOM	1	3.75 lbs	00815586029792
LOC-EXIT-3.5WRLW-SCOM	1	3.75 lbs	00810050940542

