# **BRAINWAVZ®**

## **EARPADS FOR SENNHEISER HEADPHONES**

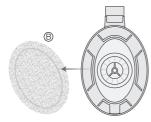
HD650 | HD600 | HD660S | MASSDROP HD6XX | MASSDROP HD58X | HD535 | HD525 | HD545

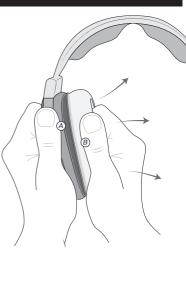
### QUICK INSTALLATION GUIDE

### Remove Old Pads

- $\ensuremath{ 1 \!\!\! 1 }$  Hold the headphones firmly with one hand  $\ensuremath{ \widehat{ \mathbb{A}} }$
- With you other and, grip the earpad and pull away from the head unit (a).

Pull out and discard the old foam pad (B) from inside the earcup.

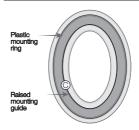




# Insert New Foam Pad

Place the fresh foam into the earcup before installing your new pads.

### Get To Know The Earpads



**NOTE:** The erapads can be installed any way up, and on either side.



