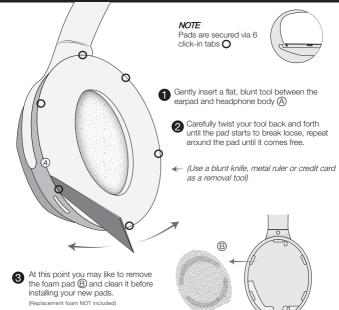
BRAINWAVZ[®]

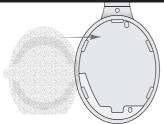
EARPADS FOR SONY WH-1000XM3 Quick Installation Guide

Remove Old Pads



All images in this guide are for illustration purposes only.

Insert Foam Pad





Remember to re-insert the foam before installing the new pad.

Install Replacement Earpad



Place the earpad onto the earcup ensure correct orientation



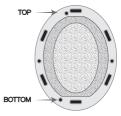




Push down on the earpad firmly in all 6 locations - a small click may be heard when in place.

Ensure all tabs are correctly inserted, some may take a little more force than others.

Get To Know The Earpads



Ensure you orientate the earpad correctly before installing.