

SIDE MOUNT SANDWICH PREP. TABLES

Side Mounted Condensing Unit

EP - Series

• EPR1 • EPR2 • EPWR2 • EPR3

Cabinet Construction

Heavy duty stainless steel interior and exterior, galvanized steel finished bottom and back wall of exterior. High quality 16 gauge stainless steel worktop, top lid and hood. 2.5" thick high density foamed-in-place polyurethane insulation. Four 4" diameter casters (front casters with brakes). Door heater installation around inside cabinet frame to prevent moisture build-up.

Refrigeration System

- Side mounted condensing unit for extra interior space compared to back mounted units
- Oversized condenser and evaporator coil cools to set and maintain temperature in minimum time period
- Forced-air cooling with oversized evaporator fan motors providing balanced airflow throughout cabinet to ensure faster temperature drop
- Removable side panel and slide-out condensing unit for convenient repair and maintenance
- Removable condenser coil air filter for easy cleaning
- Environmentally friendly CFC free R-134A refrigerant
- Air defrost, temperature initiated and terminated
- Copper tube and aluminum fin evaporator with anti-corrosive coating
- Energy efficient condensate drain pan assembly heated by high side copper tube
- Pressure relief port located at exterior back wall for rapid re-entry
- Pre-wired and ready to plug, 115V/60Hz/1Ph, NEMA 5-15P

Doors

- Heavy duty stainless steel interior and exterior
- 2.5" thick high density foamed-in-place polyurethane insulation
- Rounded corners for a sleek and modern appearance
- Heavy duty adjustable torsion spring self-closing door system
- One piece snap-in magnetic door gasket for easy replacement
- Heavy duty recessed door handles for a flat surface

Lighting

- Safety shielded incandescent interior lighting

Preparation Area

- 1/2" thick foam insulated lids to prevent moisture build-up and heat exchange
- Removable and adjustable sanitary 12 1/4" deep cutting board
- Sanitary PVC pans

Shelving

- Two epoxy coated wire shelves per section
- 304 stainless steel pilasters and shelf clips

Temperature Control


- Factory preset temperature, 35°F
- —Temperature setting range from 33°F to 41°F
- Easy to read digital temperature display
- Easy to program push button temperature control
- Microchip digital monitoring system with a variety of functions to monitor and maintain optimum temperature











Warranty

2 Year — Parts & Labor 5 Year — Compressor

ISO-9001

Please visit our website for updated Energy Efficiency information

201 W. Artesia Blvd, Compton, CA 90220 T. (310) 323-6586, (800) 444-6285 F. (310) 323-7524

www.EVERESTref.com

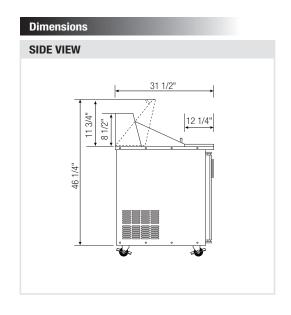
SIDE MOUNT SANDWICH PREP. TABLES

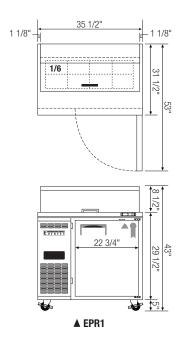
Side Mounted Condensing Unit

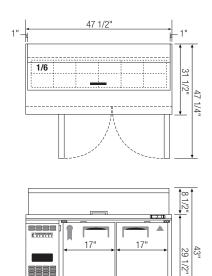
EP - Series

• EPR1 • EPR2 • EPWR2 • EPR3

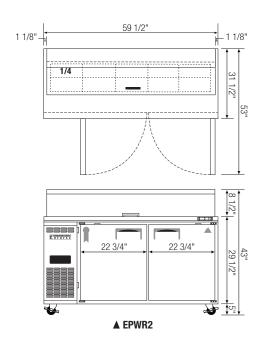


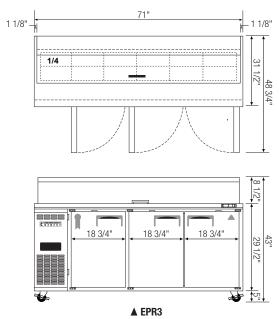






▲ EPR2





Model	Ref/ Fzr/ Dual	# of Doors	Capacity (Cu.Ft.)	НР	Refrigerant	# of Shelves	# of Pans	Power (V-Hz-Ph)	Amps	Crated Weight (LBS)	Exterior Dimensions (Inches)			* Height does not
											L	D	Н*	include 5" for caster.
EPR1	Ref	1	9	1/5	R-134A	2	1/6 X 8	115-60-1	3.97	280	35 1/2	31 1/2	38	Ref = Refrigerator Fzr = Freezer Dual = Ref & Fzr Combo
EPR2	Ref	2	13	1/4	R-134A	4	1/6 X 12	115-60-1	4.01	333	47 1/2	31 1/2	38	Dual = Her & F2F Combo
EPWR2	Ref	2	15	1/4	R-134A	4	1/4 X 10	115-60-1	4.01	373	59 1/2	31 1/2	38	
EPR3	Ref	3	23	1/3	R-134A	6	1/4 X 12	115-60-1	5.20	450	71	31 1/2	38	