SIDE MOUNT UNDERCOUNTER FREEZERS

Side Mounted Condensing Unit

ET – Series

• ETF1 • ETF2 • ETWF2 • ETF3

Cabinet Construction

UFRFS

Heavy duty stainless interior and exterior and galvanized steel finished top, bottom and back wall of exterior. High quality 16 gauge stainless steel worktop. ABS evaporator drain cover. Insulated with 2.5" thick high density foamed-in-place polyurethanes insulation. Four 4" diameter casters (front casters with brakes). Door heater installed around inside cabinet frame to prevent moisture build-up.

Refrigeration System

- Side mounted condensing unit for extra interior space compared to back mounted units
- Oversized condenser and evaporator coil cools to set and maintain temperature in minimum time period
- Forced-air cooling with oversized evaporator fan motors providing balanced airflow throughout cabinet to ensure faster temperature drop
- Removable side panel and slide-out condensing unit for convenient repair and maintenance
- Removable condenser coil air filter for easy cleaning
- Environmentally friendly CFC free R-134A and R-404A refrigerant
- Adjustable, time initiated defrost cycle of 3 to 12 hours with 350 watt heater, both time and temperature terminated for fail-safe backup
- Copper tube and aluminum fin evaporator with anti-corrosive coating
- Energy efficient condensate drain pan assembly heated by high side copper tube
- Pressure relief port located at exterior back wall for rapid re-entry
- Pre-wired and ready to plug, 115V/60Hz/1Ph, NEMA 5-15P

Doors

- Heavy duty stainless steel interior and exterior
- 2.5" thick foamed-in-place polyurethane insulation
- Rounded corners for a sleek and modern appearance
- Heavy duty adjustable torsion spring self-closing door system
- One piece snap-in magnetic door gasket for easy replacement
- Heavy duty recessed door handles for a flat surface

Lighting

Safety shielded incandescent interior lighting

Shelving


- Two epoxy coated wire shelves per section
- 304 stainless steel pilasters and shelf clips

Temperature Control

- Factory preset temperature, -4°F
- Temperatue setting range from -10°F to 32°F
- Easy to read digital temperature display
- Easy to program push button temperature control
- Microchip digital monitoring system with a variety of functions to monitor and maintain optimum temperature

Option

Stainless steel backsplash for worktop use





2 Year — Parts & Labor 5 Year — Compressor



Please visit our website for updated **Energy Efficiency information**

201 W. Artesia Blvd, Compton, CA 90220 T. (310) 323-6586, (800) 444-6285 F. (310) 323-7524

www.EVERESTref.com










SIDE MOUNT UNDERCOUNTER FREEZERS

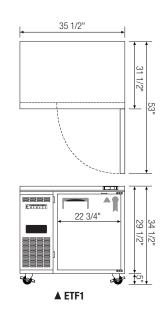
Side Mounted Condensing Unit

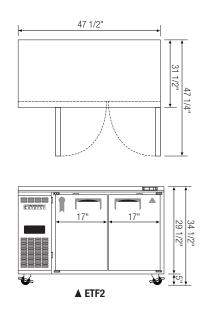
ET - Series

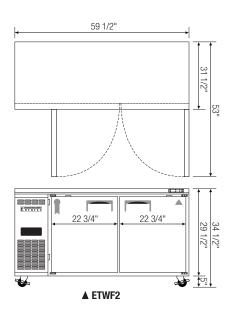
• ETF1 • ETF2 • ETWF2 • ETF3

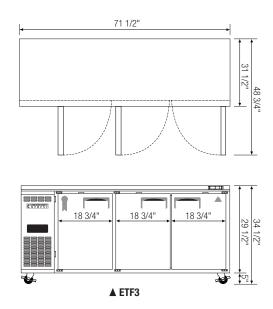












Model	Ref/ Fzr/ Dual	# of Doors	Capacity (Cu.Ft.)	НР	Refrigerant	# of Shelves	Power (V-Hz-Ph)	Amps	Crated Weight (LBS)	Exterior Dimensions (Inches)			* Height does not include 5" for caster.
										L	D	н*	
ETF1	Fzr	1	9	1/3	R-134A	2	115-60-1	4.41	231	35 1/2	31 1/2	29 1/2	Ref = Refrigerator Fzr = Freezer Dual = Ref & Fzr Combo
ETF2	Fzr	2	13	1/2	R-404A	4	115-60-1	7.50	273	47 1/2	31 1/2	29 1/2	Dual = Not a 121 compo
ETWF2	Fzr	2	18	1/2	R-404A	4	115-60-1	7.50	304	59 1/2	31 1/2	29 1/2	
ETF3	Fzr	3	22	1/2	R-404A	6	115-60-1	7.67	380	71 1/2	31 1/2	29 1/2	