24" DEEP DIRECT DRAW KEG REFRIGERATORS

EBD - Series • EBDS2-24 • EBD2-24 • EBD3-24 • EBD4-24





▲ EBDS2-24



▲ EBD2-24



▲ EBD3-24



Cabinet Construction

Heavy duty stainless steel countertop, with textured and laminated black vinyl exterior. Galvanized steel interior wall, and high quality stainless steel floor. 1 3/4" thick high density foamed-in-place polyurethane insulation. Built-in caster thread receptacles for all units.

Refrigeration System

- · Side mounted condensing unit
- Oversized condenser and evaporator coils quickly achieve and maintain desired temperature
- Forced-air cooling with oversized evaporator fan motors provide balanced airflow throughout cabinet to ensure faster temperature drop
- · Removable side panel and slide-out condensing unit for convenient repair and maintenance
- · Environmentally friendly CFC free R-134A refrigerant
- · Air defrost controlled by electrical timer
- · Copper tube and aluminum fin evaporator with anti-corrosive coating
- · Energy efficient condensate drain pan assembly heated by high side copper tube
- · Pre-wired and ready to plug, 115V/60Hz/1Ph, NEMA 5-15P

Lighting

· Shielded incandescent interior lighting with on/off switch

Doors

- · Textured and laminated black exterior and galvanized steel interior
- · 1 3/4" thick high density foamed-in-place polyurethane insulation
- · One piece snap-in magnetic door gaskets for easy replacement
- · Heavy duty recessed door handles for a flat surface
- · Door locks

Draft Arms

- · NSF approved 3" diameter insulated stainless steel draft arm with air distributor
- · Two draft arms

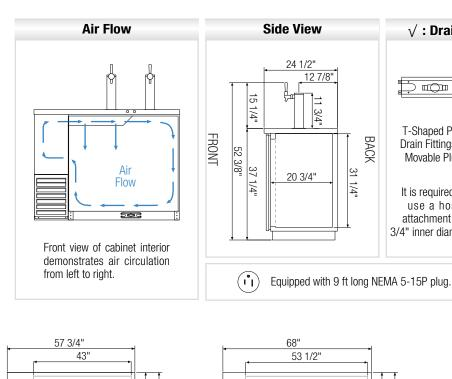
Temperature Control

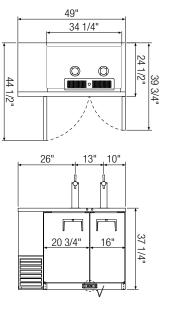
- · Factory preset temperature, 35°F
- · Temperature setting range from 32°F to 42°F
- · Easy to set analog thermostat

Options

- · 2 1/2" and 4" diameter casters (3 1/2" and 5" overall height)
- · Dual faucet towers







 $\sqrt{}$: Drain

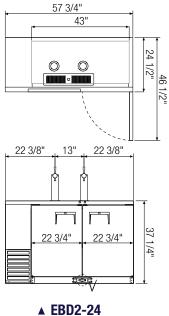
T-Shaped PVC

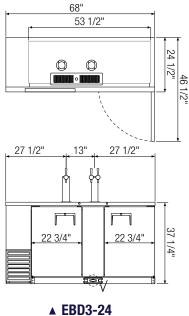
Drain Fittings w/

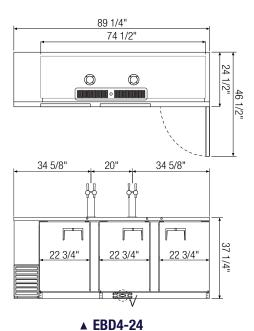
Movable Plug.

It is required to use a hose attachment w/ 3/4" inner diameter.

▲ EBDS2-24







	Model	Ref/ Frz/ Dual	# of Doors	Capacity & Size of Barrels	Capacity (Cu.Ft.)	НР	BTU/HR [†]	Refrigerant	# of Shelves	Power (V-Hz-Ph)	Amps	Crated Weight (LBS)	Exterior Dimensions (Inches)		
													L	D	Н
	EBDS2-24	Ref	2	(1) 1/2 (1) 1/4-Slim	13.95	1/4+	2,075	R-134A	1	115-60-1	4.50	250	49	24 1/2	37 1/4
	EBD2-24	Ref	2	(2) 1/2	16.86	1/4+	2,075	R-134A	1	115-60-1	4.50	280	57 3/4	24 1/2	37 1/4
	EBD3-24	Ref	2	(3) 1/2	20.41	1/4+	2,555	R-134A	1	115-60-1	4.50	297	68	24 1/2	37 1/4

R-134A

1

(4) 1/2

24 1/2 37 1/4 Ref = Refrigerator



115-60-1



4.50



89 1/4





Ref

EBD4-24

380

27.96

1/3

2,555

^{†:} Based on evaporating temperature of 23°F (-5°C) & condensing temperature of 131°F (55°C).