24" DEEP GLASS DOOR BACK BAR & DIRECT DRAW KEG REFRIGERATORS

EBD - Series

EBDS2-BBG-24
EBD2-BBG-24
EBD3-BBG-24





▲ EBDS2-BBG-24



▲ EBD2-BBG-24



▲ EBD3-BBG-24

Cabinet Construction

Heavy duty stainless steel countertop, with textured and laminated black vinyl exterior. Galvanized steel interior wall and high quality stainless steel floor. 1 3/4" thick high density foamed-in-place polyurethane insulation. Built-in caster thread receptacles for all units.

Refrigeration System

- · Side mounted condensing unit
- Oversized condenser and evaporator coils quickly achieve and maintain desired temperature
- Forced-air cooling with oversized evaporator fan motors provide balanced airflow throughout cabinet to ensure faster temperature drop
- Removable side panel and slide-out condensing unit for convenient repair and maintenance
- · Environmentally friendly CFC free R-134A refrigerant
- · Air defrost controlled by electrical timer
- · Copper tube and aluminum fin evaporator with anti-corrosive coating
- · Energy efficient condensate drain pan assembly heated by high side copper tube
- · Pre-wired and ready to plug, 115V/60Hz/1Ph, NEMA 5-15P

Lighting

 Shielded vertical LED interior lighting with on/off switch for energy efficiency, minimal heat generation and enhanced illumination

Doors

- Textured and laminated black exterior with galvanized steel interior for solid doors, and black PVC frames with low emissivity double pane glass system for glass doors
- · 1 3/4" thick high density foamed-in-place polyurethane insulation
- · One piece snap-in magnetic door gaskets for easy replacement
- · Heavy duty recessed and die-cast door handles
- · Door locks

Draft Arms

 $\cdot\,$ NSF approved 3" diameter insulated stainless steel draft arm with air distributor

Shelving

- · Two epoxy coated wire shelves
- · Stainless steel pilasters and shelf clips

Temperature Control

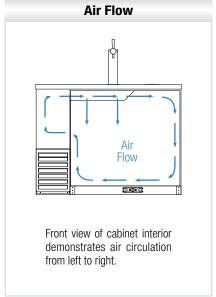
- · Factory preset temperature, 35°F
- Temperature setting range from 32°F to 42°F
- · Easy to set analog thermostat

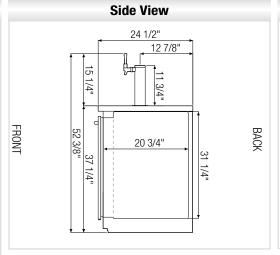
Options


- · 2 1/2" and 4" diameter casters (3 1/2" and 5" overall height)
- · Dual faucet towers



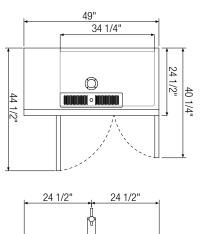
Dimensions

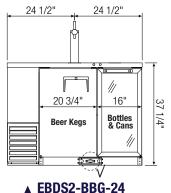


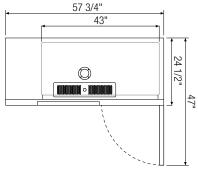


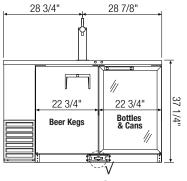


Equipped with 9 ft long NEMA 5-15P plug.

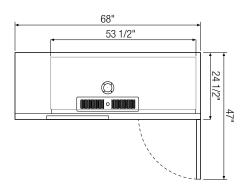


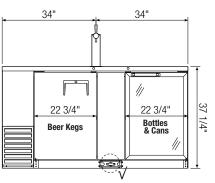












▲ EBD3-BBG-24

Model	Ref/ Frz/ Dual	# of Doors	Capacity (Cu.Ft.)	Capacity & Size of Barrels	НР	Refrigerant	# of Shelves	12 oz.	acity 12 oz. Bottles	Power (V-Hz-Ph)	Amps	Crated Weight (LBS)	Exteri	or Dimen (Inches) D	sions H
EBDS2-BBG-24	Ref	1 (SD) 1 (GD)	13.95	(1) 1/2	1/4+	R-134A	2	175	126	115-60-1	4.50	263	49	24 1/2	37 1/4
EBD2-BBG-24	Ref	1 (SD) 1 (GD)	16.86	(1) 1/2	1/4+	R-134A	2	245	168	115-60-1	4.50	287	57 3/4	24 1/2	37 1/4
EBD3-BBG-24	Ref	1 (SD) 1 (GD)	20.41	(1) 1/2 (1) 1/4-Slim	1/4+	R-134A	2	315	210	115-60-1	4.50	325	68	24 1/2	37 1/4

Ref = Refrigerator | (SD) = Solid Door | (GD) = Glass Door











