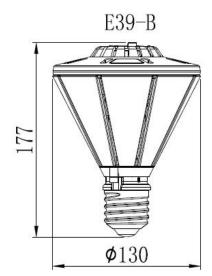
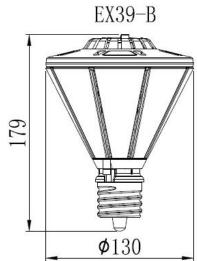


TECHNICAL DATA SHEET







NAME: LED Corn Light

P/N: GT-TCLW-B-50WACA1Z-aaK

Note: 1. The Letter Z in P/N stands for Lamp base type, can be E39, EX39

2. "aa" in P/N stands for CCT, can be 30,35,40,45,50,57.

Advantage:

- UL DLC certificate.
- E39/EX39 lamp base.
- Warm / Natural / Cool / Cold white.
- 360 degree lighting, high CRI.
- > IP64 Waterproof Rating.
- Long lifespan and good heat dissipation, with SUNON fan.
- Meet 5kV surge immunity level.
- Internal driver, input voltage AC100-277V.
- Long lifespan and good heat dissipation.
- Direct replacement for CFL and Metal Halide, Easy Installation.

Application:

Replacement Lamps for Outdoor Pole/Arm-Mounted Decorative Luminaires (UL Type B)

TECHNICAL DATA SHEET

Product Specifications

Product name	LED Corn Light		
Part No	GT-TCLW-B-50WACA1-E-aaK	GT-TCLW-B-50WACA1-EX-aaK	
Lamp Base E39		EX39	
Dimension	Ф130*177 MM	Ф130*179 MM	

Technical Characteristic

Color temperature	3000K/3500K/4000K/4500K/5000K/5700K
CRI	>80
Lumen-In Luminaires	5500~6000 LM
Lumen Efficacy-In Luminaires	110~120 LM/W
Input Power	50 W
Viewing Angle	360 degree
Input Voltage	AC100-277V 50/60Hz
PF	≥0.9
Equivalent	100W CFL
Waterproof Rating	IP64

Materials

LED Type	SMD2835
LED QTY	272 PCS
Housing	PC + AL
Housing color	White

Others

Operating Temperature	-20℃ TO 45℃
Operating Humidity	20%-70% RH
Storage Temperature	-30℃ TO 80℃
Storage Humidity	10%-75% RH
Application	Indoor / Outdoor
Safety Certification	UL DLC
Warranty Time	5 Years

Light Distribution Testing Parameters

Remark: The testing data comes from the product in luminaires.

Luminaire Property

Luminaire Manufacturer:

Voltage: 119.9 V Current: 0.4147 A Power: 49.32 W Power Factor: 0.9911

Photometric Results

IES Classification: Type I

Total Rated Lamp Lumens: 5633.0 lm

Efficiency: 100% Upward Ratio: 18%

Central Intensity: 48.46 cd

Pos of Max. Intensity: H22.5 V53

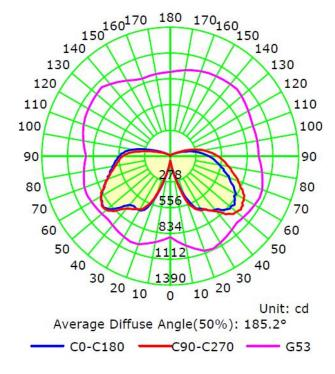
Longitudinal Classification: Short Measurement Flux: 5633.0 lm

Downward Ratio: 82%

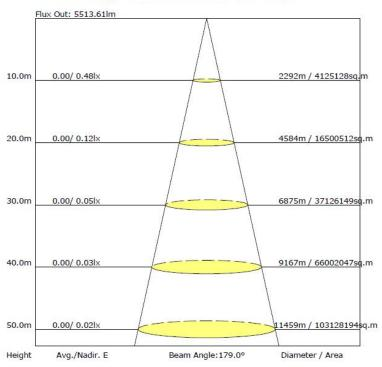
Luminaire Efficacy Rating (LER): 114.21

Max. Intensity: 1112.65 cd

Luminous Intensity Distribution Curve



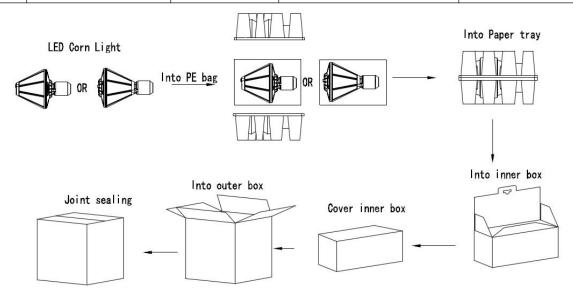
The Average Illuminance Effective Figure



TECHNICAL DATA SHEET

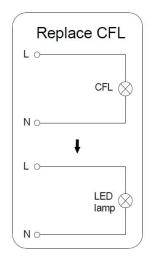
Package

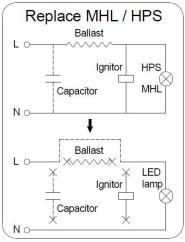
	Size	Qty / Carton	Net Weight / Carton	Gross Weight / Carton
Inner box	240*180*180 MM	1 PC	0.66 KG	0.84 KG
Outer box	560*255*385 MM	6 PCS	4.0 KG	6.1 KG



Notice For User

- Please turn off power before install or change assembly parts.
- ◆ The input voltage and lamps should be matched, after connecting the power line, please make sure the wiring section is insulated.
- Make sure to remove or bypass the ballast in the fixtures before install the lamps.
- ◆ Suitable for damp locations. Do not use with dimmers.
- ◆ Suitable for use in enclosed luminaires, min. lamp compartment dimensions: 400*200*200 MM.
- No-professionals, must not install and disassemble the lamps.





Trouble Shootings

Troubles	Check points	
Flickering of the light	Turn off the power and turn on again in 3 minutes. If same phenomena occur, then call agencies.	
Out of working	Please check the connection.	