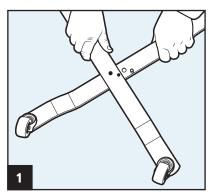
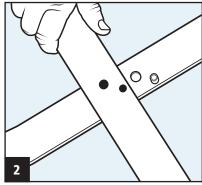
PIG Surgical Absorbent Mat Roll Dispenser

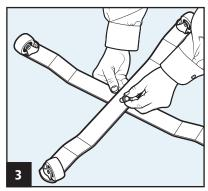
Instructions



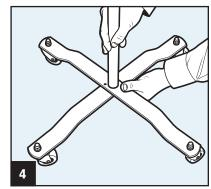
Step 1 - Cross bases to form an "X" with wheels facing up.



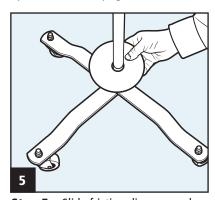
Step 2 - Align pin with pinhole to hold base in position.



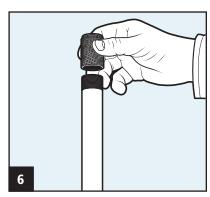
Step 3 - Insert bolt through both bases. Threads should be pointing up when base is upright.



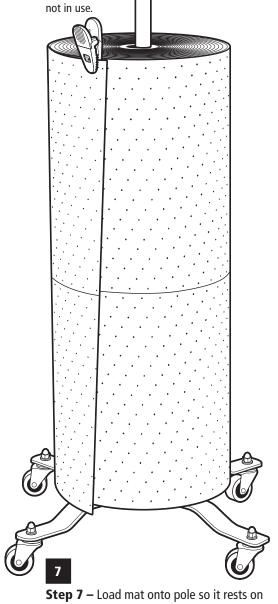
Step 4 – Screw either end of pole onto threaded end of bolt.



Step 5 – Slide friction disc over pole so it rests on the base.



Step 6 – Screw connector onto top of pole for a finished look.



Clip keeps mat from unfurling. Magnet sticks to pole when

the friction disc. Your PIG Mat is ready to roll!



newpig.com

North America: 1-800-468-4647 Europe: +31 (0)76 596 92 50 China: +86-21-400 921 5178

UK: 0800 919 900

Outside North America: +1-814-684-0101