# NT-300 & NT-2300 Series Single & Dual Circuit Track System & Accessories

#### PRODUCT DESCRIPTION

Low profile, extruded aluminum track with 20-Amp rated flat, solid integral conductors. Variety of connectors and accessory parts available.

Note: Nora Track is not approved for use with remote transformers. Low voltage fixtures required a transformer for each fixture, can be purchased as a separate item or a fixture with transformer included.

#### **CONSTRUCTION**

#### **Extrusion**

0.030 die cast aluminum construction with 0.045 PVC insulators holding 12-gauge flat conductor wiring. Polarity groove is located on face of track to indicate location of grounding conductor.

#### **Electrical**

Single circuit: 2400 watts.

Dual circuit: 4800 watts - 2400 maximum each circuit

120V 60Hz

#### **Polarity Groove**

Each track section includes a groove on the surface of the extrusion. This groove must be continous throughout the track run. Track heads also have a polarity groove, which must coincide with the track's polarity groove.

#### **Compatibility**

Nora track system is compatible with Halo, Catalina, Hampton Bay, Halo-Edison, or any other brand configured to Halo 3-wire track configuration.

Note: Wands and monopoint canopies are generally not compatible with other manufacturers.

### **Dimming**

Nora track may be dimmed with any approved incandescent, magnetic low voltage, or electronic low voltage controls, depending on the track fixtures being used. If using two dimming switches on NT-2300 two-circuit track, only apply a single phase neutral to the shared common wire on the track rail. Do not attempt to use 3-way or multi-phase neutral if dimming.

#### **Labels and Listings**

UL Listed for indoor, dry location



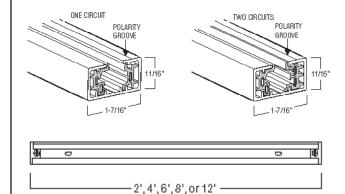
## **ENORALIGHTING.**

Type Project

Catalog No.

Lamp/Wattage

#### **DIMENSIONS**



Length: 2', 4', 6', 8', 12' Height: 11/16" Width: 1-7/16"

### Create a complete catalog number: Example: NT-302B

One-Circuit Track - select one from each column

One on our much conservation out of the conservation		
Length	Finish	
NT-301 = 2'	B = Black	
NT-302 = 4'	BZ = Bronze	
NT-303* = 6'	N = Natural Metal	
NT-304 = 8'	S = Silver	
NT-331** = 12'	W = White	

\* not available in Bronze \*\* not available in Bronze. Natural Metal Two-Circuit Track - select one from each column

Length	Finish	
NT-2302 = 4'	B = Black	
NT-2303 = 6'	S = Silver	
NT-2304 = 8'	W = White	
NT-2331^ = 12'		

^ not available in Silver

## **Track System Accesories**

One-Cir	cuit	Two-Ci	rcuit
NT-307	NT-315	NT-2307	NT-2315
NT-309	NT-316	NT-2309	NT-2316
NT-310	NT-321	NT-2310	NT-2321
NT-311	NT-328	NT-2311	NT-2328
NT-312	NT-348	NT-2312	NT-2348
NT-313	NT-352	NT-2313	NT-2352
NT-314	NT-358	NT-2314	NT-2358

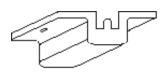


**Single Circuit Feed Connector for Track Systems** 

NT-307 - Floating Canopy Feed

NT-309 - Flexible Connector

NT-310 - Straight Connector



Connects track to existing outlet box anywhere along the track. Mounting hardware included.

Finishes: Black (B), Silver (S), White (W)

Connecting two tracks at any angle up to  $90^{\circ}$ . Can be used as a power feed. Add 7-1/2" to length.

To connect two track sections end to end. Cannot be used a power feed. Add 1/8" to

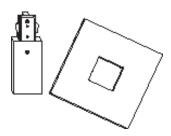
Finishes: Black (B), Silver (S), White (W)

Finishes: Black (B), Silver (S), White (W)



NT-312 - I-Connector

NT-313 - L-Connector

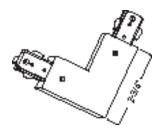


Live end to start a run with separate junction box cover. Mounting hardware included.

Finishes: Black (B), Silver (S), White (W) Canopy: 4-15/16" sq.

To connect two track sections together in a straight line. Add 4" to length, can be used as a power feed.

Finishes: Black (B), Silver (S), White (W)



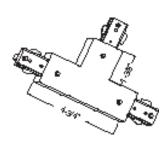
To connect two track sections at a 90° angle. Field adjustable for right or left polarity. Can be used as a power feed. Add 2-3/4" to

Finshes: Black (B), Silver (S), White (W)

NT-314 - T-Connector

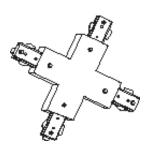
NT-315 - X-Connector

NT-316 - End Feed



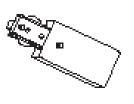
To connect three sections in a T configura-tion. Field adjustable for right or left polarity. Can be used as a power feed.

Finishes: Black (B), Silver (S), White (W)



To connect four track sections in a X configuartion. Can be used a power feed. Add 4" to length.

Finishes: Black (B), Silver (S), White (W)



To start a run. Add 2-3/4" to length.



**Single Circuit Feed Connector for Track Systems** NT-321 - Cord and Plug Set NT-328 - Live End Conduit Connector NT-348 - T-Bar Feed (Right Polarity)

NT-328/L - Live End Conduit Connector (Left Polarity) Accepts standard 1/2" trade-size conduit fiiting. Use with surface conduit feed. Live end feed with cord and 3-prong plug. To start a run on a T-Bar type ceiling. 10-Amp 12-foot ground cord. Mounting hardware included. Finishes: Black (B), Silver (S), White (W) Length of Cord: 12' Finishes: Black (B), Silver (S), White (W) Length: 4-1/4" Knockout: 7/8" Finishes: Black (B), Silver (S), White (W) Size: 4-1/4" sq. Depth: 1-1/8" NT-348/A - End Feed w/Current Limiter NT-352 - End Feed w/ attached Cover NT-358/A - In-Line Feed w/Current Limiter Energy code compliant with circuit breaker to limit the current load. Specify Amperage. Energy code compliant with circuit breaker to limit the current load. Specify Amperage. Live end to start a run with attached junction box cover. Mounting hardware included. Amperage: 1A, 2.5A, 5A, 7.5A, 10A, 12A, 14A Finishes: Black (B), Silver (S), White (W) Size: 4-1/2" sq. Depth: 1-1/2" Amperage: 1A, 2.5A, 5A, 7.5A, 10A, 12A, 14A Finishes: Black (B), Silver (S), White (W) Size: 4-1/2" sq. Depth: 1-1/2" Finishes: Black (B), Silver (S), White (W) Size: 4-3/16" x 4-1/8" NT-318 - Dead End Cap To end a run.

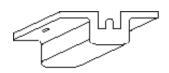


**Dual Circuit Feed Connector for Track Systems** 

NT-2307 - Floating Canopy Feed

NT-2309 - Flexible Connector

NT-2310 - Straight Connector



Connects track to existing outlet box anywhere along the track. Mounting hardware included.

Finishes: Black (B), Silver (S), White (W)

Connecting two tracks at any angle up to 90°. Can be used as a power feed. Add 7-1/2" to length.

To connect two track sections end to end. Cannot be used a power feed. Add 1/8" to length.

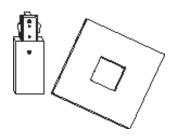
Finishes: Black (B), Silver (S), White (W) Finishes: Black (B), Silver (S), White (W)

NT-2311 - End Feed with Cover

NT-2312 - I-Connector

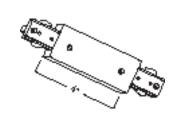
misnos. Black (b), onvoi (c), write (v)

NT-2313L - L-Connector Left Polarity NT-2313R - L-Connector Right Polarity



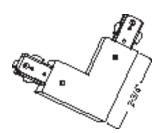
Live end to start a run with separate junction box cover. Mounting hardware included.

Finishes: Black (B), Silver (S), White (W) Canopy: 4-15/16" sq.



To connect two track sections together in a straight line. Add 4" to length, can be used as a power feed.

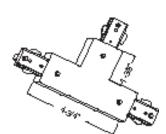
Finishes: Black (B), Silver (S), White (W)



To connect two track sections at a 90° angle. Field adjustable for right or left polarity. Can be used as a power feed. Add 2-3/4" to length.

Finshes: Black (B), Silver (S), White (W)

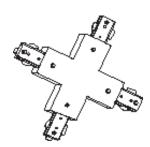
NT-2314L - T-Connector Left Polarity NT-2314R - T-Connector Right Polarity



To connect three sections in a T configuration. Field adjustable for right or left polarity. Can be used as a power feed.

Finishes: Black (B), Silver (S), White (W)

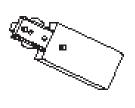
NT-2315 - X-Connector



To connect four track sections in a X configuartion. Can be used a power feed. Add 4" to length.

Finishes: Black (B), Silver (S), White (W)

NT-2316 - End Feed



To start a run. Add 2-3/4" to length.



**Dual Circuit Feed Connector for Track Systems** 

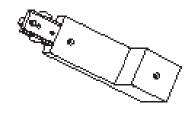
NT-2321 - Cord and Plug Set

Live end feed with cord and 3-prong plug. 10-Amp 12-foot ground cord.

Finishes: Black (B), Silver (S), White (W) Length of Cord: 12'

NT-2328 - Live End Conduit Connector (Right Polarity)

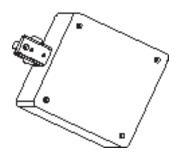
NT-2328/L - Live End Conduit Connector (Left Polarity)



Accepts standard 1/2" trade-size conduit fiiting. Use with surface conduit feed.

Finishes: Black (B), Silver (S), White (W) Length: 4-1/4" Knockout: 7/8"

NT-2348 - T-Bar Feed



To start a run on a T-Bar type ceiling. Mounting hardware included.

Finishes: Black (B), Silver (S), White (W) Size: 4-1/4" sq. Depth: 1-1/8"

NT-2348/A - End Feed w/Current Limiter


NT-2352 - End Feed w/ attached Cover

NT-2358/A - In-Line Feed w/Current Limiter



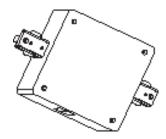
Energy code compliant with circuit breaker to limit the current load. Specify Amperage.

Amperage: 1A, 2.5A, 5A, 7.5A, 10A, 12A, 14A Finishes: Black (B), Silver (S), White (W) Size: 4-1/2" sq. Depth: 1-1/2"



Live end to start a run with attached junction box cover. Mounting hardware included.

Finishes: Black (B), Silver (S), White (W) Size: 4-3/16" x 4-1/8"



Energy code compliant with circuit breaker to limit the current load. Specify Amperage.

Amperage: 1A, 2.5A, 5A, 7.5A, 10A, 12A, 14A Finishes: Black (B), Silver (S), White (W) Size: 4-1/2" sq. Depth: 1-1/2"

NT-2318 - Dead End Cap



To end a run.





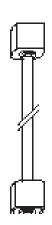
NT-305 - 18"	Pendant Assembly	Kit
NT-306 - 24"	Pendant Assembly Pendant Assembly	Kit
NT-336 - 36"	Pendant Assembly	Kit
<b>NT-329</b> - 48"	Pendant Assembly	Kit



Stems are 5/16" hollow rod with right hand screw threading. Kit includes stem, canopy, cover for back side of track and hardware. Minimum 2 pendants per track up to 4' track section or 1 per end then every 4' thereafter.

Finishes: Black (B), Silver (S), White (W)

NT-322 - 18" Extension Rod NT-323 - 24" Extension Rod NT-324 - 36" Extension Rod NT-325 - 48" Extension Rod



For use with line voltage track fixtures to extend track head or with low voltage NTL-2200 transformer and fixture combination.

Finishes: Black (B), Silver (S), White (W)

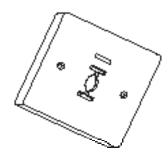




Non-electrical, for chain hung fixtures up to 30 lbs.

Finishes: Black (B), Silver (S), White (W)

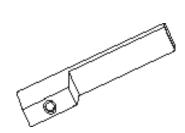
NT-319 - Monopoint Power Feed



For use with line voltage fixtures, NTH series. Mount to outlet box.

Finishes: Black (B), Silver (S), White (W) Size: 4-1/2" sq.

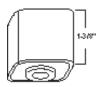
NT-326 - Wire Way Cover



Covers pendant mount lead on back side of track. Use one for each live end.

Finishes: Black (B), Silver (S), White (W) Length: 8-1/8" Width: 1-1/4"

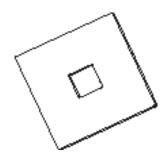
NT-317 - Track Adapter



For use with NRA-84 (black) or NRA-85 (white) strain relief for pendant cord fixtures (not included)

Finishes: Black (B), Silver (S), White (W)

NT-320 - Outlet Box Cover



For use with any electrical feed connectors.

Finshes: Black (B), Silver (S), White (W) Size: 4-15-16" sq.

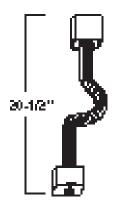
NT-327 - Outlet Adapter



Allows 3-prong power outlet on track



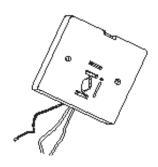
NT-330 - 18" Flexible Extension



Extends track head from track. For use only with NTL-2200 series or smaller weight track fixtures

Finishes: Black (B), Silver (S), White (W)

NT-337 - Monopoint Power Feed



For use with low voltage fixtures, NTL series. Must be used with NTL-2200 transformer.

Finishes: Black (B), Silver (S), White (W) Size: 5-5/16" sq. Depth: 7/16"

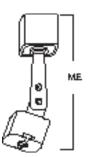
NRA-132/48 - 48" Replacement Stem NRA-132/72 - 72" Repalcement Stem NRA-132/96 - 96" Replacement Stem



To extend the track from ceiling in custom deisngs.

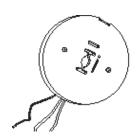
Finishes: Black (B), Silver (S), White (W)

NT-333 - Slope Adapter - for 3-wire track w/3-wire track head. ME 4-3/4" NT-333 - Slope Adapter - for 2-wire track w/3-wire track head. ME 4-3/4" NT-333 - Slope Adapter - for 3-wire track w/2-wire track head. ME 4-3/4"



Finishes: Black (B), Silver (S), White (W)

NT-347 - Monopoint with Integral Transformer



50W electronic transformer included in monopoint. Allows for one low voltage track NTL-2200 series track head. Mounts permanently to outlet box.

Finishes: Black (B), Silver (S), White (W) Size: 4-1/2" Dia. Depth: 1-1/8"

NT-349 - Slope Pendant Adapter



Allows pendant assembly kit (NT-305, NT-306, NT-336, NT-329) to hang straight down from sloped ceiling.

Finishes: Black (B), White (W)

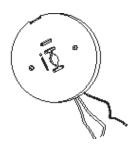
NT-355/8 - 96" Aircraft Cable Suspension Kit NT-355/20 - 240" Aircraft Cable Suspension Kit



Kits are available in 8' or 20' field adjustable steel cable. Coupler attaches to T-Bar mounting clip or stud that mounts to ceiling. T-Bar clip and hanger bolt are included with mounting hardware.

Finish: White (W)

NT-366 - Monopoint Power Feed



For use with line voltage fixture, NTH series. Mounts to outlet box.

Finshes: Black (B), White (W) Size: 4-15/16" Dia. Depth: 7/16"

NT-370 - Transformer with QuickJack



For use with NRS66 series QuickJack fixtures. Dimmable only with electronic low voltage dimming control.



<b>Suspension and Accessories</b>	for Track System	
NT-338 - Barn Door for R/PAR20	NT-339 - Barn Door for R/PAR30	NT-340 - Barn Door for R/PAR38
Flat back & round cylinder only.	Flat back & round cylinder only.	Flat back & round cylinder only.
Finish: Black (B)	Finish: Black (B)	Finish: Black (B)
NT-341 - Black Louver for R/PAR20	NT-342 - Black Louver for R/PAR30	NT-343 - Black Louver for R/PAR38
Must be used with NT-344 holder.	Must be used with NT-345 holder.	Must be used with NT-346 holder.
Finish: Black (B)	Finish: Black (B)	Finish: Black (B)
NT-344 - Holder for for R/PAR20	NT-345 - Holder for for R/PAR30	NT-346 - Holder for for R/PAR38
Flat back & round cylinder only.	Flat back & round cylinder only.	Flat back & round cylinder only.
Finish: Black (B)	Finish: Black (B)	Finish: Black (B)

NT-360 - MR16 Mesh Shield NT-361 - Flange/Ring Holder NT-361X - Mesh Shield & Ring NT-350 - Black Snoot NT-351 - Beam Concentrator Combination For use with MR16/FL lamp. Concentrates beam to produce well-defined round spot of lighting. Includes four round beam templates For use with NTL-217 or NTL-211. for choice of beam size. For use with NTL-215 Reduces glare and spill light. or NTL-2215. Finish: Black (B) Finish: Black (B) NT-362 - MR16 Honeycomb Louver NT-363 - MR16 Relamping Tool NT-365 - JC Frosted Lamp Shield Finish: Black (B) Diameter: 2' For use with European Collection. NRA-132/48 - 48" Pendant Stem NRA-132/72 - 72" Pendant Stem NRA-132/96 - 96" Pendant Stem NRA-84 - Strain Relief (Black) NRA-84S - Strain Relief (Silver) NRA-85 - Strain Relief (White) NRA-82 - Stem Coupler For use with NT-305 Pendant Assembly Kit, to extend the track. 5/16" hollow rod with Righthand screw threading. For use with NT-317. For connecting stems together. Finishes: Black (B), Silver (S), White (W) Finish: Black (B)



NGD-17 - MR16 Glass Shield NM-100/MR16 - 2" Glass Lens for MR16 NRS90-N20 - Suction Cup Lamp Changer For use with NTL-304, NT-305, NT-306. Factory installation required. Finishes: Blue (B), Clear (C), Frosted (F), Green (G), Linear (L), Pink (P), Red (R), Spread (S), Yellow (Y) Finishes: Amber (A), Blue (B), Frosted White (F), Green (G), Red (R) NT-374 - 4" Track Adapter Cover NT-376 - 6" Track Adapter Cover NT-364 - Clamp Adapter 10' Cord NT-364C - Clamp Adapter w/Curly Cord NT-332 - T-Bar Attachment Clip Attaches track to T-Bar ceiling. Add 15/16" Converts recessed housing to a monopoint for one track fixture, 75W max. Finishes: Black (B), White (W) Finishes: Black (B), Silver (S), White (W) Finishes: Black (B), White (W)