

Make: Ford


Model: 2021+ Bronco Sport (1.5L

Models)


Application: Skid Plate

PACKAGE CONTENTS						TOOLS
QTY		QTY		QTY		12mm Wrench/Socket
1	Skid Plate	2	M10 Flat Washer			13mm Wrench/Socket
2	M10 x 90mm Hex Head Bolt	2	M8 Flat Washer			14mm Wrench/Socket
2	5/8" Long Round Spacer (Wider)					17mm Wrench/Socket
2	M8 x 50mm Hex Head Bolt					
2	1.25" Long Round Spacer					

INSTALLATION INSTRUCTIONS



Locate and remove the (1) M8 Hex Head bolt & (1) M10 Hex Head bolt (rear) underneath the front of the vehicle. Passenger side shown.




Remove the same bolts on the driver side.

2



Carefully raise the plate against the vehicle, aligning the holes with the holes on the vehicle.



Place the 5/8" spacers between the rear-most holes on the skid plate and the chassis. Insert the new M10 Bolts into the holes and thread them into the chassis. Orientation: (1) M10 Bolt, (1) M10 Washer, skid plate, short spacer.

3

| 4



Place the 1.25" round spacers between the front holes on the skid plate and the chassis. Insert the new M8 Bolts into the front holes and thread them into the chassis. Orientation: (1) M8 Bolt, (1) M8 Washer, skid plate, long spacer.



Tighten all bolts.

5

Completed assembly shown.

6