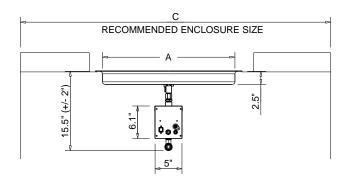
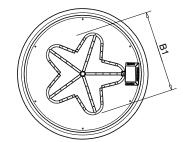


Hearth Products Controls Co CSA CERTIFIED-OUTDOOR USE ONLY

HEARTH PRODUCTS CONTROLS 3050 PLAINFIELD RD. KETTERING, OH 45432 TOLL FREE: 1-877-433-7001

PHONE: (937) 433-7000 FAX: (937) 433-0704 www.hpcfire.com



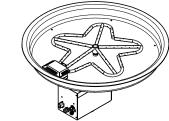


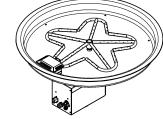
PENTA BURNER OPTION

FRONT ELEVATION

AVAILABLE IN 120VAC OR 24VAC

PART NUMBERS	STND	DIMENSION CHART		
PENTA BURNER	BTU	A"	B1"	C"
PENTA19 HWI	65K	19	12	54
PENTA25 HWI	125K	25	18	72
PENTA31 HWI	200K	31	24	72
PENTA37 HWI	250K	37	30	80
PENTA43 HWI	400K	43	36	90
ROUND BURNER		A"	B2"	C"
13SSHWI	90K	13	12	54
19SSHWI	90K	19	12	54
25SSHWI	150K	25	18	54
31SSHWI	250K	31	24	54
37SSHWI-HC	250K	37	30	72
43SSHWI-HC	400K	43	36	80





ISOMETRIC VIEW

1.3" LIP jee

SIDE ELEVATION

ROUND BURNER OPTION

Notes:

- 1. FOR USE WITH FIXED PIPING SYSTEMS ONLY.
- 2. NOT FOR USE WITH SMALL TANKS.
- 3. ALL ENCLOSURES REQUIRE 2 each 18 SQ/IN VENTS ON OPPOSING SIDES AND ADEQUATE DRAINAGE.
- 4. RESIDENTIAL GAS PRESSURE ONLY. (NG- 7.0" WC, LP- 11.0" WC)
 5. MODIFCATION OF PRODUCT WILL VOID ANY CERTIFICATION AND WARRANTY.
- 6. FOLLOW ALL MANUFACTURER INSTALLATION INSTRUCTIONS AND LOCAL CODES.
- 7. ALL DIMENSIONS ARE CONSIDERED TRUE AND REFLECT MANUFACTURER'S SPECIFICATIONS AS OF THE REVISION DATE.
- 8. DO NOT SCALE DRAWING.
- 9. THESE DRAWINGS ARE FOR SIZING AND PLANNING PURPOSES. ALL INFORMATION CONTAINED HEREIN WAS CURRENT AT THE TIME OF DEVELOPMENT. THE MANUFACTURE IS RESPONSIBLE FOR THE ACCURACY OF THE DRAWING.

 10. CONTRACTOR'S NOTE: FOR PRODUCT AND COMANY INFORMATION VISIT www.CADdetails.com/info
- REFERENCE NUMBER 771-012.



HWI FIRE PIT INSERT

HWI BOWL ROUND PAN - FLAME SENSING WITH ELECTRONIC HOT WIRE IGNITION

771-012 REVISION DATE 04/20/2015