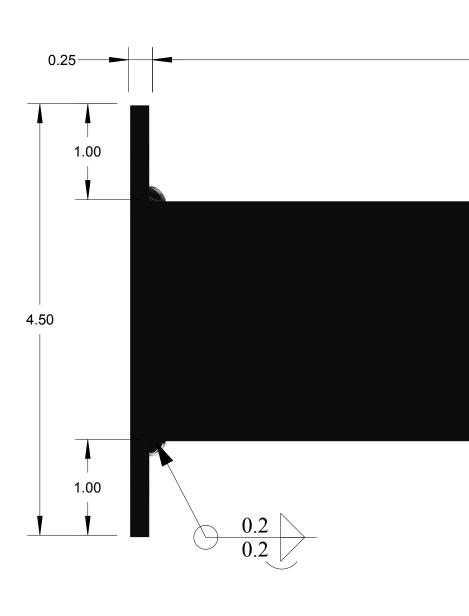
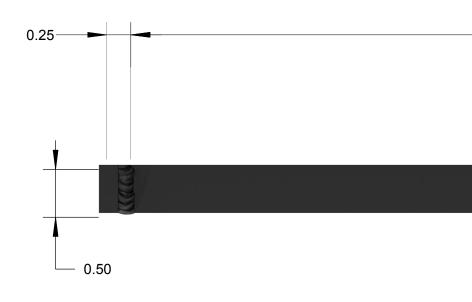
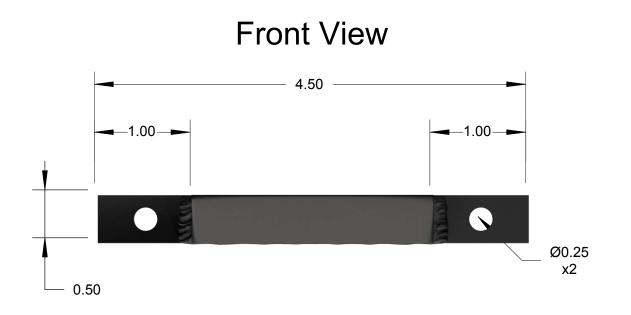
NOTES: UNLESS OTHERWISE SPECIFIED

- ALL DIMENSIONS ARE THEORETICALLY SHARP.
  REMOVE BURRS AND BREAK ALL SHARP EDGES .03 MAX.
- 3. ALL DIMENSIONS ARE IN INCHES UNLESS OTHERWISE STATED.
- PARTS SHALL BE FREE OF GREASE AND CUTTING FLUID.
  COATED WITH BLACK RUST INHIBITOR FINISH.







С

В

А

D

Configuration Table Model Length 14" **IS-14** 16" IS-16 18" **IS-18 IS-20** 20" IS-22 22" IS-24 24" IS-26 26" IS-28 28" IS-30 30" IS-32 32" IS-34 34" IS-36 36" IS-38 38" IS-40 40" 42" IS-42 IS-44 44" IS-46 46" IS-48 48" **IS-50** 50" 52" IS-52 54" IS-54

8

7

6



## Top View

[See Configuration Table]



## Side View

[See Configuration Table]



UNLESS OTHERWISE SPECIFIED DIMENSIONS ARE IN INCHES TOLERANCES ARE:  $.XX = .01 XX^{\circ} = 1^{\circ}$ .XXX = .005 ELECTRONIC DIAGRAMS

