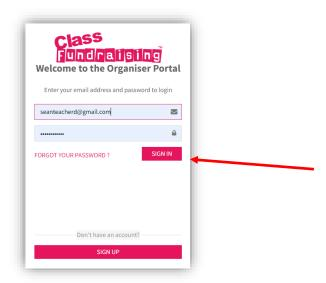
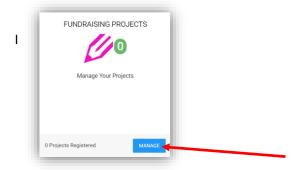


Register for the Fundraising Project – Existing Organiser

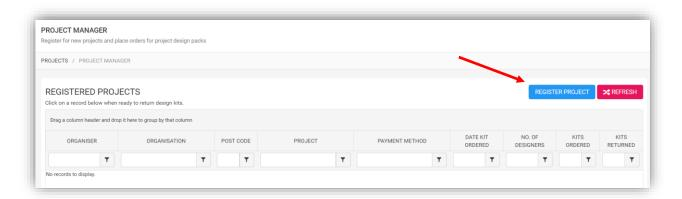
Sign into Class Hub www.myfundraisinghub.com



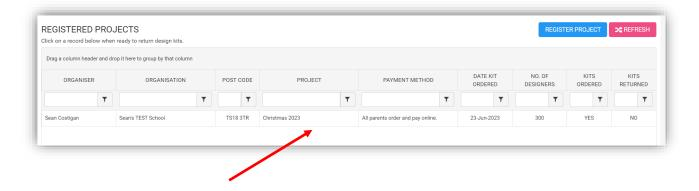
Click 'Manage' on the Fundraising projects tile.



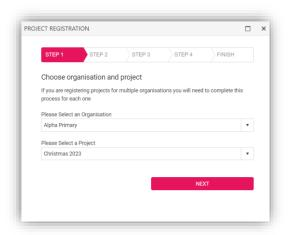
Click on 'Register Project'



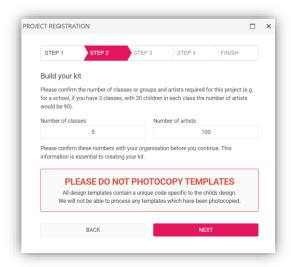
Select Christmas 2023 and follow the simple steps. Once you have registered you will see it drop into the table below.



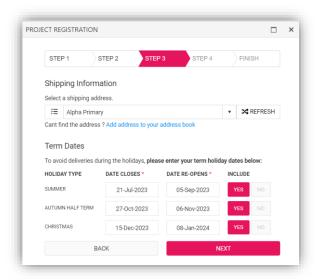
Select your organisation and the project you are registering for



Input the number of classes and the total number of children participating – You can add a few extra's to be safe at this stage. In the example below there are 5 classes of 20 so 100 artists in total.




It is also really important you give us your term dates for 2023 so we can manage your deliveries – If you are an organisation that does not close such as a nursery then toggle the switch to no. If you are a school it is very important we get these dates.



Carefully check the details you have entered and tick the box and proceed.



You will then get confirmation that your registration has been successful.



The design pack is then sent. This pack contains full instructions on how to complete the project. Design packs will be sent out early September and any registrations after 1st September will receive design packs within 7 days.



If you need any further help we have a dedicated email address for organisers this year organiser@classfundraising.co.uk or call us on 01642 525129 which is our dedicated organiser hotline