| ten | n | # | |
|-----|---|-----|--|
| Qty | # | ŧ _ | |
| Jor | | | |

Project # ___

PARTS & LABOR



GRIDDLE DCGMA12



| GRIDDLE | DIMENSION | | | |
|---------|-----------|--------|-----------|--|
| MODEL | Width | Depth | Height | |
| DCGMA12 | 12 in | 33 1/2 | 15 1/4 in | |

PRODUCT DESCRIPTION

Oil Tray

 $+^+$ Stainless steel exterior and interior.

30,000 BTU Burners per 12" section with standby pilots.

- Independent manual controls every 12".
 - Heavy duty 1" thick polished steel griddle plate.
- Each griddle is shipped with Standard Natural Gas, LP conversion kit.
 - Adjustable, stainless steel legs standard.
- Full length seamless drip pan, easy to remove and clean.

HIGH QUALITY STAINLESS STEEL & ROBUST DESIGN * All measures are presented in Inches

}-

1-800-931-8628
O info@dukersusa.com
www.DukersUSA.com

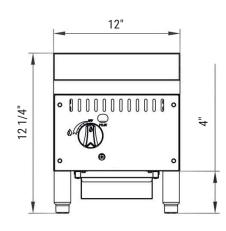


Los Angeles | San Francisco | Dallas Houston | Florida | Chicago | New Jersey

DETAILS & SPECIFICATIONS

GRIDDLE DCGMA12

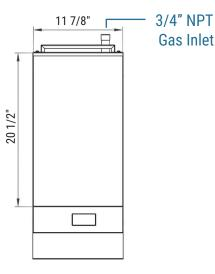
Front View



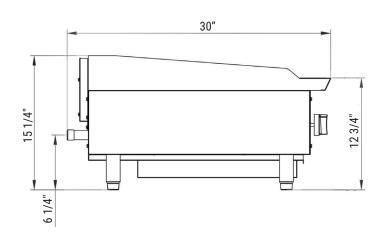
| DOOMIATZ | | | | |
|---------------|------------------------------|--|--|--|
| GAS SOURCE | NG/Propane | | | |
| WORK AREA | 11.85" x 20.50" | | | |
| BURNER | 1 count | | | |
| SINGLE BURNER | 29000 BTU/H | | | |
| COMBINED | 29000 BTU/H | | | |
| GAS PRESSURE | NG: 4 "WC Propane: 10 "WC | | | |
| NOZZLE | NG: 37# Propane: 51# | | | |
| | | | | |

DCGMA12

Top View



Side View









| Model | Packaging Dimensions (inches) | | | Net Weight | Ship Weight |
|---------|-------------------------------|---------|---------|------------|-------------|
| Model | W | D | Н | (lbs) | (lbs) |
| DCGMA12 | 14 1/8" | 36 1/4" | 18 7/8" | 165 | 180 |



Los Angeles | San Francisco | Dallas Houston | Florida | Chicago | New Jersey

Solution 1-800-931-8628 www.DukersUSA.com