

1.0 Reference a	nd Address							
Report Number	220401248SHA-001	Original Issued:	28-Jun-2022	Revised: None				
Standard(s)	Electric Fans [UL 507:2017 Ed.10+R:27May2020] Fans and Ventilators [CSA C22.2#113:2018 Ed.11]							
Applicant	Dongguan PureMate Ltd.	-	Manufacturer	Dongguan PureMate Technology Co., Ltd.				
Address	Building No.4, Haiyor Park, Xiawei Shenwo Zhutang Village, Fen Dongguan City, Guar	o Industrial Zone, ggang Town,	Address	Building No.4, Haiyong Technology Park, Xiawei Shenwo Industrial Zone, Zhutang Village, Fenggang Town, Dongguan City, Guangdong Province				
Country	China		Country	China				
Contact	Chuck Wang		Contact	Chuck Wang				
Phone	+86-15218923240		Phone	+86-15218923240				
FAX	NA		FAX	NA				
Email	wangningchuan@pu	remate.cn	Email	wangningchuan@puremate.cn				

Page 1 of 38

This report is for the exclusive use of Intertek's Client and is provided pursuant to the agreement between Intertek and its Client. Intertek's responsibility and liability are limited to the terms and conditions of the agreement. Intertek assumes no liability to any party, other than to the Client in accordance with the agreement, for any loss, expense or damage occasioned by the use of this report. Only the Client is authorized to permit copying or distribution of this report and then only in its entirety. Any use of the Intertek name or one of its marks for the sale or advertisement of the tested material, product or service must first be approved in writing by Intertek. The observations and test results in this report are relevant only to the sample tested. This report by itself does not imply that the material, product, or service is or has ever been under an Intertek certification program.

2.0 Product Des	2.0 Product Description							
Product	Air Purifier							
Brand name	PureMate							
Description	The product covered by this report is air purifier intended for household and indoor use only. It cleans the air by means of carbon pre-filter and HEPA filter. It is connected to the power supply through a detachable supply cord set.							
Models	PM1891B							
Model Similarity	N/A							
Ratings	120V, 60Hz, 1.4A, 110W							
Other Ratings	N/A							

Photo 1 - Front view



Photo 2 -Side view



Photo 3 - Rear view



Photo 4 - Side view



Photo 5 - Internal view with filter removed



Photo 6 - Top view



Photo 7 - Bottom view




Photo 8 - Appliance inlet view



Photo 9 - Internal view



Photo 10 - Internal view



Photo 11 - PCB of keyboard view




Photo 12 - PCB of keyboard view




Photo 13 - Internal view



Photo 14 - Internal view



Photo 15 - Internal view



Photo 16 - Internal view



Photo 17 - Internal view



Photo 18 - Internal view of PCB box



Photo 19 - Front view of main PCB




Photo 20 - Rear view of main PCB




Photo 21 - Control PCB view



Photo 22 - Control PCB view




Photo 23 - Internal view



Photo 24 - Internal view





Photo 25 - Internal view



Photo 26 - Fan motor view



4.0	Critic	al Components	6			
Photo #	Item no.1	Name	Manufacturer/ trademark ²	Type / model ²	Technical data and securement means	Mark(s) of conformity
				PA-757(+)	ABS, HB, HWI 4, HAI 0, RTI 80, Min. thk.: 2.8mm.	cURus
			CHI MEI CORPORATION (E56070)	PA-765(+)	ABS, V-0, HWI 2, HAI 0, RTI 80, Min. thk.: 2.8mm.	cURus
				PW-957(+)(f1)	ASA, V-0, HWI 3, HAI 0, RTI 50, Min. thk.: 2.8mm.	cURus
			FORMOSA CHEMICALS & FIBRE CORP	AG15A1	ABS, HB, HWI 4, HAI 0, RTI 85, Min. thk.: 2.8mm.	cURus
1	1	Enclosure	PLASTICS DIV (E162823)	WF3301(f1)	ABS, HB, HWI 4, HAI 0, RTI 50, Min. thk.: 2.8mm.	cURus
			KINGFA SCI & TECH CO LTD	PA66- RNG00(r4)(##) (f1)	PA66, V-0, HWI 4, HAI 0, RTI 110, Min. thk.: 2.8mm.	cURus
			(E171666)		PA66, V-0, HWI 3, HAI 0, RTI 65, Min. thk.: 2.8mm.	cURus
			SHENZHEN FUHENG NEW MATERIAL CO LTD(E234833)	HIPS-568	PS, HB, RTI 50, Min. thk.:2.8mm.	cURus
				PA-757(+)	ABS, HB, HWI 4, HAI 0, RTI 80, Min. thk.: 2.5mm.	cURus
			CHI MEI CORPORATION (E56070)	PA-765(+)	ABS, V-0, HWI 2, HAI 0, RTI 80, Min. thk.: 2.5mm.	cURus
			()	PW-957(+)(f1)	ASA, V-0, HWI 3, HAI 0, RTI 50, Min. thk.: 2.5mm.	cURus
			FORMOSA CHEMICALS &	AG15A1	ABS, HB, HWI 4, HAI 0, RTI 85, Min. thk.: 2.8mm.	cURus
5	2	Fan guard	FIBRE CORP PLASTICS DIV (E162823)	WF3301(f1)	ABS, HB, HWI 4, HAI 0, RTI 50, Min. thk.: 2.8mm.	cURus
			KINGFA SCI & TECH CO LTD	PA66- RNG00(r4)(##) (f1)	PA66, V-0, HWI 4, HAI 0, RTI 110 Min. thk.: 2.8mm.	cURus
			(E171666)	PA66-RG(00)1	PA66, V-0, HWI 3, HAI 0, RTI 65, Min. thk.: 2.8mm.	cURus
			SHENZHEN FUHENG NEW MATERIAL CO LTD(E234833)	HIPS-568	PS, HB, RTI 50, Min. thk.:2.8mm.	cURus

4.0	Critic	al Components	5			
Photo #	Item no.1	Name	Manufacturer/ trademark ²	Type / model ²	Technical data and securement means	Mark(s) of conformity
			NEW SQUARE CO LTD (E140081)	SPT-2	300V, 2X18AWG, 105°C.	cURus
7	3	Supply cord	DONG GUAN CHUANG XU WIRE CO.LTD (E497540)	SPT-2	300V, 2X18AWG, 105°C.	cURus
			NEW SQUARE CO LTD (E138787)	NS-2P	1-15P, 125V, 10A.	cURus
7	4	Plug	DONG GUAN CHUANG XU WIRE CO.LTD (E498216)	CX-01	1-15P, 125V, 10A.	cURus
7	5	5 Connector	NEW SQUARE CO LTD (E138787)	NS-18B	125V, 10A	cURus
	Ū		Dong guan Chuang Xu Wire Co.Ltd (E498216)	CX-23	125V, 7A	cURus
8	6	Appliance inlet	ZHE JIANG BEI ER JIA ELECTRONIC CO LTD (E225980)	ST-A03-004	250V, 2.5A	cURus
		,	Dongguan Huaconn Electronics Co Ltd (E340249)	HC-88	125V, 8A	cURus
9	7	Tubing	GUANGZHOU KAIHENG NEW MATERIAL CO LTD (E321827)	K-102	600V, 125°C, VW-1	cURus
			Various	Various	600V, 125°C, VW-1	cURus
9	8	Internal wire	Various	1015	18AWG, VW-1, 600V, 105°C.	cURus
			CHI MEI CORPORATION (E56070)	PA-765(+)	ABS, 5VA, HWI 2, HAI 0, RTI 80, Min. thk.: 2.3mm.	cURus
13	9	PWB box	ASCEND PERFORMANCE MATERIALS, LLC (E70062)	FR350J (e)	PA66, 5VA, HWI 0, HAI 0, RTI 65, Min. thk.: 2.3mm.	cURus

4.0	Critic	al Components	5			
Photo #	ltem no. ¹	Name	Manufacturer/ trademark ²	Type / model ²	Technical data and securement means	Mark(s) of conformity
18	10	Terminal connector with sleeving	POWER ACT ENTERPRISES LTD (E203154)	LS1890802	Suitable for wire sized #18- 22AWG. For mating tab with 0.8mm thick, 4.8mm width. Protected by the sleeving, Model Series FP by FOSHAN FANGPU DIPPING TECHNOLOGY CO LTD (E185679), rated 600V, 105°C, VW-1; Model DF(D)250- 3.5 by YUEQING TIANDA ELECTRONIC SHEATH CO LTD (E233894), rated 600V, 90°C, VW-1.	cURus
	19 11 Optocoupler (PC1-PC7)		EVERLIGHT ELECTRONICS CO LTD (E214129)		5000V, Reinforced insulation	cURus
19			SHARP CORP ELECTRONIC COMPONENTS AND DEVICES BU (E64380)	PC817	5000V, Reinforced insulation	cURus
			LITE-ON TECHNOLOGY CORP (E113898)	LTV-817	5000V, Reinforced insulation	cURus
19	12	Quick connector	ZHEJIANG KUAILI ELECTRONICS CO LTD (E307817)	KLVH3.96	Suitable fo 18~22AWG.	cURus
10		Varistor (VR1,	SHANTOU HIGH- NEW TECHNOLOGY DEVELOPMNT ZONE SONGTIAN ENTERPRISE CO LTD (E330837)	10D271K	270V, 125°C.	cURus
13		VR2, VR3)	THINKING ELECTRONIC INDUSTRIAL CO LTD (E314979)	TVR10271	270V, 125°C.	cURus
			CERGLASS MFG INC (E317616)	10D271K	270V, 125°C.	cURus

4.0	Critic	al Components	5			
Photo #	ltem no.1	Name	Manufacturer/ trademark ²	Type / model ²	Technical data and securement means	Mark(s) of conformity
			SHANTOU HIGHNEW TECHNOLOGY DEVELOPMNT ZONE SONGTIAN ENTERPRISE CO LTD (E208107)	CD	Min.400V, 2200pF, 125°C, type Y1	cURus
19	14	Y capacitor (CY3, CY4)	JYH HSU (JEC) ELECTRONICS LTD	JY	Min.300V, 2200pF, 125°C, type Y1	cURus
			(E356696)	JD	Min.400V, 2200pF, 125°C, type Y1	cURus
			SUCCESS ELECTRONICS CO LTD (E114280)	SE	Min.250V, 2200pF, 125°C, type Y1	cURus
			DAIN ELECTRONICS CO LTD (E147776)	MPX	Min.275V, 0.47μF, X2 type, 100 or 110°C.	cURus
			WINDAY ELECTRONIC (DONG GUAN) CO LTD (E302125)	MPX	Min.275V, 0.47µF, X2 type, 100 or 110°C.	cURus
19	15	X-capacitor (CZ2)	GUANGDONG FENGMING ELECTRONIC TECH CO LTD (E345487)	MKP-X2	Min.275V, 0.47µF, X2 type, 105°C.	cURus
			SHANTOU HIGH- NEW TECHNOLOGY DEVELOPMNT ZONE SONGTIAN ENTERPRISE CO LTD (E208107)	MPX	Min.275V, 0.47µF, X2 type, 110°C.	cURus
19	16	Line-Filter (LF1, LF2)	Foshan Shunde Qiaojing Electronics Co., Ltd.	LK	30mH for LF1, 3mH for LF2.	NR

4.0	Critic	al Components	3			
Photo #	Item no.1	Name	Manufacturer/ trademark ²	Type / model ²	Technical data and securement means	Mark(s) of conformity
			DAIN ELECTRONICS CO LTD (E147776)	MPX	Min.275V, 0.1μF, X2 type, 100 or 110°C.	cURus
			WINDAY ELECTRONIC (DONG GUAN) CO LTD (E302125)	MPX	Min.275V, 0.1μF, X2 type, 100 or 110°C.	cURus
19	17	X-capacitor (CZ1)	GUANGDONG FENGMING ELECTRONIC TECH CO LTD (E345487)	МКР-Х2	Min.275V, 0.1µF, X2 type, 105°C.	cURus
			SHANTOU HIGH- NEW TECHNOLOGY DEVELOPMNT ZONE SONGTIAN ENTERPRISE CO LTD (E208107)	MPX	Min.275V, 0.1μF, X2 type, 110°C.	cURus
19	18	Fuse	XC ELECTRONIC (SHENZHEN) CORP LTD (E249609)	3Т	250V, 3.15A.	cURus
19	10	ruse	SHENZHEN LANSON ELECTRONICS CO LTD (E221465)	ЗК	250V, 3.15A.	cURus
	19 19 ^Y capacitor (CY1, CY2)		SHANTOU HIGHNEW TECHNOLOGY DEVELOPMNT ZONE SONGTIAN ENTERPRISE CO LTD (E208107)	CD	Min.400V, 4700pF, 125°C, type Y1	cURus
19			JYH HSU (JEC) ELECTRONICS LTD	JY	Min.300V, 4700pF, 125°C, type Y1	cURus
		(E356696)		JD	Min.400V, 4700pF, 125°C, type Y1	cURus
			SUCCESS ELECTRONICS CO LTD (E114280)	SE	Min.250V, 4700pF, 125°C, type Y1	cURus

4.0	Critic	al Components	i			
Photo #	Item no.1	Name	Manufacturer/ trademark ²	Type / model ²	Technical data and securement means	Mark(s) of conformity ³
19	20	Switching transformer	FOSHAN CITY SHUNDE DISTRICT QIAOJING ELECTRONIC CO LTD	EF20	1.5mH, Class F.	See 5.0
			SHENZHEN HENGSIDA INDUSTRY CO LTD	EF20	1.5mH, Class B.	See 5.0
			HUNG HING ELECTRONICS CO LTD (E327405)	HH-05	V-0, 130°C, min. thk.: 1.5mm.	cURus
20	21	PWB	GOFORTUNE TECHNOLOGIES INDUSTRIAL CO LTD (E246338)	GF-01	V-0, 130°C, min. thk.: 1.5mm.	cURus
			SHENZHEN FUXIANG TECHNOLOGY CO LTD TECHNOLOGY CORP (E302652)	FX-1	V-0, 130°C, min. thk.: 1.5mm.	cURus
			CHI MEI	PA-757(+)	ABS, HB, HWI 4, HAI 0, RTI 80, Min. thk.: 2.8mm.	cURus
				PA-765(+)	ABS, V-0, HWI 2, HAI 0, RTI 80, Min. thk.: 2.8mm.	cURus
				PW-957(+)(f1)	ASA, V-0, HWI 3, HAI 0, RTI 50, Min. thk.: 2.8mm.	cURus
			FORMOSA CHEMICALS & FIBRE CORP	AG15A1	ABS, HB, HWI 4, HAI 0, RTI 85, Min. thk.: 2.8mm.	cURus
24	22	Fan wheel	PLASTICS DIV (E162823)	WF3301(f1)	ABS, HB, HWI 4, HAI 0, RTI 50, Min. thk.: 2.8mm.	cURus
			KINGFA SCI & TECH CO LTD	PA66- RNG00(r4)(##) (f1)	PA66, V-0, HWI 4, HAI 0, RTI 110, Min. thk.: 2.8mm.	cURus
			(E171666)	PA66-RG(00)1	PA66, V-0, HWI 3, HAI 0, RTI 65, Min. thk.: 2.8mm.	cURus
			SHENZHEN FUHENG NEW MATERIAL CO LTD(E234833)	HIPS-568	PS, HB, RTI 50, Min. thk.:2.8mm.	cURus
26	23	Fan motor	WOLONG ELECTRIC (JINAN) MOTOR CO LTD	WZD-A01030D- 03B/04B	DC155V, 0.43A, 30W, Shown as Class B on label, tested as Class A. Fixed on frame by screws.	See 5.0

4.0	4.0 Critical Components								
Photo #	Item no.1	Namo	Manufacturer/ trademark ²	Type / model ²	Technical data and securement means	Mark(s) of conformity ³			
1	24	Marking (not shown)	Various	Various	Rated max.60-80°C, suitable for being affixed to ABS material	cURus			
NOT	NOTES:								

1) Not all item numbers are indicated (called out) in the photos, as their location is obvious.

2) "Various" means any type, from any manufacturer that complies with the "Technical data and securement means" and meets the "Mark(s) of conformity" can be used.

3) Indicates specific marks to be verified, which assures the agreed level of surveillance for the component. "NR" - indicates Unlisted and only visual examination is necessary. "See 5.0" indicates Unlisted components or assemblies to be evaluated periodically refer to section 5.0 for details.

5.0 Critical Unlisted CEC Components

INSULAT	ED COIL									
Photo #	Item no.	Name			Manufact	turer/Trade	emark	Type / mo	odel	
19	20	Switching	transformer		DISTRIC	FOSHAN CITY SHUNDE DISTRICT QIAOJING ELECTRONIC CO LTD		EF20		
Electrical	Rating:	1.5mH						Insulation	class F	
	ent Standar	d used:		2018 Ed.7+R .2#223:2015		19				
MATERIA										
Compone	ent	Manufact		Type/model		Dimensio	ns/thickne	ess/assem	bly information	n
Insulation system		LTD	Т	QJ-155		Class 155. E365880				
WINDING	G(S) RESIS	STANCE								
Winding Designati	on	-	Size m)	Wire Type		Turns	Volts	Amps	DC resista (Ω) +/- 10	
	V1	,	.25	2UE	W	126	/	/	1.24	
Ν	13	Ф0	.35	TEX	-E	11	/	/	0.36	
Ν	V 4	Φ().4	TEX	-E	9	/	/	0.30	
Ν	V 6	Ф0	.16	2UE'	W	30	/	/	0.76	
١	17	Ф0	.16	2UE'	W	26	/	/	0.58	
VERIFIC	ATION PR	OCESS								
Frequen cy:	Annual		Test Site:	CEC				r of sample	es to test: 1	
	Test Name	9				Test Para	meters			
Winding r	resistance					stance per				
				Apply voltage)	Test Voltage		Test Tin	ne
Dielectric	Strength			Primary t			1240V		60s	
	Dielectric Strength			Primary to s			1240V		60s	
				Secondary	to core		500V		60s	

5.0 Critical Unlisted CEC Components

INSULAT	ED COIL									
Photo #	Item no.	Name			Manufac	Manufacturer/Trademark Type / model				
19	20	Switching	g transform	ner	-	SHENZHEN HENGSIDA INDUSTRY CO LTD			EF20	
Electrical	Rating:	1.5mH						Insulation	class	В
Compone	ent Standar	rd used:		2018 Ed.7+R 2.2#223:2015		19				
MATERIA	LS LIST									
Compone	ent	Manufact	urer	Type/model		Dimensio	ns/thickne	ess/assem	bly inforn	nation
Insulation system		SHENZH HENGSII INDUSTF LTD	DA	P.D.George/Ripley B-19		Class 130. E240087				
WINDING	S(S) RESIS	STANCE								
Winding Designati	on	-	e Size im)	Wire Type		Turns	Volts	Amps		sistance /- 10%:
	1	· ·).25	2UEW		126	/	/	1	.22
Ν	2	Ф0	.35	TEX	-E	11	/	/	0	.38
Ν	13	Φ(0.4	TEX	-E	9	/	/	0	.34
	4).16	2UE		30	/	/	0	.80
	15).16	2UE	W	26	/	/	0	.62
VERIFIC/	ATION PR	OCESS								
Frequen cy:	Annual		Test Site:	CEC			Number of samples to test: 1			: 1
	Test Name	9				Test Para	meters			
Winding resistance See resistance per winding above.										
				Apply voltage	e Betweer	1		/oltage		t Time
Dielectric	Strength			Primary t				40V		60s
2101000110	Dielectric Strength			Primary to s	,		1240V			60s
				Secondary	/ to core		50	V0V	6	60s

E 0 0	al m!!-+-		•				
5.0 Critic		d CEC Component	S				
		Name		Manufact	urer/Trademark	Type / model	
26	23	Fan motor		WOLONG ELECTRIC (JINAN) MOTOR CO LTD		WZD-A01030D-03B/04B	
Electrical	Rating:	DC155V, 0.43A, 30	W			Insulation class A	
Compone	ent Standar	UL 1004-	1:2012 Ed.2+		2020; UL 1004-2:20 CSA C22,2#100:201	14 Ed.2+R:28Feb2020	
MATERIA							
Compone	ent	Manufacturer	Type/model		Dimensions/thickne	ess/assembly information	
Stator		SHAOXING GOLDIDEA PLASTIC & ELECTRIC APPLIANCE CO LTD	SL880		Outer dia. 92mm, thk.: 42mm.		
Rotor		HENGDIAN GROUP DMEGC MAGNETICS CO LTD	Y30H-2		Outer dia. 50.4mm, thk.: 21.5mm.		
Enclosure		JIANGYIN LONGSHAN SYNTHETIC MATERIAL CO LTD	PBT 5303 G10		PBT, V-0, HAI 4, HWI 0, RTI 120, min. thk.: 0.6mm. E186809		
Winding		ZHEJIANG GRANDWALL ELECTRIC SCIENCE & TECHNOLOG CO LTD	QA-x/155		Class155. E206121		
Slot liner		JIANGYIN LONGSHAN SYNTHETIC MATERIAL CO LTD	PBT 5202 G	(XX)	PBT, HB, RTI 75, min. thk.: 0.8-0.9mm. E186809		
Slot liner		JIANGYIN LONGSHAN SYNTHETIC MATERIAL CO LTD	PBT 5202 G	(XX)	PBT, HB, RTI 75, r E186809	nin. thk.: 0.8-0.9mm.	
Lead wire		GUANGZHOU KAIHENG ENTERPRISE GROUP	1430		300V, 22AWG, 105	5°C, VW-1. E248582	
		Various	1430		300V, 22AWG, 105°C, VW-1.		

5.0 Critical Unlisted CEC Components							
WINDING(S) RESISTANCE Winding Wire Size Winding DC resistance							DC resistance
Winding Designation	(mn		Wire Type	Turns	Volts	Amps	(Ω) +/- 10%:
Any two terminals between U, V or Φ W		.3	QA-x/155	400	/	/	47.1
VERIFICATION PROCESS							
Frequen cy: Annual	al Test Site: CEC				Numbe	r of sample	es to test: 1
Test Name		Test Parameters					
Winding resistance See resistance per winding above.							
Dielectric Strength		Apply voltage Between			Test V	/oltage	Test Time
		Winding to core			100	700 V	60s

6.0 Critical Features

<u>Recognized Component</u> - A component part, which has been previously evaluated by an accredited certification body with restrictions and must be evaluated as part of the basic product considering the restrictions as specified by the Conditions of Acceptability.

<u>Listed Component</u> - A component part, which has been previously Listed or Certified by an accredited Certification Organization with no restrictions and is used in the intended application within its ratings.

<u>Unlisted Component</u> - A part that has not been previously evaluated to the appropriate designated component standard. It may also be a Listed or Recognized component that is being used outside of its evaluated Listing or component recognition.

<u>Critical Features/Components</u> - An essential part, material, subassembly, system, software, or accessory of a product that has a direct bearing on the product's conformance to applicable requirements of the product standard.

<u>Construction Details</u> - For specific construction details, reference should be made to the photographs and descriptions. All dimensions are approximate unless specified as exact or within a tolerance. In addition to the specific construction details described in this Report, the following general requirements also apply.

- 1. <u>Spacing</u> In primary circuits, 2.4 mm minimum spacing are maintained through air and over surfaces of insulating material between current-carrying parts of opposite polarity and 2.4 mm minimum between such current-carrying parts and dead-metal parts or low voltage isolated circuits.
- 2. <u>Mechanical Assembly</u> Components such as switches, fuseholders, connectors, wiring terminals and display lamps are mounted and prevented from shifting or rotating by the use of lockwashers, starwashers, or other mounting format that prevents turning of the component.
- 3. <u>Corrosion Protection</u> All ferrous metal parts are protected against corrosion by painting, plating or the equivalent.
- 4. <u>Accessibility of Live Parts</u> All uninsulated live parts in primary circuitry are housed within a non-metallic enclosure constructed with no openings other than those specifically described in Sections 4 and 5.
- 5. <u>Grounding</u> This product is not provided with a means of grounding as it is not required to be grounded since the product is a portable appliance rated 120V.
- 6. <u>Polarized Connection</u> This product is provided with a polarized power supply connection. All single pole switches and fuses are connected only to the ungrounded supply circuit conductor.
- 7. Internal Wiring Internal wiring is routed away from sharp or moving parts. Internal wiring leads terminating in soldered connections are made mechanically secure prior to soldering. Recognized Component separable (quick disconnect) connectors of the positive detent type, closed loop connectors, or other types specifically described in the text of this report are also acceptable as internal wiring terminals. At points where internal wiring passes through metal walls or partitions, the wiring insulation is protected against abrasion or damage by plastic bushings or grommets. All wiring is minimum 22AWG, with a minimum rating of 300V, 105°C.

8. Schematics - N/A

9. <u>Markings</u> - The product is marked on a labeling system as described in item No. 24 of Section 4.0 as follows:

brand name, model number, date of manufacturer, electrical ratings.


10. Cautionary Markings - N/A

11. <u>Installation, Operating and Safety Instructions</u> - Instructions for installation and use of this product are provided by the manufacturer. Refer to Illustration No. 1-1c for details. Only representative pages are pasted.

Page 28 of 38

7.0 Illustrations

Illustration 1 - Manual



7.0 Illustrations

Illustration 1a - Manual

目录	
Packing List 1	
Technical Specifications 1	
Safety Precautions 2	
Product Components 3	
Touch Button 4	
Product Features 5	
Instructions for Use 6–7	
Button Operation 8	
Change of Sensors – – – – – – – – – – – – – – 9	
Cleaning and Maintenance 10	
Change of Filter – – – – – – – – – – – – – – – – – 11	
FAQ & Solutions 12	
Warranty 12	

7.0 Illustrations

Illustration 1b - Manual

To ensure safe use of the machine, please read the following safety instructions carefully before use.

1.Please insert the power cord of the machine into the proper power socket.

2. For best results, please place the air purifier 50 centimeters (20 inches) from the nearest vertical surface, such as a wall or cabinet. In general, the more centered the air purifier, the better.

3.Place the air purifier close to the power outlet, and make sure the power cord does not create a barrier that can cause tripping.

4.Do not use this machine in places with inflammable and explosive articles.

5. Do not use outdoors or on wet ground.

6.Please place the machine on a smooth ground or table. Do not put it on the edge of the table or on a tilted place to avoid accidental collision and damage to the machine.7. If the power cord is damaged and needs to be replaced, please contact our professional staff for replacement.

8.Do not block the air outlet when using, so as to avoid damage caused by overheating of the machine. Do not use near soft objects, such as curtains.9.Do not put your fingers or other objects into the air outlet of the machine to avoid damaging the machine or causing personal injury.

10.Do not use in the vicinity of explosive materials, flammable liquids or gases, and do not use in the vicinity of heating or high temperature materials, which may become the cause of fire risk or fire hazard..

11.Keep your hands dry when removing the power and moving the purifier.

12. When the product is not in use, please store it in a safe, cool and dry place and avoid direct sunlight.

13.Do not use gasoline, chemical agents and other flammable cleaners for cleaning, so as to avoid damage to the machine.

14.Remove the power plug before cleaning the machine, replacing or cleaning the filter.

15.Remove the plug from the socket for safety if it is not in use for a long time. 16.Do not modify, disassemble or repair the machine without authorization. In case the machine breaks down and needs to be repaired, please contact our after-sales service center in time.

17. This appliance is not intended for use by persons(including children) with reduced physical, sensory or mental capabilities, or lack of experience and knowledge, unless they have been given supervision or instruction concerning use of the appliance by a person responsible for their safety. Children should be supervised to ensure that they do not play with the appliance

Before using the machine, please remove the packaging of the machine and all the filter, and ensure that the filter of the machine is installed correctly according to the requirements of the operating manual.

Page 31 of 38

7.0 Illustrations

Illustration 1c - Manual

Sal	ety	Precautions			
		g safety precautions and instruct ien the product is used!	ions mu	st be read carefully and	
Prohibite) ory sign	The behaviors with this sign must be prohib the user's personal safety.	ited, other	wise it may cause product damage or endanger	
() Warning	The behaviors with this sign must be operated in strict accordance with the requirements, otherwise it may cause product damage or endanger the user's personal safety.				
Attention	A			otherwise it may cause product damage or other	
	Plea	se do not touch the power plug with wet Is.		Please regularly clean the machine and power plug.	
\bigcirc	Plea	Please do not block the air inlet/outlet.		Only the 120V power sockets are 120V power sockets.	
0		Please do not use the machine in any place with much oil fume or high humidity.		Please do not put it close to or on any heat source (such as a fireplace, stove or a place with flammable gases).	
	Please do not rinse the high-efficiency composite filter with water.			Please be careful when cleaning the air purifier, as corrosive detergents may damage the surface.	
This machine shall not be used by people with disabilities, perceptual disturbance or dysgnosia or children alone, unless they use it under the supervision and guidance of safety director on the site.		1	Please do not unplug the power cord from the power socket when cleaning the air purifier or leaving it unused. Otherwise, it may cause electric shock due to poor insulation or fire due to short circuit.		

8.0 Test Summary				
Evaluation Period	2022-04-21 to 2022-05-30		Project No. 220401248SHA	
Sample Rec. Date	21-Apr-2022 Condition	n Prototype	Sample ID. 0220421-016	
Test Location	Building No. 86, 1198 Qinzhou			
Test Procedure	Testing Lab	(); 3		
methods. The produ-	result includes consideration of ct was tested as indicated below			
The following tests w	ere performed:			
		UL 507:2017		
		Ed.10+R:27May2020	CSA C22.2#113:2018 Ed.11	
Test Description		Clause	Clause	
Leakage Current Tes	it	41	6.8	
Input Test		45	6.3	
Temperature Test		46	6.4	
Dielectric Voltage Wi	thstand Test	47	6.5	
Locked Rotor Test	-	50	/	
Humidity Conditioning	a Test	53	6.26	
Impact Test on Guard		61	6.22	
Static Force Test on		62	6.23	
Component Breakdov		65	6.12	
Stability Test	WITTESt	72	6.14	
Abnormal temperatur	20	/	6.11	
		1		
Impact test (enclosur	es)	/	6.25	
Test Description		Class 2 Power Units [UL 1310:2018 Ed.7+R:16Aug2019]/ Clause	Power Supplies With Extra-Low Voltage Class 2 Outputs [CSA C22.2#223:2015 Ed.3]/ Clause	
Maximum Output Vol	tage Test	28	6.3.1	
Maximum Input Test		29	6.3.2	
Output Current and P	Power Test	30	6.3.4	
Full-Load Ourput Cur		32	6.3.3	
Dielectric Voltage-Wi		34	6.5	
Abnormal Test		39	6.8	
Test Description		UL 1004-1:2012 Ed.2+R:05Nov2020 UL 1004-2:2014 Ed.2+R:28Feb2020 Clause	CSA C22.2#100:2014 Ed.7+U1; CSA C22.2#77:2014 Ed.8+E1 Clause	
Locked Rotor Tempe	rature Test	8	6.4.5	
Locked Rotor Endura		9	6.6.4	
Dielectric Voltage-Wi		37	6.5	
-		-		
8.1 Signatures				
	ple of the product covered by th ements of the standards indicate	•	ated and found to comply with	
Completed by:	Kevin Zhang	Reviewed by:	Frederic Yang	
Title:	Certification Engineer	Title:	Technical Supervisor	
1.00.	, , , , , , , , , , , , , , , , , , ,			
Signature:	Kevin 2 hang	Signature:		

9.0 Correlation Page F	9.0 Correlation Page For Multiple Listings				
The following products, which are identical to those identified in this report except for model number and Listee name, are authorized to bear the ETL label under provisions of the Intertek Multiple Listing Program.					
BASIC LISTEE	Dongguan PureMate Technology Co., Ltd.				
Address	Building No.4, Haiyong Technology Park, Xiawei Shenwo Industrial Zone, Zhutang Village, Fenggang Town, Dongguan City, Guangdong Province				
Country	China				
Product	Air Purifier				

MULTIPLE LISTEE 1	Jafanda LLC			
Address	1309 Coffeen Avenue STE 4304 Sheridan, Wyoming 82801			
Country	USA			
Brand Name	Jafanda			
ASSOCIATED	Dongguan PureMate Technology Co., Ltd.			
MANUFACTURER				
Address	Building No.4, Haiyong Technology Park, Xiawei Shenwo Industrial Zone, Zhutang Village, Fenggang Town, Dongguan City, Guangdong Province			
Country	China			
MULTIPLE LISTEE 1 MODELS		BASIC LISTEE MODELS		
JF999		PM1891B		

MULTIPLE LISTEE 2	None			
Address				
Country				
Brand Name				
	1			
ASSOCIATED				
MANUFACTURER				
Address				
Country				
MULTIPLE LISTEE 2 MODELS		BASIC LISTEE MODELS		

MULTIPLE LISTEE 3	None	
Address		
Country		
Brand Name		
ASSOCIATED		
MANUFACTURER		
Address		
Country		
MULTIPLE LISTEE 3 MODELS		BASIC LISTEE MODELS

10.0 General Information

The Applicant and Manufacturer have agreed to produce, test and label ETL Listed products in accordance with the requirements of this Report. The Manufacturer has also agreed to notify Intertek and to request authorization prior to using alternate parts, components or materials.

COMPONENTS

Components used shall be those itemized in this Intertek report covering the product, including any amendments

LISTING MARK

The ETL Listing mark applied to the products shall either be separable in form, such as labels purchased from Intertek, or on a product nameplate or other media only as specifically authorized by Intertek. Use of the mark is subject to the control of Intertek.

The mark must include the following four items:

1) applicable country identifiers "US" and/or "C" or "US", "C" and "EU"

- 2) the word "Listed" or "Classified" or "Recognized Component" (whichever is appropriate)
- 3) a control number issued by Intertek

4) a product descriptor that identifies the standards used for certification. Example:

For US standards, the words, "Conforms to" shall appear with the standard number along with the word, "Standard" or "Std." Example: "Conforms to ANSI/UL Std. XX."

For Canadian standards, the words "Certified to CAN/CSA Standard CXX No. XX." shall be used, or abbreviated, "Cert. to CAN/CSA Std. CXX No. XX."

Can be used together when both standards are used.

If all standards on the ATM have the same standard title, the shared title or its abbreviation may be used in place of the examples above. Example: "Medical Electrical Equipment" or "MEE"; "Information Technology Equipment" or "ITE"; "Audio/Video Information And Communication Technology Equipment" or "A/V ICTE".

Note: A facsimile must be submitted to Intertek, Attn: Follow-up Services for approval prior to use. The facsimile need not have a control number. A control number will be issued after signed Certification Agreements have been received by the Follow-up Services office, approval of the facsimile of your proposed Listing Mark, satisfactory completion of the Listing Report, and scheduling of a factory assessment in your facility.

MANUFACTURING AND PRODUCTION TESTS

Manufacturing and Production Tests shall be performed as required in this Report.

FOLLOW-UP SERVICE

Periodic unannounced audits of the manufacturing facility (and any locations authorized to apply the mark) shall be scheduled by Intertek. An audit report shall be issued after each visit. Special attention will be given to the following:

1. Conformance of the manufactured product to the descriptions in this Report.

2. Conformance of the use of the ETL mark with the requirements of this Report and the Certification Agreement.

- 3. Manufacturing changes.
- 4. Performance of specified Manufacturing and Production Tests.

In the event that the Intertek representative identifies non-conformance(s) to any provision of this Report, the Applicant shall take one or more of the following actions:

- 1. Correct the non-conformance.
- 2. Remove the ETL Mark from non-conforming product.
- 3. Contact the issuing product safety evaluation center for instructions.

10.1 Evaluation of Unlisted Components

Because Unlisted Components are uncontrolled, and they do not fall under a third party follow up program, Intertek may require these components to be tested and/or evaluated at least once annually, more often for certain components, as part of the independent certification process. The Unlisted Components in Section 5.0 require testing and/or evaluation as indicated.

The Applicant will be notified, in writing, via the applicable contact methods, as defined in Section 1.0, when these components must be selected and sent to Component Evaluation Center (CEC) for reevaluation.

Due to particular testing requirements, some components may be requested to be shipped to specific labs. Thus, specific shipment destination(s) for each sample will be provided in the written notification.

Managing CEC Location: Intertek Testing Services Shanghai Limited ETL Component Evaluation Center Building No. 86, 1198 Qinzhou Road (North) Shanghai 200233, China Attn: Ms. Emiliana Zhou Sample Disposition: Due to the destructive nature of the testing, all samples will be discarded at the conclusion of testing unless, the manufacturer specifically requests the return of the samples. The request for return must accompany the initial component shipment.

11.0 Manufacturing and Production Tests

The manufacturer agrees to conduct the following Manufacturing and Production Tests as specified:

Required Tests

Dielectric Voltage Withstand Test Polarization Test

11.1 Dielectric Voltage Withstand Test

Method

One hundred percent of production of the products covered by this Report shall be subjected to a routine production line dielectric withstand test.

The test shall be conducted on products, which are fully assembled. Prior to applying the test potential, all switches, contactors, relays, etc., should be closed so that all primary circuits are energized by the test potential. If all primary circuits cannot be tested at one time, then separate applications of the test potential shall be made.

The test voltage specified below shall be applied between primary circuits and accessible dead-metal parts. The test voltage may be gradually increased to the specified value but must be maintained at the specified value for one second or one minute as required.

Test Equipment

The test equipment shall incorporate a transformer with an essentially sinusoidal output, a means to indicate the applied test potential, and an audible and/or visual indicator of dielectric breakdown.

The test equipment shall incorporate a voltmeter in the output circuit to indicate directly the applied test potential if the rated output of the test equipment is less than 500VA.

If the rated output of the test equipment is 500VA or more, the applied test potential may be indicated by either: 1 - a voltmeter in the primary circuit;

2 - a selector switch marked to indicate the test potential; or

3 - a marking in a readily visible location to indicate the test potential for test equipment having a single test potential output.

In cases 2 and 3, the test equipment shall include a lamp or other visual means to indicate that the test potential is present at the test equipment output. All test equipment shall be maintained in current calibration.

Products Requiring Dielectric Voltage Withstand Test:				
Product	Test Voltage	<u>Test Time</u>		
All products covered by this Report.	1000V	60 s		
	or			
	1200V	1 s		

11.2 Polarization Test

Method

As a routine production-line test, each appliance provided with a manually operated, line-connected, single-pole switch for appliance "on-off" operation; an Edison-base lampholder or an Edison-base fuseholder; or a receptacle shall be tested for electrical continuity between the grounded supply circuit conductor of the attachment plug (wide blade of 2-wire plug) and the part of the appliance that is intended to be connected to the grounded supply circuit conductor of the attachment plug. The polarity shall be determined either visually or through the use of an electrical test. Equivalently, polarity may be verified between the ungrounded supply circuit conductor to the ungrounded conductor.

Test Equipment

Any indicating device, such as an ohmmeter, a battery and buzzer combination, or the like, is to be used to determine compliance with the requirement.

Products Requiring Polarization Test:

All products covered by this Report.

12.0 Revision Summary				
The following changes are in compliance with the declaration of Section 8.1: Date/ Project Handler/ Section Item Description of Change				
Date/	Project Handler/			
Proj # Site ID	Reviewer	Section	Item	Description of Change
				None
				l