
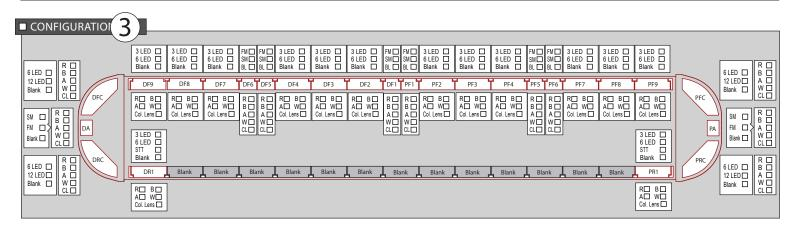
Rev-4 -08.16.19



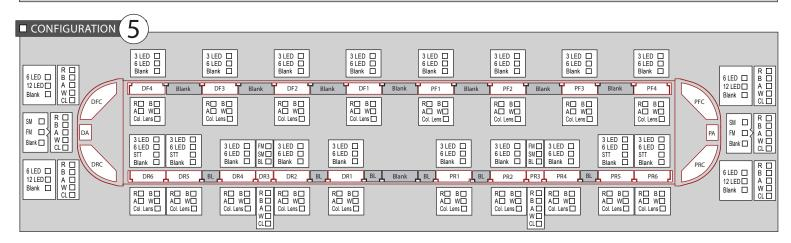
Colors - R=Red B=Blue A=Amber W=White CL & Col. Lens=Colored Lens Lamp Modules - FM=Flashing Module SM=Scene Light Module BL=Blank STT=Stop/Turn Lamps

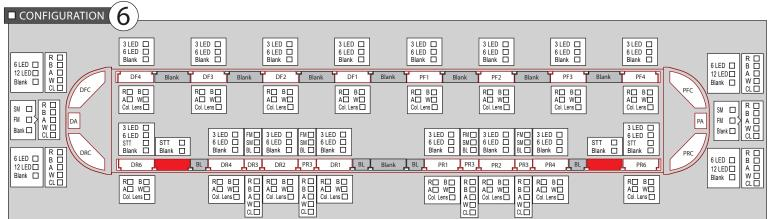
■ CONFIGURATION	1)
	3 LED 3 LED <td< td=""></td<>
6 LED B 12 LED Blank W CL DFC DFC	
	Image: DR1 Blank
12 LED A Blank CL	R B R B R B R B R B R B R B R B R B R B R B R B R B R B R B R B R B R Col.

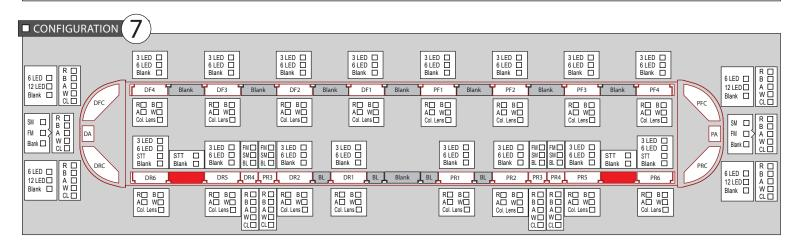
	ONFIGURATION)			
	RD	LED 🔲 6 LED 🔲 6 LED 🔲 6 LED 🔲 6 LED	3LED 3LED 3LED 3LED 6LED 6LED 6LED 6LED 9LED Blank Blank Blank 9LED 9LED	3 LED 3 LED 3 LED 3 LED 3 LED 1 LED 6 LED 6 LED 6 LED 6 LED 6 LED 1 LED 1 LED Blank Blank Blank Blank Blank Blank Blank I	
6 LED 12 LEI Blank		DF7 DF6 DF5 DF4 DF3 DF3	2 DF1 Emitter PF1 PF2	PF3 PF4 PF5 PF6 PF7	
SM E		B R B	B R R B R R B R R B R	R B R	PFC CL
FM C Blank C		LED 3 LED 3 LED 6 LED 3 IED 6 LED 6 IED 6 LED 1 Iank Blank Blank 9		3 LED 3 LED 3 LED 3 LED 6 LED 6 LED 6 LED STT STT Blank Blank Blank	PA Bank CL CL R B PRC 6 LED B B
6 LED 12 LEI Blank		DR3 DR2 DR1 Blank Blank Blank Blank	nk 📕 Blank 📕 Blank 📕 Blank 📕 Blank 📕	Blank Blank PR1 PR2 PR3 RD BD RD BD RD BD	6 LED B B C 12 LED A D Blank W C CL D
		B R B R B W A W A W JL Lens Col. Lens Col. Lens Col. Lens		R B R B R B A W A W A W Col. Lens Col. Lens Col. Lens Col. Lens Col. Lens	

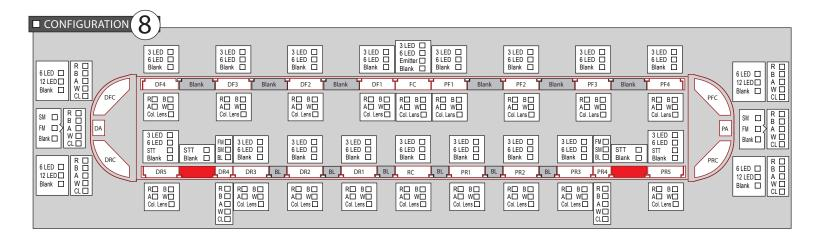


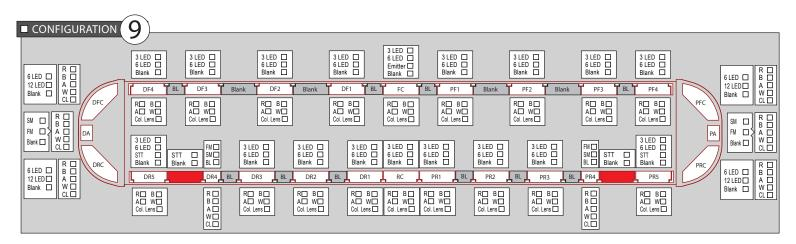
CONFIGURATION	4								
	3 LED 6 LED Blank	3 LED	3 LED 6 LED Blank	3 LED 6 LED Blank	3 LED 6 LED Blank	3 LED 6 LED Blank	3 LED 6 LED Blank	3 LED 6 LED Blank	6 LED D B D 12 LED A D Blank D W D
12 LED A Blank W C CL DFC	DF4 Blank	DF3 Blank	DF2 Blank	DF1 Blank	PF1 Blank	PF2 Blank	PF3 Blank	PF4	
	R B A W Col. Lens	R B B B B B B B B B B B B B B B B B B B	R B B A W B Col. Lens	R B B A W B Col. Lens	R B B A W Col. Lens	R B B A W Col. Lens	R B B A W B Col. Lens D	R B B A W B Col. Lens D	
	3 LED 6 LED FM STT SM Blank BL	6 LED 0 61	LED 3 LED LED 6 LED ank Blank] 6 LED 🗖 6 LE		3 LED 6 LED Blank	3 LED D FM 6 LED D SMD Blank D BL	3 LED 6 LED STT Blank	
	DR6 DR5 BL		DR3 BL DR2		R1 BL PR2	BL PR3 BL			
12LED A D Blank D CL D	R B R B A W B Col. Lens W CL		B B R B B A WC Col. Lens C			R B A W Col. Lens		R B B A W B Col. Lens	12 LED A W



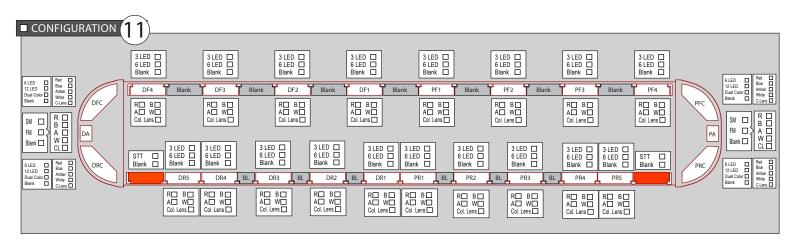








CONFIGURATION	10				
	3 LED 3 LED 6 LED 6 LED Blank Blank	3 LED 3 LED 6 LED 6 LED Blank Blank	3 LED 3 LED 6 LED 6 LED Blank Blank	3 LED 3 LED 6 LED 6 LED Blank Blank	3 LED 3 LED 6 LED 6 LED Blank Blank 6 LED 8
12 LED A Blank C CL DEC	DF5 DF4 Blan			Blank PF2 PF3 Blank	PF4 PF5 12 LED A Blank W B
	R B R B A W A W Col. Lens Col. Lens Col. Lens	R B A B A B A B A B A B B A B B A B	R B R B A W A W Col. Lens Col. Lens Col. Lens	R B R B A W A W Col. Lens Col. Lens Col. Lens	R B A W CL CL A W Col. Lens Col. Lens FM A A SLED SLED PA Blank C C C C
	3 LED 3 LED 6 LED 6 LED Blank Blank	3 LED 3 LED 6 LED 6 LED Blank Blank	3 LED 3 LED 6 LED Blank Blank	3 LED 3 LED 6 LED 6 LED Blank Blank	3 LED 3 LED 6 LED 6 LED 6 LED 6 LED 6 LED 8 Bank Blank Blank PRC 6 LED 8 Bank
6 LED 12 LED Blank D	DR5 DR4 Blan			Blank PR2 PR3 Blank	
	R B R B A W A W Col. Lens Col. Lens Col. Lens	R B A B A B A B A B A B B A B B A B	R B A W A W Col. Lens Col. Lens	R B R B A W A W Col. Lens Col. Lens Col. Lens	



970L -8015 Order Worksheet Page 3

