- 12.1" touch screen
- 2 grinders, 1.2kg/1.2kg
- iQFlow™
- Single spout dispenser system (automatic height adjustment 80–180 mm)
- Hot water spout positioned centrally within single spout
- Cup detection
- First Shot

SB1200 OPTIONS:

- IndividualMilk Technology
- Iced Coffee Module (IC) (right side)
- Powder dosing units (right side not possible with IC option)
- Coffee grounds ejection
- Lockable hopper(s)

2 ACCOUNTING SYSTEM

- Two sizes, standard or compact
- Accounting System can be used for various payment methods, e.g. coins, cards.
- Ideally suited to public/private vending applications

3 CUP WARMER

- With four heatable trays







4 FLAVOR STATION UT (FSU60)

- Automatic dosing station for up to six flavors
- Message appears when refilling is needed
- Plug-in connectors (CMB)Flavor Station CleanMaster

5 FLAVOR STATION (FS6 FOR SB1200 COMPACT FOOTPRINT)

- Automatic dosing station for up to six flavors
- Message appears when refilling is needed
- Flavor Station EasyClean

COOLING UNIT SU12 (SB1200 COMPACT FOOTPRINT)

- FoamMaster™ (FM): hot/cold milk and milk foam, individually adjustable consistency, integrated cleaning system.
- CleanMaster (CM): fully automatic cleaning system with integrated cleaning cartridge. For outstanding hygiene and unbeatable simplicity, efficiency, and convenience.

COOLING UNIT UT40 (SB1200 STANDARD FOOTPRINT)

- Increased capacity, up to 40 liters
- 1-4 Media Pump Modules for milk, cold brew or other requested media
- Message appears when refilling is needed
- Plug-in connectors (CMB)

B CLEANMASTER

- Fully automatic cleaning process meeting highest hygiene standards
- CleanMaster module for Media Pump Modules and Flavor Station





*Franke IndividualMilk Technology is currently unavailable in North America



MAKE IT WONDERFUL

Franke Kaffeemaschinen AG cs-info.ch@franke.com

Franke Coffee Systems GmbH cs-info.de@franke.com

Franke Coffee Systems Americas cs-coffeesales.us@franke.com

Franke Coffee Systems UK sales@Frankecoffeesystems.co.uk



MIX

Paper

coffee.franke.com

SB 1200 SPECIALTY BEVERAGE STATION WITH INDIVIDUALMILK TECHNOLOGY* (IMT)

Give your customers true choice with our unique and versatile Specialty Beverage Station SB1200 featuring our game-changing IndividualMilk Technology*. Maximum enjoyment is ensured when you increase beverage choices to include the pure milk varieties today's mindful consumers are demanding.

chan

590.0665.777/10.21/CH-EN/Subject to di

Pure milk choices – it's your promise to your customers. Together with our SB1200 and IndividualMilk Technology* you can offer purely vegan and purely dairy drinks. Ensure reliable enjoyment all from the same exact, fully automatic coffee machine footprint and all prepared and dispensed absolutely free of cross-contamination and residues.

Capture your share of this growing market demand, expand your customer base, and increase foot traffic when you double the number of milk-style beverage choices in your customized menu.

IndividualMilk Technology* is the latest addition to the full range of Franke Coffee Technologies available on the Specialty Beverage Station. It relies on our FoamMaster™ technology, for hot/cold milk and milk foam, to guarantee two milk varieties remain pure from storage through to in-cup dispensing. Give your customers access to the pure choices they truly want, from espresso-based beverages, to iced coffee, cold brew, or flavored drinks.





INDIVIDUALMILK TECHNOLOGY*

Two, fully separate FoamMaster™ systems in one machine customizes menus with purely vegan and purely dairy options.



iQFlow™

Our patented, groundbreaking technology that extracts more flavor for unrivaled, consistent in-cup quality



FOAMMASTER™

Integrated as a standard, for perfect foam, every time – now featuring IndividualMilk Technology*



MAKE IT WONDERFUL

FRANKE INDIVIDUALMILK TECHNOLOGY* (IMT)

UNIQUE COFFEE EXPERIENCES WITH ANY VARIETY OF MILK – ALL KEPT ABSOLUTELY SEPARATE, RIGHT INTO EACH CUP

With this Franke Coffee Technologies, you're offering your customers more than just their choice of milk. You're giving them a guarantee. Because whichever milk they choose, it is prepared completely separately from other milk in the same machine – purely, from storage through to cup.

- IndividualMilk Technology* is only available on new Franke Specialty Beverage Station SB1200 standard or compact footprint configurations.
- ◆ 100% free of cross-contamination
- Expanded range of beverages any choice of milk for every kind of coffee beverage.
- Tailored milk foam texture and consistency profiles – true, high-quality foam for every beverage with every milk, with FoamMaster™ Technology.





Clear and simple: A single tap on the intuitive and user-friendly touch screen makes milk choice easy, just like choosing a hot or cold coffee beverage.



YOUR SB1200 (IMT): FLEXIBILITY

3 x One Media (OM)

Option Cold Brew UT40

Pump Modules

OPTIONS MEDIA PUMP MODULES

2 x One Media (OM) Pump Modules Standard Version UT40



Two completely separate milk types
10 liters each


letely separate Two completely separate milk types

One cold brew 10 liters

10 liters each



4 x One Media (OM) Pump Modules SB1200 TWIN UT40



Two completely separate milk types per TWIN coffee machine 10 liters each

2 Pump Modules Option Double Media (DM) Pump Module



Two completely separate milk types 20 liters per media type

20 liters per media type (e.g., Dairy: 10l whole and 10l skim, Vegan: 10l almond and 10l oat)



CLEANMASTER

CleanMaster makes daily operations easier.
All components and modules are cleaned in an automatic process. This includes the centrally placed single spout which is cleaned in place, without the need for removal/disassembly.
In addition, the optional Flavor Station unit (FSU6) is equipped with the Flavor Station CleanMaster, an exclusive feature that is unique to this product segment.



Franke Specialty Beverage Station is delivered independently of cabinetry. Furniture must be sourced separately.

SB1200 SPECIALTY BEVERAGE STATION COMPACT FOOTPRINT

Maximum choice, maximum flexibility, minimum effort: anywhere you need it. Now, our unique, versatile Specialty Beverage Station SB1200 is available in a more compact footprint to fit the space you already have. The freedom to optimize your self-serve or served coffee business has never been easier with this fully automatic coffee machine solution.

In its new, compact format, Franke's SB1200 takes its one-of-a-kind to-go coffee experience to any customer environment. Just like the original, this smaller footprint SB1200 features a vast variety of beverages – from espresso-based and milk/foam beverages to iced coffee, cold brew, and flavored drinks.

Making it easier for you to take customer satisfaction to a whole new level, this streamlined version of the SB1200 is still packed with all the Franke Coffee Technologies.

The compact SB1200 solution remains state-of-the-art with iQFlow[™] technology for extracting the most flavor from every bean, FoamMaster[™] for the perfect, silky texture of hot/cold milk and milk foam. With the CleanMaster for optimal, easy, and reliable hygiene, Flavor Station for unlimited coffee creations, and the outstanding user experience enabled by the 12.1" touch screen.





INDIVIDUALMILK TECHNOLOGY*

Two, fully separate FoamMaster™ milk systems in one machine customizes menus with purely vegan and purely dairy options.



iΩFlow™

Our patented, groundbreaking technology that extracts more flavor for unrivaled, consistent in-cup quality



FOAMMASTER™

Integrated as a standard, for perfect foam, every time – now featuring IndividualMilk Technology*

YOUR SB1200 COMPACT FOOTPRINT: CONFIGURED TO YOUR PREFERENCES

FLEXIBILITY

Basic configuration:

- 2 x One Media (OM) Pump Module,
- 4,5 liters each
- Message appears when refilling is needed
- CleanMaster

Main features:

- 2 completely separate Media Pump Modules for 2 milks, or one milk and one cold brew, or other requested media
- Media supply with Franke 4,5 liter containers

COMPACT SB1200 SOLUTION

This SB1200 features all the Franke Coffee Technologies you need to satisfy customers and strengthen your coffee business.





COMPACT VERSATILITY

Suited to any POS and customer environment and can be configured to include Flavor Station (FS6) and Accounting System units.











SB1200 SPECIALTY BEVERAGE STATION

Maximum choice, maximum flexibility, minimum effort: Introducing the breakthrough innovation that increases beverage choices. With our unique and versatile SB1200, it's all about the moment when leading technology helps you take customer satisfaction to a whole new level.

Capturing your share of the specialty coffee segment is easy with this professional, fully automatic coffee machine solution. Fitting into any customer environment, the SB1200 offers maximum beverage choice and boost your self-serve and served coffee business. Customize your beverage menus to include a vast variety of beverages – from espresso-based and milk-style beverages to iced coffee, cold brew

and flavored drinks. The SB1200 is packed with our state-of-the-art Franke Coffee Technologies: iQFlow™ technology is integrated as a standard feature to ensure your customers enjoy consistent high in-cup quality, all day, every day; the SB1200's intuitive 12.1" touch screen enables your customers to quickly and easily serve themselves; FoamMaster™ technology serves hot/cold milk and milk foam just like a barista would make it; and the fully automatic CleanMaster cleaning system delivers optimal hygiene with minimum effort.

Two grinders for a wider range of coffee beans The interactive 12.1" touch screen iQFlow™ our patented, guides the customer to their groundbreaking technology choice of beverage using realistic that extracts more flavor photos of the beverages and a for unrivaled, consistent step-by-step selection process in-cup quality Single spout dispenser system delivers all beverages, including hot water, centrally, for easy self-service. Designated 1 Patented brewing unit, outlets keep liquids removable from the front completely separate.



CLEANMASTER

Cleaning in place for all resources and without disassembly



iQFlow™

Our patented, groundbreaking technology that extracts more flavor for unrivaled, consistent in-cup quality



FOAMMASTER™

Integrated as a standard, for perfect foam, every time – now featuring IndividualMilk Technology*

YOUR SB1200: CONFIGURED TO YOUR PREFERENCES

FLEXIBILITY


Basic configuration:

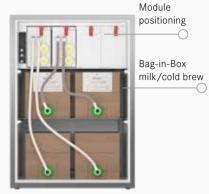
- 1 x One Media (OM) Pump Module, 10 liters
- Message appears when refilling is needed
- 1 x 10 liter container
- Plug-in connectors (CMB)
- CleanMaster pump module

Main features:

- Increased capacity, up to 40 liters
- 1-4 Media Pump Modules for milk, cold brew or other requested media
- Media supply with Franke 10 liter containers or Bag-in-Box with CMB plugin connectors

COOLING UNIT UT40 CM WITH MEDIA PUMP MODULES





OPTIONS MEDIA PUMP MODULES 2 PUMP MODULES

2 x One Media (OM) Pump Module



One milk supply module 10 liters

One cold brew module 10 liters

1 x One Media (OM) Pump Module 1 x Double Media (DM) Pump Module



One milk module 10 liters

One cold brew module 10 liters each, or 20 liters

1 x Double Media (DM) Pump Module



One milk supply module 10 liters each, or 20 liters

One cold brew module 10 liters

2 x Double Media (DM) Pump Module



One milk module
10 liters each, or 20 liters

One cold brew module 10 liters each, or 20 liters



Franke Specialty Beverage Station is delivered independently of cabinetry. Furniture must be sourced separately.

SB1200: UNMATCHED BEVERAGE VARIETY IN EVERY CONFIGURATION

COLD BREW



The SB1200 features the full range of cold brew beverages. Franke's cold brew module prepares a variety of cold brew beverages, such as "cream on top" or cascade effect without the additional use of nitrogen. Cold brew coffee can be served pure or mixed and served with milk, milk foam and/or syrup. Expand your beverage varieties and offer your customers even more choices - now also including vegan choices.

Cold Brew Infused

Dairy Milk Vegan Milk Vegan Milk Lactose Free Lactose-free milk Gluten-free Milk

PURE MILK CHOICES WITH

With the new IndividualMilk Technology*, you're offering your customers more than just their choice of milk variety. You're giving them a guarantee. Because whichever milk varieties they choose, it is prepared completely separately from other milk in the same machine – purely, from storage through to cup.



Iced Soy Latte

ICED COFFEE



Go beyond traditional drinks and enhance your coffee program with Franke's Iced Coffee Module. You can even develop a seasonal offering of deliciously refreshing cold espresso-based beverages. The coffee is freshly ground, brewed and then cooled. It can be combined with cold milk, milk foam and syrups. Iced coffee at its best, now vegan too!



Iced Café Latte

TRADITIONAL BEVERAGES



The SB1200 with the Iced Coffee Module still delivers the traditional range of high in-cup quality beverages, combined with warm and cold milk, milk foam and syrups.



Cappuccino, Espresso

TECHNICAL DATA

MACHINE MODEL

Model Power

SB1200 380-415 V 3LNPE 50/60 Hz 6,7-7,9 kW (16 A) 220-240 V 1LNPE 50/60 Hz 2,4-2.9 kW (16 A)

200-220 V 2LNPE (30A)

200-240 V 3LNPE (30A) 220-240 V 1LNPE (30A)

Dimensions 340 mm / 750 mm / 600 mm (W/H/D)

Weight (empty) approx. 58 kg

Color Black

WATER CONNECTION

Fixed water connection Water supply line

Metal hose with union nut G3/8", L = 1500 mm If possible on installation side: untreated water of drinking water quality (not from household

decalcification system)

Water pressure 80-800 kPa (0,8-8,0 bar)

Flowrate >0.11/sec Water temperature <25°C

Water hardness 4-8 °dH GH (German total hardness) /

7-14 °fH GH (French total hardness) /

70-140 ppm (mg/l)

Chloride content 3-6 °dH KH (carbonate hardness) /

50-105 ppm (mg/l) Acid content/pH value 6.5-7.5 pH Chlorine content $< 0.5 \, \text{mg/l}$

WATER DRAIN

Drain hose Dia. = 16 mm, L = 2000 mm

ADD-ON UNITS

Dimensions

COOLING UNIT

UT40 CM 220-240 V 1LNPE 50/60 Hz 0.72 A (10 A) Electrical connection

110-127 V 1LNPE 60 Hz (10 A) 525 mm / 740 mm / 686 mm (W / H / D)

Dimensions Weight (empty) approx. 38 kg

Colors Door anthracite, body black

COOLING UNIT SU12 FM CM 2OM

Electrical connection 220-240 V 1LNPE 50/60 Hz 0.72 A (10 A)

110-127 V 1LNPE 60 Hz 1.5-1.7 A (10 A) 220 V 1LNPE 50 Hz 0.72 A (10 A) 100 V 1LNPE 50/60 Hz 1.7 A (10 A) 340 mm / 540 mm / 475 mm (W / H / D)

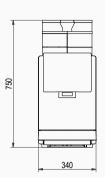
Weight (empty) approx. 26 kg

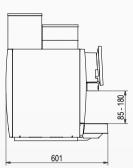
Colors Black, white or anthracite

FLAVOR STATION FSU60 CM

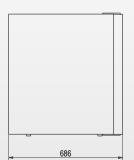
Electrical connection 100-240 VAC, 1L N PE, 50-60 Hz **Dimensions** 264 mm / 4150 mm / 350 mm (W / H / D)

Weight (empty) approx. 13 kg Colors Black

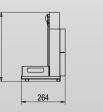


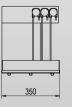












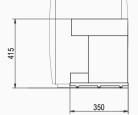
ADD-ON UNITS

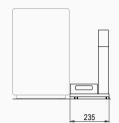
FLAVOR STATION

Electrical connection 100-240 VAC, 1L N PE, 50-60 Hz 264 mm / 4150 mm / 350 mm (W / H / D) Dimensions

Weight (empty) approx. 13 kg

Black Colors





FLAVOR STATION

220-240 VAC, 1L N PE, 50-60 Hz Electrical connection 110-127 VAC, 1L N PE, 50-60 Hz

FS6

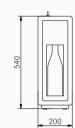
100 VAC, 1L N PE, 50-60 Hz 220 VAC, 1L N PE, 50 Hz

CM Pump Module + Flavor Station

Dimensions 200 mm / 540 mm / 453 mm (W / H / D)

Weight (empty) approx. 22 kg Colors

Black, white or anthracite

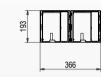




CLEANMASTER BOX

Electrical connection 100-240 V, 1L N PE, 50-60 Hz Dimensions 182-366mm / 193 mm / 395mm Weight (empty) approx. 2.5-4kg

Black Colors









ACCOUNTING SYSTEM

Colors

Accounting systems Electrical connection Dimensions Weight (empty)

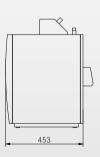
Coin validator, Coin changer, Cashless system 85-264 V 1LNPE 50/60 Hz (10 A) 200 mm / 630 mm / 453 mm (W / H / D)

approx. 18 kg

AC 200

Black, white or anthracite





ACCOUNTING SYSTEM AC125CL

Electrical connection Dimensions Weight (empty) Colors

85-264V 1LNPE 50/60 Hz (10A) 125 mm / 150 mm / 310 mm (W / H / D)

approx. 2 kg Black





CUP WARMER

Dimensions

220-240 VAC, 1L N PE, 110-130W, 50-60 Hz Electrical connection

CW

110-127 VAC, 1L N PE, 80-130W, 50-60 Hz 100 VAC, 1L N PE, 80W, 50-60 Hz 220 VAC, 1L N PE, 110W, 50-60 Hz 270 mm / 540 mm / 454 mm (W / H / D)

Weight (empty) approx. 20 kg Colors Black or anthracite

