



Welcome

Hey,

Thanks for getting Sidecar! We're proud of our products and we hope you'll feel the same way about owning this. Sidecar was designed by our team in Los Angeles and sent with our best intentions that it will help you craft your next masterpiece.

Enjoy, De-Fi

Start Here

On this page you'll find an inventory of what should be included in the box. It's a good idea to give it a thorough once over before you begin. Check out and identify each piece to make sure you're good to go. As you unpack and prepare to build, place the contents on a carpeted or padded area to protect them from damage. And please follow the assembly instructions closely. We want you and your Sidecar to complete this build out in one piece.

Terms & Conditions

- The assembly and installation of Products purchased by a Customer shall be performed by the Customer at the Customer's own responsibility.
- 2. Output Inc. shall not assume any legal liability in relation to the assembly and installation of Products. Output Inc. shall not assume legal liability for damages caused to the Product or other accidents caused or damages incurred while the Customer is assembling or installing the Products. The foregoing shall not apply to damages arising from a cause attributable to Output Inc.

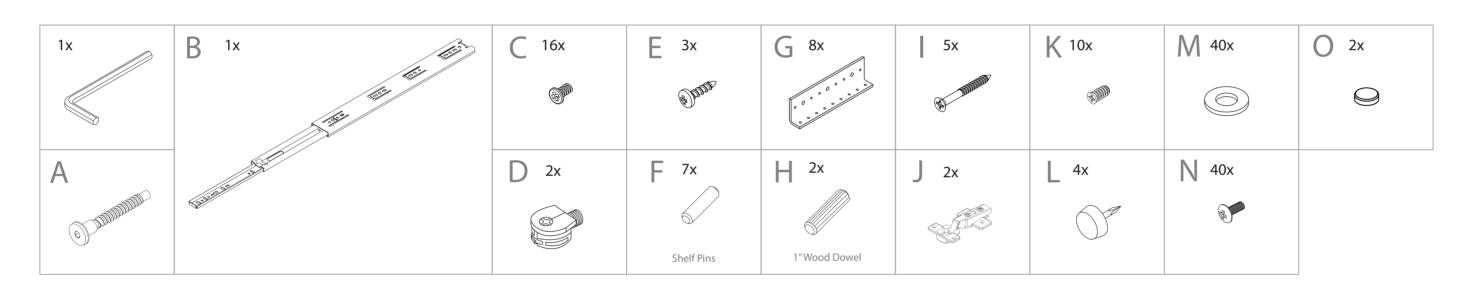


Rack Heat Warning

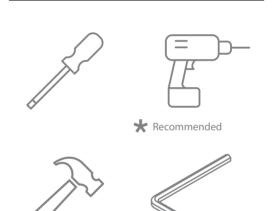
Hey! Read this! It's very important!

Did we get your attention with all these exclamation points?! You know by now that Sidecar comes with 12Us of rack space. Like with any enclosed rack, please give your gear the breathing room it needs by following the manufacturer's recommendations for air space. Only stack gear on top of each other if the manufacturer says that it's okay to do so. No one wins if your gear becomes too hot to handle, and Output Inc. does not take responsibility for overheating.

Hardware Provided



Tools:



Clean and Care Instructions

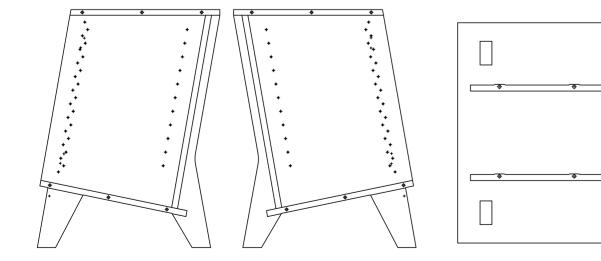
California Prop 65 Warning

In manufacturing some of the materials used for this product, chemicals that contain substances known to

the State of California to cause cancer and birth defects or other reproductive harm were used.

To keep your product in top form, clean surfaces with a dry or damp soft cloth. Avoid abrasive cleaners, furniture wax or polish. It's not a fan of those. We also suggest using coasters to protect the surface from heat and liquids. If you spill something (hey, we all do) wipe it up right away. From time to time, check and tighten the hardware as necessary.

Wood Pieces



Optional Tray and Shelf

Included

