### **SPECIFICATION**

### LED Linear Light



Maximum Overall	Α	В	С
40w	48.3in	3.19in	3.19in
64w	96.1in	3.19in	3.19in











Input Voltage: 120-277VAC Lumens: 130LM/W

Color Temperature: 3000K/4000K/5000K (3CCT)

Operating Frequency: 50/60HzWorking Temperature:  $-4F \sim 105F$ 

Color Rendering Index: >80

Life Span: Over 50,000

Environment Locations: IP20 (Indoor Use Only)

Beam Angle: 110° PF: 0.95

Dimming: 0-10V Dimmable

Housing: Aluminum Heatsink for Efficient

Heat Dissipation.

Linkable:

Mount Option:

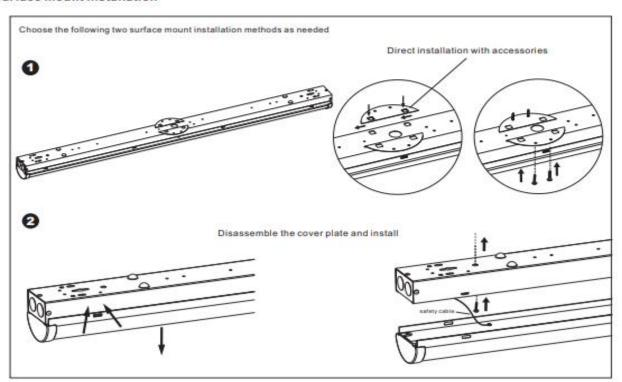
With wire harness connection kit included for connecting power between Surface or Suspension

## **PACKAGING**

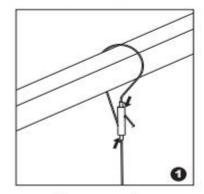
Fixture	Outer box (L*W*H)(In)	Qty/Ctn (pcs)	Package Weight(lbs)
4FT	50.59*7.48*7.68	4	21.83
8FT	98.62*7.48*7.68	4	41.01

# INSTALLATION

#### A Surface mount installation




### B Suspendsion installation









Connection to the luminaire