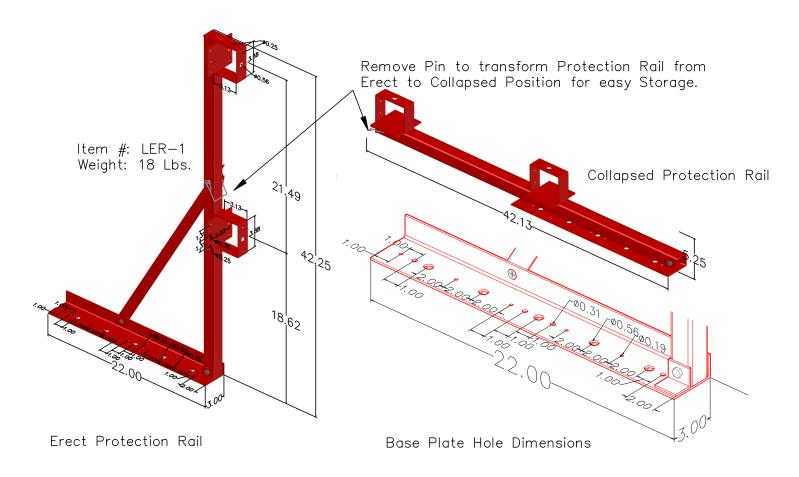
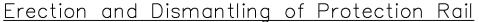
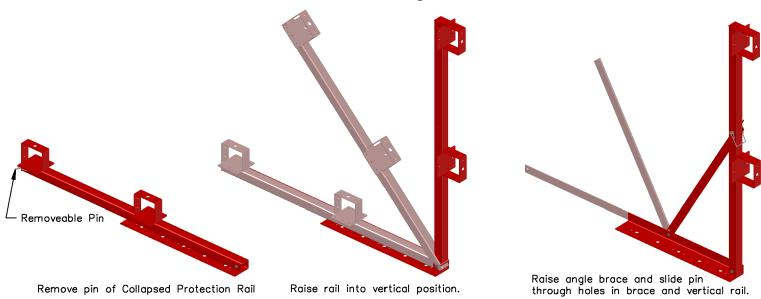
Ellis Manufacturing Co., Inc. Newell Leading Edge Protection Guardrail







*This product requires fastening to wood or concrete surfaces with proper screws, bolts, nails etc. allowing the guardrail system to withstand, without failure, a force of at least 200 lbs applied within 2 inches of the top edge. Consult with certified engineer for approval of this product before construction begins.

