



VEHICLE CONTROL ARM LOAD TEST REPORT

Customer¹ Munji 4x4 Accessories Pty Ltd as trustee for The McLeod Family

Customer Address¹ 4/27 Motorway Circuit, Ormeau, QLD, 4208

Requested By¹ Jared McLeod

Purchase Order¹ -

Issuing Laboratory MechTest - Brisbane Laboratory

Report Number RB23-9393-03

Job Description¹ Client requirements – Load each sample till failure, record peak load

achieved

Identification SB23-9393-03-01 through 03

Material Specification¹ SB23-9393-03-01 & 02 – Aluminium – Not further specified SB23-

9393-03-03 - Steel - Not further specified

Test Specification¹ Client requirements – Load the test items to failure, record peak load

achieved.

Test Results Information only

Note 1: Information supplied by Client. This information may affect the validity of the result.

Terms and Conditions:

- 1) Advanced Materials Testing Services Pty Ltd (MechTest) shall not be liable for loss, cost, damages, or expenses incurred by the client or any other person or company resulting from the use of any information or interpretation given in this report. In no case shall MechTest be liable for consequential damages including, but not limited to, lost profit, damages for failure to meet deadlines, and lost production arising from this report.
- 2) The test results included in this document relate only to the items tested, in the condition that they were supplied to MechTest by the client.

 a. It is the responsibility of the client to ensure that the samples tested are representative of the entire product batch.
 - b. The results detailed in this report shall not be taken to suggest that all products in all state of repair would perform in the same manner.
- 3) The test items were supplied by the client, MechTest takes no responsibility for the authenticity of the product described in this report.
 4) The assembly instructions and installation procedure are the responsibility of the client, MechTest takes no responsibility.
- 5) This report is based in part on information which was provided to us by the client and/or others. MechTest does not warrant or guarantee the accuracy of this information.
- 6) This report must be read in its entirety.
- 7) The Terms and Conditions must also be reproduced with every copy





Accredited for compliance with

Authorised Signatory
ISO/IEC 17025 - Testing.

Accreditation Number 20414

Nikita Eshchenko

Adressed

Form ID: AMTS-06-06-01 (R1)

All samples will be discarded after 4 weeks, unless requested otherwise

RB23-9393-03 Vehicle Control Arm Load Testing Report, Page 1 of 11





The test results included in this document relate only to the items tested This document shall not be reproduced, except in full. $31 \, July \, 2023$

TEST RESULTS

Test Method AMTS-04-06-01 & Client requirements:

– Label each sample with a unique item number.

 Position the sample into the jig so that the test item is supported through the bushing/cylinder and the load is applied perpendicular to the 4 holes on the other end of the sample.

– Apply a gradual load to the test item till failure occurs.

- Record the peak load achieved.

- Release the load and inspect the sample for damage, deformation and

failure modes.

Test TechnicianNikita EshchenkoJob LocationMechTest – Brisbane

Test Date 26 July 2023

Loading Device T00002 – 300 kN UTM

Table 1: Specimen details for SB23-9393-03-01.

Type of Component	Upgraded Munji vehicle suspension control arm	
Manufacturer ID	I-S4-UCA	
Item Material (if known)	Aluminium – Not further specified	
Other Details	four M8 x 60 mm, grade 8.8 bolts used to transfer the load from the UTM to the test item	

Table 2: Specimen details for SB23-9393-03-02.

Type of Component	Upgraded Munji vehicle suspension control arm	
Manufacturer ID	I-S4-UCA	
Item Material (if known)	Aluminium – Not further specified	
Other Details	four M8 x 60 mm, grade 8.8 bolts used to transfer the load from the UTM to the test item	

Table 3: Specimen details for SB23-9393-03-03.

Type of Component	OEM vehicle suspension control arm
-------------------	------------------------------------

RB23-9393-03 Vehicle Control Arm Load Testing Report, Page 2 of 11





Manufacturer ID	_
Item Material (if known)	Steel – Not further specified
Other Details	four M8 x 60 mm, grade 8.8 bolts used to transfer the load from the UTM to the test item

Table 4: Test results – Load test results for SB23-9393-03-01 through 03.

Item	Peak Load [kN]	Comments
01	47.46	Failure occurred at the bottom bushing cylinder, cracking of material.
02	43.86	Failure occurred at the bottom bushing cylinder, cracking of material.
03	30.96	Test item deformed and begun to compact on itself at ≈ 23 kN.

Notes: Information only.





FIGURES



Figure 1: View of test item 01.

RB23-9393-03 Vehicle Control Arm Load Testing Report, Page 4 of 11







Figure 2: View of test item 02.

RB23-9393-03 Vehicle Control Arm Load Testing Report, Page 5 of 11







Figure 3: View of test item 03.

RB23-9393-03 Vehicle Control Arm Load Testing Report, Page 6 of 11







Figure 4: View of test arrangement for item 01.



Figure 5: View of test arrangement for item 02.

RB23-9393-03 Vehicle Control Arm Load Testing Report, Page 7 of 11







Figure 6: View of test arrangement for item 03.

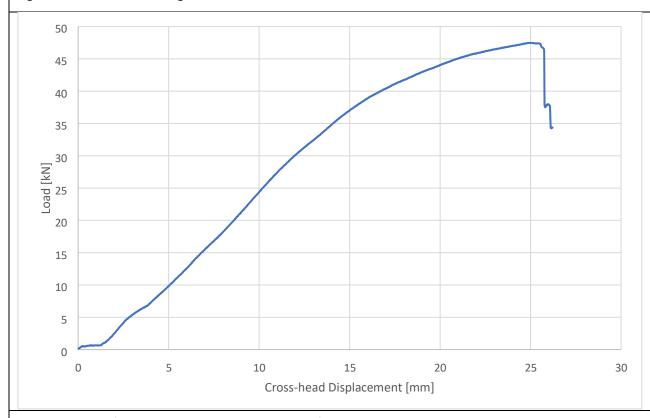


Figure 7: View of load vs cross-head displacement for sample 01.

RB23-9393-03 Vehicle Control Arm Load Testing Report, Page 8 of 11





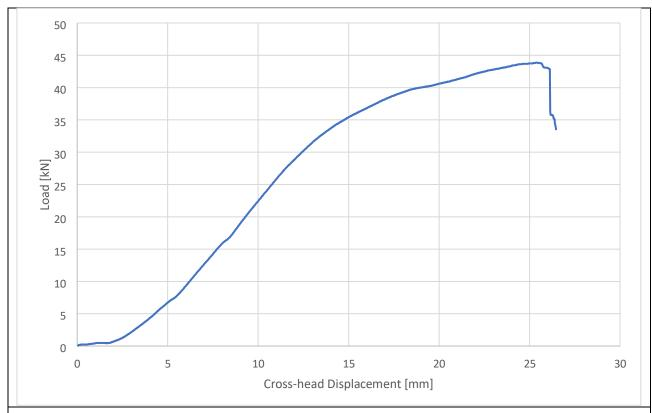


Figure 8: View of load vs cross-head displacement for sample 02.

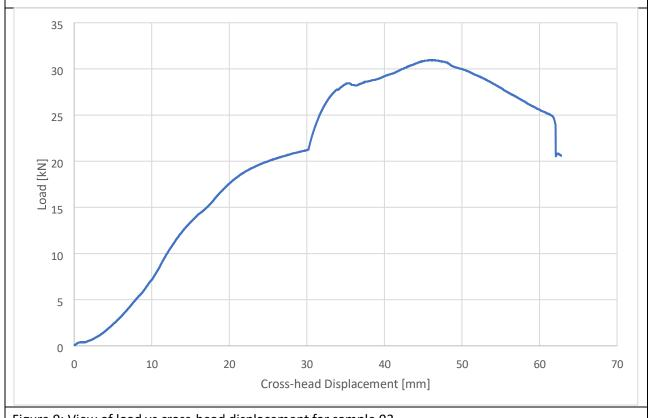


Figure 9: View of load vs cross-head displacement for sample 03.

RB23-9393-03 Vehicle Control Arm Load Testing Report, Page 9 of 11







Figure 10: View of failure mode for sample 01.



Figure 11: View of failure mode for sample 02.

RB23-9393-03 Vehicle Control Arm Load Testing Report, Page







Figure 12: View of failure mode for sample 03.

RB23-9393-03 Vehicle Control Arm Load Testing Report, Page